\*REAL ESTATE \*
PALM COURT DR
13 18 26 2400 00A 01700
UMATILLA, PALM COURT PB 5 PG 37 LOTS 17, 18 BLK A ORB
5757 PG 232

AK NUMBER 1130328

LAKE PALM 2020 LLC 3340 S LAKE BUTLER BLVD WINDERMERE FL 34786-7823

### 2021

NOTICE OF PROPOSED
PROPERTY TAXES
AND
PROPOSED OR ADOPTED
NON-AD VALOREM ASSESSMENTS

# DO NOT PAY THIS IS NOT A BILL

\*SEE REVERSE SIDE FOR NON-AD VALOREM ASSESSMENTS AND EXPLANATIONS OF THE COLUMNS BELOW.

For more information concerning this notice, please visit our website at www.lcpafl.org.

	TAXING AUTHORITY TAX INFORMATION							
TAXING AUTHORITY 00U1	PRIOR 2020 TAXABLE VALUE		INAL TAX RATE XES LAST YEAR 00U1	CURRENT 2021 TAXABLE VALUE	TH IF N	RATE AND TAXES IIS YEAR O BUDGET GE IS MADE	TI IF PROP	RATE AND TAXES HIS YEAR OSED BUDGET IGE IS MADE
	COLUMN 1	COLUMN 2 RATE	COLUMN 3 TAXES	COLUMN 4	COLUMN 5 RATE	COLUMN 6 TAXES	COLUMN 7 RATE	COLUMN 8 TAXES
Lake County BCC General Fund	4,662	5.0327	23.46	15,000	4.8351	72.53	5.0529	75.79
Lake County MSTU Ambulance	4,662	0.4629	2.16	15,000	0.4447	6.67	0.4629	6.94
Public Schools								
By State Law	5,400	3.7010	19.99	15,000	3.5371	53.06	3.5940	53.91
By Local Board	5,400	2.9980	16.19	15,000	2.8652	42.98	2.9980	44.97
City of Umatilla	4,662	7.1089	33.14	15,000	6.8976	103.46	7.1089	106.63
Water Management District St Johns Water Mgt Dist	4,662	0.2287	1.07	15,000	0.2189	3.28	0.2287	3.43
Voter Approved Debt Payments Lake County BCC	4,662	0.1100	0.51	15,000	0.0918	1.38	0.0918	1.38
Independent Special Districts								
Lake County Water Authority	4,662	0.3368	1.57	15,000	0.3229	4.84	0.3229	4.84
North Lake Hospital Dist	4,662	0.8950	4.17	15,000	0.8550	12.83	1.0000	15.00
TOTAL AD VALOR	EM PROPERT	Y TAXES	102.26			301.03		312.89

PROPERTY APPRAISER VALUE INFORMATION							
	MARKET VALUE	ASSESSED VALUE APPLIES TO SCHOOL MILLAGE	ASSESSED VALUE APPLIES TO NON-SCHOOL MILLAGE				
PRIOR YEAR 2020	5,400	5,400	4,662				
CURRENT YEAR 2021	15,000	15,000	15,000				

ASSESSMENT REDUCTIONS	APPLIES TO	PRIOR VALUE 2020	CURRENT VALUE 2021
SAVE OUR HOMES	ALL TAXES	0	0
NON-HOMESTEAD 10% CAP	NON-SCHOOL TAXES	738	0
AGRICULTURAL CLASSIFICATION	ALL TAXES	0	0
OTHER	ALL TAXES	0	0
EXEMPTIONS	APPLIES TO	PRIOR VALUE 2020	CURRENT VALUE 2021
FIRST HOMESTEAD	ALL TAXES	0	0
ADDITIONAL HOMESTEAD	NON-SCHOOL TAXES	0	0
LIMITED INCOME SENIOR	COUNTY TAXES	0	0
LIMITED INCOME SENIOR	CITY TAXES	0	0
OTHER	ALL TAXES	0	0

If you feel the market value of the property is inaccurate or does not reflect fair market value as of January 1, 2021 or if you are entitled to an exemption or classification that is not reflected, please contact the

# Lake County Property Appraiser's Office at: 320 W. Main St., Suite A Tavares, FL 32778-3831 (352) 253-2150

If the Property Appraiser's Office is unable to resolve the matter as to the market value, classification, or an exemption, you may file a petition for adjustment with the Value Adjustment Board. Petition forms are available from the County Property Appraiser at <a href="https://www.lcpafl.org">www.lcpafl.org</a> and must be filed on or before:

TAXING AUTHORITY HEARING INFORMATION						
TAXING AUTHORITY	PUBLIC HEARING DAT	PUBLIC HEARING DATE, LOCATION AND TIME				
Lake County BCC General Fund Lake County MSTU Ambulance Public Schools City of Umatilla St Johns Water Mgt Dist Lake County BCC Lake County Water Authority North Lake Hospital Dist	September 13, 2021 5:05 PM       Board Rm, 201         September 7, 2021 6:00 PM       City Hall, 1 September 14, 2021 5:05 PM         Hwy 100 West, September 14, 2021 5:05 PM       BCC Chambers,	315 W Main St Tav W Burleigh Blvd Tav Central Ave Uma 4049 Reid St Pal 315 W Main St Tav 315 W Main St Tav	rares, FL 32778 rares, FL 32778 rares, FL 32778 ratilla, FL 32784 ratka, FL 32177 rares, FL 32778 rares, FL 32778 rares, FL 32778			

YOUR FINAL TAX BILL MAY CONTAIN NON-AD VALOREM ASSESSMENTS WHICH MAY NOT BE REFLECTED ON THIS NOTICE SUCH AS ASSESSMENTS FOR ROADS, FIRE, GARBAGE, LIGHTING, DRAINAGE, WATER, SEWAGE, OR OTHER GOVERNMENTAL SERVICES AND FACILITIES WHICH MAY BE LEVIED BY YOUR COUNTY, CITY, SPECIAL DISTRICTS OR OTHER TAXING AUTHORITY.

NOTE: Non-ad valorem assessments are placed on this notice at the request of the respective local governing boards. Your tax collector will be including them on the November tax notice. For details on particular non-ad valorem assessments contact the levying local governing boards.

NOTE: Amounts shown on this form do not reflect early payment discounts you may have received or may be eligible to receive. (Discounts are a maximum of 4 percent of the amounts shown on this form).

NON-AD VALOREM ASSESSMENTS						
LEVYING AUTHORITY	PURPOSE OF ASSESSMENT HEARING DATE, TIME, LOCATION, CONTACT	UNITS	RATE	ASSESSMENT		
			_			
TOTAL ASSESSM	ENTS		_	0.00		

## **EXPLANATION OF 'TAXING AUTHORITY TAX INFORMATION' SECTION**

#### **COLUMN 1 - "PRIOR TAXABLE VALUE"**

This column shows the prior assessed value less all applicable exemptions used in the calculation of taxes for that specific taxing authority.

## COLUMNS 2 & 3 - "YOUR FINAL TAX RATE AND TAXES LAST YEAR"

These columns show the tax rate and taxes that applied last year to your property. These amounts were based on budgets adopted last year and your property's previous taxable value.

## COLUMN 4 - "CURRENT TAXABLE VALUE"

This column shows the current assessed value less all applicable exemptions used in the calculation of taxes for that specific taxing authority. Various taxable values in this column may indicate the impact of Limited Income Senior or the Additional Homestead Exemption. Current year taxable values are as of January 1, 2021.

### COLUMNS 5 & 6 - "YOUR TAX RATE AND TAXES IF NO BUDGET CHANGE IS MADE"

These columns show what your tax rate and taxes will be IF EACH TAXING AUTHORITY MAKES NO CHANGE TO ITS PROPERTY TAX LEVY. These amounts are based on last year's budgets and your current assessment.

## COLUMNS 7 & 8 - "YOUR TAX RATE AND TAXES IF PROPOSED BUDGET CHANGE IS MADE"

These columns show what your tax rate and taxes will be this year under the BUDGET ACTUALLY PROPOSED by each taxing authority. The proposal is NOT final and may be amended at the public hearings shown at the top of this notice. The difference between columns 6 and 8 is the tax change proposed by each local taxing authority and is NOT the result of higher assessments.

## EXPLANATION OF 'PROPERTY APPRAISER VALUE INFORMATION' SECTION

MARKET (JUST) VALUE: The most probable sale price for a property in a competitive, open market involving a willing buyer and a willing seller.

ASSESSED VALUE: The value of your property after any "assessment reductions" have been applied. This value may also reflect an agricultural classification. If "assessment reductions" are applied or an agricultural classification is granted, the assessed value may be different for School versus Non-School taxing authorities and for the purpose of calculating tax levies.

ASSESSMENT REDUCTION: Properties can receive an assessment reduction for a number of reasons including the Save Our Homes Benefit and the 10% non-homestead property assessment limitation. Agricultural Classification is not an assessment reduction. It is an assessment determined per Florida Statute 193.461.

EXEMPTIONS: Any exemption that impacts your property is listed in this section along with its corresponding exemption value. Specific dollar or percentage reductions in assessed value may be applicable to a property based upon certain qualifications of the property owner. In some cases, an exemption's value may vary depending on the taxing authority. The tax impact of an exemption value may also vary for the same taxing authority, depending on the levy (i.e. operating millage vs. debt service millage).

\*REAL ESTATE \*
220 NORTH DANVERS ST
11 19 26 0100 025 01400
EUSTIS PB 1 PG 79 THE NORTH 1/2 OF LOTS 14, 15, 16 BLK
25 ORB 5587 PG 2319



AK NUMBER 1187303 LAKE PALM 2020 LLC 3340 S LAKE BUTLER BLVD WINDERMERE FL 34786

### 2021

NOTICE OF PROPOSED
PROPERTY TAXES
AND
PROPOSED OR ADOPTED
NON-AD VALOREM ASSESSMENTS

# DO NOT PAY THIS IS NOT A BILL

\*SEE REVERSE SIDE FOR NON-AD VALOREM ASSESSMENTS AND EXPLANATIONS OF THE COLUMNS BELOW.

For more information concerning this notice, please visit our website at www.lcpafl.org.

	TAXING AUTHORITY TAX INFORMATION							
TAXING AUTHORITY 00E1	PRIOR 2020 TAXABLE VALUE		INAL TAX RATE XES LAST YEAR 00E1	CURRENT 2021 TAXABLE VALUE	TI IF N	RATE AND TAXES HIS YEAR O BUDGET IGE IS MADE	TI IF PROP	RATE AND TAXES HIS YEAR OSED BUDGET IGE IS MADE
	COLUMN 1	COLUMN 2 RATE	COLUMN 3 TAXES	COLUMN 4	COLUMN 5 RATE	COLUMN 6 TAXES	COLUMN 7 RATE	COLUMN 8 TAXES
Lake County BCC General Fund	2,402	5.0327	12.09	20,000	4.8351	96.70	5.0529	101.06
Lake County MSTU Ambulance	2,402	0.4629	1.11	20,000	0.4447	8.89	0.4629	9.26
Public Schools		0 =010	0.00		0.5054		0.5040	74.00
By State Law	2,402	3.7010	8.89	20,000	3.5371	70.74	3.5940	71.88
By Local Board	2,402	2.9980	7.20	20,000	2.8652	57.30	2.9980	59.96
City of Eustis	2,402	7.5810	18.21	20,000	7.1548	143.10	7.5810	151.62
Water Management District	0.400	0.0007	0.55	00.000	0.0400	4.00	0.0007	4.57
St Johns Water Mgt Dist	2,402	0.2287	0.55	20,000	0.2189	4.38	0.2287	4.57
Voter Approved Debt Payments								
Lake County BCC	2,402	0.1100	0.26	20,000	0.0918	1.84	0.0918	1.84
Independent Special Districts								
Lake County Water Authority	2,402	0.3368	0.81	20,000	0.3229	6.46	0.3229	6.46
North Lake Hospital Dist	2,402	0.8950	2.15	20,000	0.8550	17.10	1.0000	20.00
TOTAL AD VALOR	EM PROPERT	Y TAXES	51.27			406.51		426.65

PROPERTY APPRAISER VALUE INFORMATION						
	MARKET VALUE	ASSESSED VALUE APPLIES TO SCHOOL MILLAGE	ASSESSED VALUE APPLIES TO NON-SCHOOL MILLAGE			
PRIOR YEAR 2020	2,402	2,402	2,402			
CURRENT YEAR 2021	20,000	20,000	20,000			

ASSESSMENT REDUCTIONS	APPLIES TO	PRIOR VALUE 2020	CURRENT VALUE 2021
SAVE OUR HOMES	ALL TAXES	0	0
NON-HOMESTEAD 10% CAP	NON-SCHOOL TAXES	0	0
AGRICULTURAL CLASSIFICATION	ALL TAXES	0	0
OTHER	ALL TAXES	0	0
EXEMPTIONS	APPLIES TO	PRIOR VALUE 2020	CURRENT VALUE 2021
FIRST HOMESTEAD	ALL TAXES	0	0
ADDITIONAL HOMESTEAD	NON-SCHOOL TAXES	0	0
LIMITED INCOME SENIOR	COUNTY TAXES	0	0
LIMITED INCOME SENIOR	CITY TAXES	0	0
OTHER	ALL TAXES	0	0

If you feel the market value of the property is inaccurate or does not reflect fair market value as of January 1, 2021 or if you are entitled to an exemption or classification that is not reflected, please contact the

# Lake County Property Appraiser's Office at: 320 W. Main St., Suite A Tavares, FL 32778-3831 (352) 253-2150

If the Property Appraiser's Office is unable to resolve the matter as to the market value, classification, or an exemption, you may file a petition for adjustment with the Value Adjustment Board. Petition forms are available from the County Property Appraiser at <a href="https://www.lcpafl.org">www.lcpafl.org</a> and must be filed on or before:

TAXING AUTHORITY HEARING INFORMATION					
TAXING AUTHORITY	PUBLIC HEARING DATE, LOCATION AND TIME				
Lake County BCC General Fund Lake County MSTU Ambulance Public Schools City of Eustis St Johns Water Mgt Dist Lake County BCC Lake County Water Authority North Lake Hospital Dist	September 14, 2021 5:05 PM       BCC Chambers, 315 W Main St       Tavares, FL 32778         September 14, 2021 5:05 PM       BCC Chambers, 315 W Main St       Tavares, FL 32778         September 13, 2021 5:05 PM       Board Rm, 201 W Burleigh Blvd       Tavares, FL 32778         September 9, 2021 6:00 PM       City Hall, 10 N Grove St       Eustis, FL 32726         September 14, 2021 5:05 PM       Hwy 100 West, 4049 Reid St       Palatka, FL 32177         September 14, 2021 5:05 PM       BCC Chambers, 315 W Main St       Tavares, FL 32778         September 8, 2021 5:05 PM       BCC Chambers, 315 W Main St       Tavares, FL 32778         September 9, 2021 5:30 PM       BCC Chambers, 315 W Main St       Tavares, FL 32778				

YOUR FINAL TAX BILL MAY CONTAIN NON-AD VALOREM ASSESSMENTS WHICH MAY NOT BE REFLECTED ON THIS NOTICE SUCH AS ASSESSMENTS FOR ROADS, FIRE, GARBAGE, LIGHTING, DRAINAGE, WATER, SEWAGE, OR OTHER GOVERNMENTAL SERVICES AND FACILITIES WHICH MAY BE LEVIED BY YOUR COUNTY, CITY, SPECIAL DISTRICTS OR OTHER TAXING AUTHORITY.

NOTE: Non-ad valorem assessments are placed on this notice at the request of the respective local governing boards. Your tax collector will be including them on the November tax notice. For details on particular non-ad valorem assessments contact the levying local governing boards.

NOTE: Amounts shown on this form do not reflect early payment discounts you may have received or may be eligible to receive. (Discounts are a maximum of 4 percent of the amounts shown on this form).

NON-AD VALOREM ASSESSMENTS						
LEVYING AUTHORITY	PURPOSE OF ASSESSMENT HEARING DATE, TIME, LOCATION, CONTACT	UNITS	RATE	ASSESSMENT		
			_			
TOTAL ASSESSM	ENTS		_	0.00		

## **EXPLANATION OF 'TAXING AUTHORITY TAX INFORMATION' SECTION**

#### **COLUMN 1 - "PRIOR TAXABLE VALUE"**

This column shows the prior assessed value less all applicable exemptions used in the calculation of taxes for that specific taxing authority.

## COLUMNS 2 & 3 - "YOUR FINAL TAX RATE AND TAXES LAST YEAR"

These columns show the tax rate and taxes that applied last year to your property. These amounts were based on budgets adopted last year and your property's previous taxable value.

## COLUMN 4 - "CURRENT TAXABLE VALUE"

This column shows the current assessed value less all applicable exemptions used in the calculation of taxes for that specific taxing authority. Various taxable values in this column may indicate the impact of Limited Income Senior or the Additional Homestead Exemption. Current year taxable values are as of January 1, 2021.

### COLUMNS 5 & 6 - "YOUR TAX RATE AND TAXES IF NO BUDGET CHANGE IS MADE"

These columns show what your tax rate and taxes will be IF EACH TAXING AUTHORITY MAKES NO CHANGE TO ITS PROPERTY TAX LEVY. These amounts are based on last year's budgets and your current assessment.

## COLUMNS 7 & 8 - "YOUR TAX RATE AND TAXES IF PROPOSED BUDGET CHANGE IS MADE"

These columns show what your tax rate and taxes will be this year under the BUDGET ACTUALLY PROPOSED by each taxing authority. The proposal is NOT final and may be amended at the public hearings shown at the top of this notice. The difference between columns 6 and 8 is the tax change proposed by each local taxing authority and is NOT the result of higher assessments.

## EXPLANATION OF 'PROPERTY APPRAISER VALUE INFORMATION' SECTION

MARKET (JUST) VALUE: The most probable sale price for a property in a competitive, open market involving a willing buyer and a willing seller.

ASSESSED VALUE: The value of your property after any "assessment reductions" have been applied. This value may also reflect an agricultural classification. If "assessment reductions" are applied or an agricultural classification is granted, the assessed value may be different for School versus Non-School taxing authorities and for the purpose of calculating tax levies.

ASSESSMENT REDUCTION: Properties can receive an assessment reduction for a number of reasons including the Save Our Homes Benefit and the 10% non-homestead property assessment limitation. Agricultural Classification is not an assessment reduction. It is an assessment determined per Florida Statute 193.461.

EXEMPTIONS: Any exemption that impacts your property is listed in this section along with its corresponding exemption value. Specific dollar or percentage reductions in assessed value may be applicable to a property based upon certain qualifications of the property owner. In some cases, an exemption's value may vary depending on the taxing authority. The tax impact of an exemption value may also vary for the same taxing authority, depending on the levy (i.e. operating millage vs. debt service millage).

\*REAL ESTATE \*
EAST COLLINS ST
12 18 26 0004 000 03901
W 80 FT OF E 467 FT OF N 117 FT OF SE 1/4 OF SE 1/4 ORB
5596 PG 565

AK NUMBER 1406641 LAKE PALM 2020 LLC 3340 S LAKE BUTLER BLVD WINDERMERE FL 34786

### 2021

NOTICE OF PROPOSED
PROPERTY TAXES
AND
PROPOSED OR ADOPTED
NON-AD VALOREM ASSESSMENTS

# DO NOT PAY THIS IS NOT A BILL

\*SEE REVERSE SIDE FOR NON-AD VALOREM ASSESSMENTS AND EXPLANATIONS OF THE COLUMNS BELOW.

For more information concerning this notice, please visit our website at www.lcpafl.org.

	TAXING AUTHORITY TAX INFORMATION							
TAXING AUTHORITY 00U1	PRIOR 2020 TAXABLE VALUE		INAL TAX RATE XES LAST YEAR 00U1	CURRENT 2021 TAXABLE VALUE	TH IF N	RATE AND TAXES IIS YEAR O BUDGET GE IS MADE	TI IF PROP	RATE AND TAXES HIS YEAR OSED BUDGET IGE IS MADE
	COLUMN 1	COLUMN 2 RATE	COLUMN 3 TAXES	COLUMN 4	COLUMN 5 RATE	COLUMN 6 TAXES	COLUMN 7 RATE	COLUMN 8 TAXES
Lake County BCC General Fund	9,479	5.0327	47.70	16,285	4.8351	78.74	5.0529	82.29
Lake County MSTU Ambulance	9,479	0.4629	4.39	16,285	0.4447	7.24	0.4629	7.54
Public Schools								
By State Law	9,479	3.7010	35.08	16,285	3.5371	57.60	3.5940	58.53
By Local Board	9,479	2.9980	28.42	16,285	2.8652	46.66	2.9980	48.82
City of Umatilla	9,479	7.1089	67.39	16,285	6.8976	112.33	7.1089	115.77
Water Management District St Johns Water Mgt Dist	9,479	0.2287	2.17	16,285	0.2189	3.56	0.2287	3.72
Voter Approved Debt Payments Lake County BCC	9,479	0.1100	1.04	16,285	0.0918	1.49	0.0918	1.49
Independent Special Districts								
Lake County Water Authority North Lake Hospital Dist	9,479 9,479	0.3368 0.8950	3.19 8.48	16,285 16,285	0.3229 0.8550	5.26 13.92	0.3229 1.0000	5.26 16.29
TOTAL AD VALOR	EM PROPERT	Y TAXES	197.86			326.80		339.71

PROPERTY APPRAISER VALUE INFORMATION						
	MARKET VALUE	ASSESSED VALUE APPLIES TO SCHOOL MILLAGE	ASSESSED VALUE APPLIES TO NON-SCHOOL MILLAGE			
PRIOR YEAR 2020	9,479	9,479	9,479			
CURRENT YEAR 2021	16,285	16,285	16,285			

ASSESSMENT REDUCTIONS	APPLIES TO	PRIOR VALUE 2020	CURRENT VALUE 2021
SAVE OUR HOMES	ALL TAXES	0	0
NON-HOMESTEAD 10% CAP	NON-SCHOOL TAXES	0	0
AGRICULTURAL CLASSIFICATION	ALL TAXES	0	0
OTHER	ALL TAXES	0	0
EXEMPTIONS	APPLIES TO	PRIOR VALUE 2020	CURRENT VALUE 2021
FIRST HOMESTEAD	ALL TAXES	0	0
ADDITIONAL HOMESTEAD	NON-SCHOOL TAXES	0	0
LIMITED INCOME SENIOR	COUNTY TAXES	0	0
LIMITED INCOME SENIOR	CITY TAXES	0	0
OTHER	ALL TAXES	0	0

If you feel the market value of the property is inaccurate or does not reflect fair market value as of January 1, 2021 or if you are entitled to an exemption or classification that is not reflected, please contact the

# Lake County Property Appraiser's Office at: 320 W. Main St., Suite A Tavares, FL 32778-3831 (352) 253-2150

If the Property Appraiser's Office is unable to resolve the matter as to the market value, classification, or an exemption, you may file a petition for adjustment with the Value Adjustment Board. Petition forms are available from the County Property Appraiser at <a href="https://www.lcpafl.org">www.lcpafl.org</a> and must be filed on or before:

	TAXING AUTHORITY HEARING INFORMATION				
TAXING AUTHORITY	PUBLIC HEARING DAT	PUBLIC HEARING DATE, LOCATION AND TIME			
Lake County BCC General Fund Lake County MSTU Ambulance Public Schools City of Umatilla St Johns Water Mgt Dist Lake County BCC Lake County Water Authority North Lake Hospital Dist	September 13, 2021 5:05 PM       Board Rm, 201         September 7, 2021 6:00 PM       City Hall, 1 September 14, 2021 5:05 PM         Hwy 100 West, September 14, 2021 5:05 PM       BCC Chambers,	315 W Main St Tav W Burleigh Blvd Tav Central Ave Uma 4049 Reid St Pal 315 W Main St Tav 315 W Main St Tav	rares, FL 32778 rares, FL 32778 rares, FL 32778 ratilla, FL 32784 ratka, FL 32177 rares, FL 32778 rares, FL 32778 rares, FL 32778		

YOUR FINAL TAX BILL MAY CONTAIN NON-AD VALOREM ASSESSMENTS WHICH MAY NOT BE REFLECTED ON THIS NOTICE SUCH AS ASSESSMENTS FOR ROADS, FIRE, GARBAGE, LIGHTING, DRAINAGE, WATER, SEWAGE, OR OTHER GOVERNMENTAL SERVICES AND FACILITIES WHICH MAY BE LEVIED BY YOUR COUNTY, CITY, SPECIAL DISTRICTS OR OTHER TAXING AUTHORITY.

NOTE: Non-ad valorem assessments are placed on this notice at the request of the respective local governing boards. Your tax collector will be including them on the November tax notice. For details on particular non-ad valorem assessments contact the levying local governing boards.

NOTE: Amounts shown on this form do not reflect early payment discounts you may have received or may be eligible to receive. (Discounts are a maximum of 4 percent of the amounts shown on this form).

	NON-AD VALOREM ASSESSMENTS			
LEVYING AUTHORITY	PURPOSE OF ASSESSMENT HEARING DATE, TIME, LOCATION, CONTACT	UNITS	RATE	ASSESSMENT
			_	
TOTAL ASSESSM	ENTS		_	0.00

## **EXPLANATION OF 'TAXING AUTHORITY TAX INFORMATION' SECTION**

#### **COLUMN 1 - "PRIOR TAXABLE VALUE"**

This column shows the prior assessed value less all applicable exemptions used in the calculation of taxes for that specific taxing authority.

## COLUMNS 2 & 3 - "YOUR FINAL TAX RATE AND TAXES LAST YEAR"

These columns show the tax rate and taxes that applied last year to your property. These amounts were based on budgets adopted last year and your property's previous taxable value.

## COLUMN 4 - "CURRENT TAXABLE VALUE"

This column shows the current assessed value less all applicable exemptions used in the calculation of taxes for that specific taxing authority. Various taxable values in this column may indicate the impact of Limited Income Senior or the Additional Homestead Exemption. Current year taxable values are as of January 1, 2021.

### COLUMNS 5 & 6 - "YOUR TAX RATE AND TAXES IF NO BUDGET CHANGE IS MADE"

These columns show what your tax rate and taxes will be IF EACH TAXING AUTHORITY MAKES NO CHANGE TO ITS PROPERTY TAX LEVY. These amounts are based on last year's budgets and your current assessment.

## COLUMNS 7 & 8 - "YOUR TAX RATE AND TAXES IF PROPOSED BUDGET CHANGE IS MADE"

These columns show what your tax rate and taxes will be this year under the BUDGET ACTUALLY PROPOSED by each taxing authority. The proposal is NOT final and may be amended at the public hearings shown at the top of this notice. The difference between columns 6 and 8 is the tax change proposed by each local taxing authority and is NOT the result of higher assessments.

## EXPLANATION OF 'PROPERTY APPRAISER VALUE INFORMATION' SECTION

MARKET (JUST) VALUE: The most probable sale price for a property in a competitive, open market involving a willing buyer and a willing seller.

ASSESSED VALUE: The value of your property after any "assessment reductions" have been applied. This value may also reflect an agricultural classification. If "assessment reductions" are applied or an agricultural classification is granted, the assessed value may be different for School versus Non-School taxing authorities and for the purpose of calculating tax levies.

ASSESSMENT REDUCTION: Properties can receive an assessment reduction for a number of reasons including the Save Our Homes Benefit and the 10% non-homestead property assessment limitation. Agricultural Classification is not an assessment reduction. It is an assessment determined per Florida Statute 193.461.

EXEMPTIONS: Any exemption that impacts your property is listed in this section along with its corresponding exemption value. Specific dollar or percentage reductions in assessed value may be applicable to a property based upon certain qualifications of the property owner. In some cases, an exemption's value may vary depending on the taxing authority. The tax impact of an exemption value may also vary for the same taxing authority, depending on the levy (i.e. operating millage vs. debt service millage).

\*REAL ESTATE \*
EAST MCDONALD AVE
11 19 26 0100 025 01300
EUSTIS PB 1 PG 79 LOT 13, AND SOUTH 1/2 OF LOTS 14, 15, 16 BLK 25 ORB 5587 PG 2

AK NUMBER 2673150 LAKE PALM 2020 LLC 3340 S LAKE BUTLER BLVD WINDERMERE FL 34786

### 2021

NOTICE OF PROPOSED
PROPERTY TAXES
AND
PROPOSED OR ADOPTED
NON-AD VALOREM ASSESSMENTS

# DO NOT PAY THIS IS NOT A BILL

\*SEE REVERSE SIDE FOR NON-AD VALOREM ASSESSMENTS AND EXPLANATIONS OF THE COLUMNS BELOW.

For more information concerning this notice, please visit our website at www.lcpafl.org.

	TAXING AUTHORITY TAX INFORMATION							
TAXING AUTHORITY 00E1	PRIOR 2020 TAXABLE VALUE		INAL TAX RATE XES LAST YEAR 00E1	CURRENT 2021 TAXABLE VALUE	TH IF N	RATE AND TAXES IIS YEAR O BUDGET GE IS MADE	TI IF PROP	RATE AND TAXES HIS YEAR OSED BUDGET GE IS MADE
	COLUMN 1	COLUMN 2 RATE	COLUMN 3 TAXES	COLUMN 4	COLUMN 5 RATE	COLUMN 6 TAXES	COLUMN 7 RATE	COLUMN 8 TAXES
Lake County BCC General Fund	3,432	5.0327	17.27	20,000	4.8351	96.70	5.0529	101.06
Lake County MSTU Ambulance	3,432	0.4629	1.59	20,000	0.4447	8.89	0.4629	9.26
Public Schools								
By State Law	3,432	3.7010	12.70	20,000	3.5371	70.74	3.5940	71.88
By Local Board	3,432	2.9980	10.29	20,000	2.8652	57.30	2.9980	59.96
City of Eustis	3,432	7.5810	26.02	20,000	7.1548	143.10	7.5810	151.62
Water Management District St Johns Water Mgt Dist	3,432	0.2287	0.78	20,000	0.2189	4.38	0.2287	4.57
Voter Approved Debt Payments							0.0040	
Lake County BCC	3,432	0.1100	0.38	20,000	0.0918	1.84	0.0918	1.84
Independent Special Districts	2.400	0.0000	4.40	20,000	0.0000	0.40	0.0000	0.40
Lake County Water Authority  North Lake Hospital Dist	3,432 3,432	0.3368 0.8950	1.16 3.07	20,000 20,000	0.3229 0.8550	6.46 17.10	0.3229 1.0000	6.46 20.00
·			0.07	20,000	0.3000	17.10	1.5000	20.00
TOTAL AD VALOR	EM PROPERT	Y TAXES	73.26			406.51		426.65

PROPERTY APPRAISER VALUE INFORMATION						
	MARKET VALUE  ASSESSED VALUE APPLIES TO SCHOOL MILLAGE  ASSESSED VALUE APPLIES TO NON-SCHOOL MILLAGE					
PRIOR YEAR 2020	3,432	3,432	3,432			
CURRENT YEAR 2021	20,000	20,000	20,000			

ASSESSMENT REDUCTIONS	APPLIES TO	PRIOR VALUE 2020	CURRENT VALUE 2021
SAVE OUR HOMES	ALL TAXES	0	0
NON-HOMESTEAD 10% CAP	NON-SCHOOL TAXES	0	0
AGRICULTURAL CLASSIFICATION	ALL TAXES	0	0
OTHER	ALL TAXES	0	0
EXEMPTIONS	APPLIES TO	PRIOR VALUE 2020	CURRENT VALUE 2021
FIRST HOMESTEAD	ALL TAXES	0	0
ADDITIONAL HOMESTEAD	NON-SCHOOL TAXES	0	0
LIMITED INCOME SENIOR	COUNTY TAXES	0	0
LIMITED INCOME SENIOR	CITY TAXES	0	0
OTHER	ALL TAXES	0	0

If you feel the market value of the property is inaccurate or does not reflect fair market value as of January 1, 2021 or if you are entitled to an exemption or classification that is not reflected, please contact the

# Lake County Property Appraiser's Office at: 320 W. Main St., Suite A Tavares, FL 32778-3831 (352) 253-2150

If the Property Appraiser's Office is unable to resolve the matter as to the market value, classification, or an exemption, you may file a petition for adjustment with the Value Adjustment Board. Petition forms are available from the County Property Appraiser at <a href="https://www.lcpafl.org">www.lcpafl.org</a> and must be filed on or before:

	TAXING AUTHORITY HEARING INFORMATION				
TAXING AUTHORITY	PUBLIC HEARING DATE, LOCATION AND TIME				
Lake County BCC General Fund Lake County MSTU Ambulance Public Schools City of Eustis St Johns Water Mgt Dist Lake County BCC Lake County Water Authority North Lake Hospital Dist	September 14, 2021 5:05 PM       BCC Chambers, 315 W Main St       Tavares, FL 32778         September 14, 2021 5:05 PM       BCC Chambers, 315 W Main St       Tavares, FL 32778         September 13, 2021 5:05 PM       Board Rm, 201 W Burleigh Blvd       Tavares, FL 32778         September 9, 2021 6:00 PM       City Hall, 10 N Grove St       Eustis, FL 32726         September 14, 2021 5:05 PM       Hwy 100 West, 4049 Reid St       Palatka, FL 32177         September 14, 2021 5:05 PM       BCC Chambers, 315 W Main St       Tavares, FL 32778         September 8, 2021 5:05 PM       BCC Chambers, 315 W Main St       Tavares, FL 32778         September 9, 2021 5:30 PM       BCC Chambers, 315 W Main St       Tavares, FL 32778				

YOUR FINAL TAX BILL MAY CONTAIN NON-AD VALOREM ASSESSMENTS WHICH MAY NOT BE REFLECTED ON THIS NOTICE SUCH AS ASSESSMENTS FOR ROADS, FIRE, GARBAGE, LIGHTING, DRAINAGE, WATER, SEWAGE, OR OTHER GOVERNMENTAL SERVICES AND FACILITIES WHICH MAY BE LEVIED BY YOUR COUNTY, CITY, SPECIAL DISTRICTS OR OTHER TAXING AUTHORITY.

NOTE: Non-ad valorem assessments are placed on this notice at the request of the respective local governing boards. Your tax collector will be including them on the November tax notice. For details on particular non-ad valorem assessments contact the levying local governing boards.

NOTE: Amounts shown on this form do not reflect early payment discounts you may have received or may be eligible to receive. (Discounts are a maximum of 4 percent of the amounts shown on this form).

	NON-AD VALOREM ASSESSMENTS			
LEVYING AUTHORITY	PURPOSE OF ASSESSMENT HEARING DATE, TIME, LOCATION, CONTACT	UNITS	RATE	ASSESSMENT
			_	
TOTAL ASSESSM	ENTS		_	0.00

## **EXPLANATION OF 'TAXING AUTHORITY TAX INFORMATION' SECTION**

#### **COLUMN 1 - "PRIOR TAXABLE VALUE"**

This column shows the prior assessed value less all applicable exemptions used in the calculation of taxes for that specific taxing authority.

## COLUMNS 2 & 3 - "YOUR FINAL TAX RATE AND TAXES LAST YEAR"

These columns show the tax rate and taxes that applied last year to your property. These amounts were based on budgets adopted last year and your property's previous taxable value.

## COLUMN 4 - "CURRENT TAXABLE VALUE"

This column shows the current assessed value less all applicable exemptions used in the calculation of taxes for that specific taxing authority. Various taxable values in this column may indicate the impact of Limited Income Senior or the Additional Homestead Exemption. Current year taxable values are as of January 1, 2021.

### COLUMNS 5 & 6 - "YOUR TAX RATE AND TAXES IF NO BUDGET CHANGE IS MADE"

These columns show what your tax rate and taxes will be IF EACH TAXING AUTHORITY MAKES NO CHANGE TO ITS PROPERTY TAX LEVY. These amounts are based on last year's budgets and your current assessment.

## COLUMNS 7 & 8 - "YOUR TAX RATE AND TAXES IF PROPOSED BUDGET CHANGE IS MADE"

These columns show what your tax rate and taxes will be this year under the BUDGET ACTUALLY PROPOSED by each taxing authority. The proposal is NOT final and may be amended at the public hearings shown at the top of this notice. The difference between columns 6 and 8 is the tax change proposed by each local taxing authority and is NOT the result of higher assessments.

## EXPLANATION OF 'PROPERTY APPRAISER VALUE INFORMATION' SECTION

MARKET (JUST) VALUE: The most probable sale price for a property in a competitive, open market involving a willing buyer and a willing seller.

ASSESSED VALUE: The value of your property after any "assessment reductions" have been applied. This value may also reflect an agricultural classification. If "assessment reductions" are applied or an agricultural classification is granted, the assessed value may be different for School versus Non-School taxing authorities and for the purpose of calculating tax levies.

ASSESSMENT REDUCTION: Properties can receive an assessment reduction for a number of reasons including the Save Our Homes Benefit and the 10% non-homestead property assessment limitation. Agricultural Classification is not an assessment reduction. It is an assessment determined per Florida Statute 193.461.

EXEMPTIONS: Any exemption that impacts your property is listed in this section along with its corresponding exemption value. Specific dollar or percentage reductions in assessed value may be applicable to a property based upon certain qualifications of the property owner. In some cases, an exemption's value may vary depending on the taxing authority. The tax impact of an exemption value may also vary for the same taxing authority, depending on the levy (i.e. operating millage vs. debt service millage).

\*REAL ESTATE \*
PALM COURT DR
13 18 26 2400 00A 00800
UMATILLA, PALM COURT PB 5 PG 37 LOTS 8 T O 10 INCL
BLK A ORB 5757 PG 232



AK NUMBER 2993146 LAKE PALM 2020 LLC 3340 S LAKE BUTLER BLVD WINDERMERE FL 34786

### 2021

NOTICE OF PROPOSED
PROPERTY TAXES
AND
PROPOSED OR ADOPTED
NON-AD VALOREM ASSESSMENTS

# DO NOT PAY THIS IS NOT A BILL

\*SEE REVERSE SIDE FOR NON-AD VALOREM ASSESSMENTS AND EXPLANATIONS OF THE COLUMNS BELOW.

For more information concerning this notice, please visit our website at www.lcpafl.org.

	TAXING AUTHORITY TAX INFORMATION							
TAXING AUTHORITY 00U1	PRIOR 2020 TAXABLE VALUE		INAL TAX RATE XES LAST YEAR 00U1	CURRENT 2021 TAXABLE VALUE	TI IF N	RATE AND TAXES IIS YEAR O BUDGET GE IS MADE	TI IF PROP	RATE AND TAXES HIS YEAR OSED BUDGET IGE IS MADE
	COLUMN 1	COLUMN 2 RATE	COLUMN 3 TAXES	COLUMN 4	COLUMN 5 RATE	COLUMN 6 TAXES	COLUMN 7 RATE	COLUMN 8 TAXES
Lake County BCC General Fund	5,991	5.0327	30.15	18,000	4.8351	87.03	5.0529	90.95
Lake County MSTU Ambulance	5,991	0.4629	2.77	18,000	0.4447	8.00	0.4629	8.33
Public Schools								
By State Law	8,100	3.7010	29.98	18,000	3.5371	63.67	3.5940	64.69
By Local Board	8,100	2.9980	24.28	18,000	2.8652	51.57	2.9980	53.96
City of Umatilla	5,991	7.1089	42.59	18,000	6.8976	124.16	7.1089	127.96
Water Management District St Johns Water Mgt Dist	5,991	0.2287	1.37	18,000	0.2189	3.94	0.2287	4.12
Voter Approved Debt Payments Lake County BCC	5,991	0.1100	0.66	18,000	0.0918	1.65	0.0918	1.65
Independent Special Districts								
Lake County Water Authority	5,991	0.3368	2.02	18,000	0.3229	5.81	0.3229	5.81
North Lake Hospital Dist	5,991	0.8950	5.36	18,000	0.8550	15.39	1.0000	18.00
TOTAL AD VALOR	EM PROPERT	YTAXES	139.18			361.22		375.47

PROPERTY APPRAISER VALUE INFORMATION						
	MARKET VALUE  ASSESSED VALUE APPLIES TO SCHOOL MILLAGE  ASSESSED VALUE APPLIES TO NON-SCHOOL MILLAGE					
PRIOR YEAR 2020	8,100	8,100	5,991			
CURRENT YEAR 2021	18,000	18,000	18,000			

ASSESSMENT REDUCTIONS	APPLIES TO	PRIOR VALUE 2020	CURRENT VALUE 2021
SAVE OUR HOMES	ALL TAXES	0	0
NON-HOMESTEAD 10% CAP	NON-SCHOOL TAXES	2,109	0
AGRICULTURAL CLASSIFICATION	ALL TAXES	0	0
OTHER	ALL TAXES	0	0
EXEMPTIONS	APPLIES TO	PRIOR VALUE 2020	CURRENT VALUE 2021
FIRST HOMESTEAD	ALL TAXES	0	0
ADDITIONAL HOMESTEAD	NON-SCHOOL TAXES	0	0
LIMITED INCOME SENIOR	COUNTY TAXES	0	0
LIMITED INCOME SENIOR	CITY TAXES	0	0
OTHER	ALL TAXES	0	0

If you feel the market value of the property is inaccurate or does not reflect fair market value as of January 1, 2021 or if you are entitled to an exemption or classification that is not reflected, please contact the

# Lake County Property Appraiser's Office at: 320 W. Main St., Suite A Tavares, FL 32778-3831 (352) 253-2150

If the Property Appraiser's Office is unable to resolve the matter as to the market value, classification, or an exemption, you may file a petition for adjustment with the Value Adjustment Board. Petition forms are available from the County Property Appraiser at <a href="https://www.lcpafl.org">www.lcpafl.org</a> and must be filed on or before:

	TAXING AUTHORITY HEARING INFORMATION				
TAXING AUTHORITY	PUBLIC HEARING DAT	PUBLIC HEARING DATE, LOCATION AND TIME			
Lake County BCC General Fund Lake County MSTU Ambulance Public Schools City of Umatilla St Johns Water Mgt Dist Lake County BCC Lake County Water Authority North Lake Hospital Dist	September 13, 2021 5:05 PM       Board Rm, 201         September 7, 2021 6:00 PM       City Hall, 1 September 14, 2021 5:05 PM         Hwy 100 West, September 14, 2021 5:05 PM       BCC Chambers,	315 W Main St Tav W Burleigh Blvd Tav Central Ave Uma 4049 Reid St Pal 315 W Main St Tav 315 W Main St Tav	rares, FL 32778 rares, FL 32778 rares, FL 32778 ratilla, FL 32784 ratka, FL 32177 rares, FL 32778 rares, FL 32778 rares, FL 32778		

YOUR FINAL TAX BILL MAY CONTAIN NON-AD VALOREM ASSESSMENTS WHICH MAY NOT BE REFLECTED ON THIS NOTICE SUCH AS ASSESSMENTS FOR ROADS, FIRE, GARBAGE, LIGHTING, DRAINAGE, WATER, SEWAGE, OR OTHER GOVERNMENTAL SERVICES AND FACILITIES WHICH MAY BE LEVIED BY YOUR COUNTY, CITY, SPECIAL DISTRICTS OR OTHER TAXING AUTHORITY.

NOTE: Non-ad valorem assessments are placed on this notice at the request of the respective local governing boards. Your tax collector will be including them on the November tax notice. For details on particular non-ad valorem assessments contact the levying local governing boards.

NOTE: Amounts shown on this form do not reflect early payment discounts you may have received or may be eligible to receive. (Discounts are a maximum of 4 percent of the amounts shown on this form).

	NON-AD VALOREM ASSESSMENTS			
LEVYING AUTHORITY	PURPOSE OF ASSESSMENT HEARING DATE, TIME, LOCATION, CONTACT	UNITS	RATE	ASSESSMENT
			_	
TOTAL ASSESSM	ENTS		_	0.00

## **EXPLANATION OF 'TAXING AUTHORITY TAX INFORMATION' SECTION**

#### **COLUMN 1 - "PRIOR TAXABLE VALUE"**

This column shows the prior assessed value less all applicable exemptions used in the calculation of taxes for that specific taxing authority.

## COLUMNS 2 & 3 - "YOUR FINAL TAX RATE AND TAXES LAST YEAR"

These columns show the tax rate and taxes that applied last year to your property. These amounts were based on budgets adopted last year and your property's previous taxable value.

## COLUMN 4 - "CURRENT TAXABLE VALUE"

This column shows the current assessed value less all applicable exemptions used in the calculation of taxes for that specific taxing authority. Various taxable values in this column may indicate the impact of Limited Income Senior or the Additional Homestead Exemption. Current year taxable values are as of January 1, 2021.

### COLUMNS 5 & 6 - "YOUR TAX RATE AND TAXES IF NO BUDGET CHANGE IS MADE"

These columns show what your tax rate and taxes will be IF EACH TAXING AUTHORITY MAKES NO CHANGE TO ITS PROPERTY TAX LEVY. These amounts are based on last year's budgets and your current assessment.

## COLUMNS 7 & 8 - "YOUR TAX RATE AND TAXES IF PROPOSED BUDGET CHANGE IS MADE"

These columns show what your tax rate and taxes will be this year under the BUDGET ACTUALLY PROPOSED by each taxing authority. The proposal is NOT final and may be amended at the public hearings shown at the top of this notice. The difference between columns 6 and 8 is the tax change proposed by each local taxing authority and is NOT the result of higher assessments.

## EXPLANATION OF 'PROPERTY APPRAISER VALUE INFORMATION' SECTION

MARKET (JUST) VALUE: The most probable sale price for a property in a competitive, open market involving a willing buyer and a willing seller.

ASSESSED VALUE: The value of your property after any "assessment reductions" have been applied. This value may also reflect an agricultural classification. If "assessment reductions" are applied or an agricultural classification is granted, the assessed value may be different for School versus Non-School taxing authorities and for the purpose of calculating tax levies.

ASSESSMENT REDUCTION: Properties can receive an assessment reduction for a number of reasons including the Save Our Homes Benefit and the 10% non-homestead property assessment limitation. Agricultural Classification is not an assessment reduction. It is an assessment determined per Florida Statute 193.461.

EXEMPTIONS: Any exemption that impacts your property is listed in this section along with its corresponding exemption value. Specific dollar or percentage reductions in assessed value may be applicable to a property based upon certain qualifications of the property owner. In some cases, an exemption's value may vary depending on the taxing authority. The tax impact of an exemption value may also vary for the same taxing authority, depending on the levy (i.e. operating millage vs. debt service millage).

\*REAL ESTATE \*
PALM COURT DR
13 18 26 2400 00A 02100
UMATILLA, PALM COURT PB 5 PG 37 LOTS 21, 22 BLK A ORB
5757 PG 232

AK NUMBER 3921576 LAKE PALM 2020 LLC 3340 S LAKE BUTLER BLVD WINDERMERE FL 34786

### 2021

NOTICE OF PROPOSED
PROPERTY TAXES
AND
PROPOSED OR ADOPTED
NON-AD VALOREM ASSESSMENTS

# DO NOT PAY THIS IS NOT A BILL

\*SEE REVERSE SIDE FOR NON-AD VALOREM ASSESSMENTS AND EXPLANATIONS OF THE COLUMNS BELOW.

For more information concerning this notice, please visit our website at www.lcpafl.org.

	TAXING AUTHORITY TAX INFORMATION								
TAXING AUTHORITY 00U1	PRIOR 2020 TAXABLE VALUE		INAL TAX RATE XES LAST YEAR 00U1	CURRENT 2021 TAXABLE VALUE	YOUR TAX RATE AND TAXES THIS YEAR IF NO BUDGET CHANGE IS MADE		THIS YEAR  ABLE VALUE IF NO BUDGET IF PROPOSED BUDGET		HIS YEAR OSED BUDGET
	COLUMN 1	COLUMN 2 RATE	COLUMN 3 TAXES	COLUMN 4	COLUMN 5 RATE	COLUMN 6 TAXES	COLUMN 7 RATE	COLUMN 8 TAXES	
Lake County BCC General Fund	4,662	5.0327	23.46	15,000	4.8351	72.53	5.0529	75.79	
Lake County MSTU Ambulance	4,662	0.4629	2.16	15,000	0.4447	6.67	0.4629	6.94	
Public Schools									
By State Law	5,400	3.7010	19.99	15,000	3.5371	53.06	3.5940	53.91	
By Local Board	5,400	2.9980	16.19	15,000	2.8652	42.98	2.9980	44.97	
City of Umatilla	4,662	7.1089	33.14	15,000	6.8976	103.46	7.1089	106.63	
Water Management District St Johns Water Mgt Dist	4,662	0.2287	1.07	15,000	0.2189	3.28	0.2287	3.43	
Voter Approved Debt Payments Lake County BCC	4,662	0.1100	0.51	15,000	0.0918	1.38	0.0918	1.38	
Independent Special Districts									
Lake County Water Authority	4,662	0.3368	1.57	15,000	0.3229	4.84	0.3229	4.84	
North Lake Hospital Dist	4,662	0.8950	4.17	15,000	0.8550	12.83	1.0000	15.00	
TOTAL AD VALOR	EM PROPERT	Y TAXES	102.26			301.03		312.89	

PROPERTY APPRAISER VALUE INFORMATION						
	MARKET VALUE	ASSESSED VALUE APPLIES TO SCHOOL MILLAGE	ASSESSED VALUE APPLIES TO NON-SCHOOL MILLAGE			
PRIOR YEAR 2020	5,400	5,400	4,662			
CURRENT YEAR 2021	15,000	15,000	15,000			

ASSESSMENT REDUCTIONS	APPLIES TO	PRIOR VALUE 2020	CURRENT VALUE 2021
SAVE OUR HOMES	ALL TAXES	0	0
NON-HOMESTEAD 10% CAP	NON-SCHOOL TAXES	738	0
AGRICULTURAL CLASSIFICATION	ALL TAXES	0	0
OTHER	ALL TAXES	0	0
EXEMPTIONS	APPLIES TO	PRIOR VALUE 2020	CURRENT VALUE 2021
FIRST HOMESTEAD	ALL TAXES	0	0
ADDITIONAL HOMESTEAD	NON-SCHOOL TAXES	0	0
LIMITED INCOME SENIOR	COUNTY TAXES	0	0
LIMITED INCOME SENIOR	CITY TAXES	0	0
OTHER	ALL TAXES	0	0

If you feel the market value of the property is inaccurate or does not reflect fair market value as of January 1, 2021 or if you are entitled to an exemption or classification that is not reflected, please contact the

# Lake County Property Appraiser's Office at: 320 W. Main St., Suite A Tavares, FL 32778-3831 (352) 253-2150

If the Property Appraiser's Office is unable to resolve the matter as to the market value, classification, or an exemption, you may file a petition for adjustment with the Value Adjustment Board. Petition forms are available from the County Property Appraiser at <a href="https://www.lcpafl.org">www.lcpafl.org</a> and must be filed on or before:

TAXING AUTHORITY HEARING INFORMATION							
TAXING AUTHORITY	PUBLIC HEARING DATE, LOCATION AND TIME						
Lake County BCC General Fund Lake County MSTU Ambulance Public Schools City of Umatilla St Johns Water Mgt Dist Lake County BCC Lake County Water Authority North Lake Hospital Dist	September 13, 2021 5:05 PM       Board Rm, 201         September 7, 2021 6:00 PM       City Hall, 1 September 14, 2021 5:05 PM         Hwy 100 West, September 14, 2021 5:05 PM       BCC Chambers,	315 W Main St Tav W Burleigh Blvd Tav Central Ave Uma 4049 Reid St Pal 315 W Main St Tav 315 W Main St Tav	rares, FL 32778 rares, FL 32778 rares, FL 32778 ratilla, FL 32784 ratka, FL 32177 rares, FL 32778 rares, FL 32778 rares, FL 32778				

YOUR FINAL TAX BILL MAY CONTAIN NON-AD VALOREM ASSESSMENTS WHICH MAY NOT BE REFLECTED ON THIS NOTICE SUCH AS ASSESSMENTS FOR ROADS, FIRE, GARBAGE, LIGHTING, DRAINAGE, WATER, SEWAGE, OR OTHER GOVERNMENTAL SERVICES AND FACILITIES WHICH MAY BE LEVIED BY YOUR COUNTY, CITY, SPECIAL DISTRICTS OR OTHER TAXING AUTHORITY.

NOTE: Non-ad valorem assessments are placed on this notice at the request of the respective local governing boards. Your tax collector will be including them on the November tax notice. For details on particular non-ad valorem assessments contact the levying local governing boards.

NOTE: Amounts shown on this form do not reflect early payment discounts you may have received or may be eligible to receive. (Discounts are a maximum of 4 percent of the amounts shown on this form).

	NON-AD VALOREM ASSESSMENTS			
LEVYING AUTHORITY	PURPOSE OF ASSESSMENT HEARING DATE, TIME, LOCATION, CONTACT	UNITS	RATE	ASSESSMENT
			_	
TOTAL ASSESSM	ENTS		_	0.00

## **EXPLANATION OF 'TAXING AUTHORITY TAX INFORMATION' SECTION**

#### **COLUMN 1 - "PRIOR TAXABLE VALUE"**

This column shows the prior assessed value less all applicable exemptions used in the calculation of taxes for that specific taxing authority.

## COLUMNS 2 & 3 - "YOUR FINAL TAX RATE AND TAXES LAST YEAR"

These columns show the tax rate and taxes that applied last year to your property. These amounts were based on budgets adopted last year and your property's previous taxable value.

## COLUMN 4 - "CURRENT TAXABLE VALUE"

This column shows the current assessed value less all applicable exemptions used in the calculation of taxes for that specific taxing authority. Various taxable values in this column may indicate the impact of Limited Income Senior or the Additional Homestead Exemption. Current year taxable values are as of January 1, 2021.

### COLUMNS 5 & 6 - "YOUR TAX RATE AND TAXES IF NO BUDGET CHANGE IS MADE"

These columns show what your tax rate and taxes will be IF EACH TAXING AUTHORITY MAKES NO CHANGE TO ITS PROPERTY TAX LEVY. These amounts are based on last year's budgets and your current assessment.

## COLUMNS 7 & 8 - "YOUR TAX RATE AND TAXES IF PROPOSED BUDGET CHANGE IS MADE"

These columns show what your tax rate and taxes will be this year under the BUDGET ACTUALLY PROPOSED by each taxing authority. The proposal is NOT final and may be amended at the public hearings shown at the top of this notice. The difference between columns 6 and 8 is the tax change proposed by each local taxing authority and is NOT the result of higher assessments.

## EXPLANATION OF 'PROPERTY APPRAISER VALUE INFORMATION' SECTION

MARKET (JUST) VALUE: The most probable sale price for a property in a competitive, open market involving a willing buyer and a willing seller.

ASSESSED VALUE: The value of your property after any "assessment reductions" have been applied. This value may also reflect an agricultural classification. If "assessment reductions" are applied or an agricultural classification is granted, the assessed value may be different for School versus Non-School taxing authorities and for the purpose of calculating tax levies.

ASSESSMENT REDUCTION: Properties can receive an assessment reduction for a number of reasons including the Save Our Homes Benefit and the 10% non-homestead property assessment limitation. Agricultural Classification is not an assessment reduction. It is an assessment determined per Florida Statute 193.461.

EXEMPTIONS: Any exemption that impacts your property is listed in this section along with its corresponding exemption value. Specific dollar or percentage reductions in assessed value may be applicable to a property based upon certain qualifications of the property owner. In some cases, an exemption's value may vary depending on the taxing authority. The tax impact of an exemption value may also vary for the same taxing authority, depending on the levy (i.e. operating millage vs. debt service millage).

\*REAL ESTATE \*
PALM COURT DR
13 18 26 2400 00A 01900
UMATILLA, PALM COURT PB 5 PG 37 LOTS 19, 20 BLK A ORB
5757 PG 232



AK NUMBER 3921577 LAKE PALM 2020 LLC 3340 S LAKE BUTLER BLVD WINDERMERE FL 34786

## 2021

NOTICE OF PROPOSED
PROPERTY TAXES
AND
PROPOSED OR ADOPTED
NON-AD VALOREM ASSESSMENTS

# DO NOT PAY THIS IS NOT A BILL

\*SEE REVERSE SIDE FOR NON-AD VALOREM ASSESSMENTS AND EXPLANATIONS OF THE COLUMNS BELOW.

For more information concerning this notice, please visit our website at www.lcpafl.org.

	TAXING AUTHORITY TAX INFORMATION								
TAXING AUTHORITY 00U1	PRIOR 2020 TAXABLE VALUE		INAL TAX RATE XES LAST YEAR 00U1	CURRENT 2021 TAXABLE VALUE	YOUR TAX RATE AND TAXES THIS YEAR IF NO BUDGET CHANGE IS MADE		THIS YEAR  ABLE VALUE IF NO BUDGET IF PROPOSED BUDGET		HIS YEAR OSED BUDGET
	COLUMN 1	COLUMN 2 RATE	COLUMN 3 TAXES	COLUMN 4	COLUMN 5 RATE	COLUMN 6 TAXES	COLUMN 7 RATE	COLUMN 8 TAXES	
Lake County BCC General Fund	4,662	5.0327	23.46	15,000	4.8351	72.53	5.0529	75.79	
Lake County MSTU Ambulance	4,662	0.4629	2.16	15,000	0.4447	6.67	0.4629	6.94	
Public Schools									
By State Law	5,400	3.7010	19.99	15,000	3.5371	53.06	3.5940	53.91	
By Local Board	5,400	2.9980	16.19	15,000	2.8652	42.98	2.9980	44.97	
City of Umatilla	4,662	7.1089	33.14	15,000	6.8976	103.46	7.1089	106.63	
Water Management District St Johns Water Mgt Dist	4,662	0.2287	1.07	15,000	0.2189	3.28	0.2287	3.43	
Voter Approved Debt Payments Lake County BCC	4,662	0.1100	0.51	15,000	0.0918	1.38	0.0918	1.38	
Independent Special Districts									
Lake County Water Authority	4,662	0.3368	1.57	15,000	0.3229	4.84	0.3229	4.84	
North Lake Hospital Dist	4,662	0.8950	4.17	15,000	0.8550	12.83	1.0000	15.00	
TOTAL AD VALOR	EM PROPERT	Y TAXES	102.26			301.03		312.89	

PROPERTY APPRAISER VALUE INFORMATION						
	MARKET VALUE	ASSESSED VALUE APPLIES TO SCHOOL MILLAGE	ASSESSED VALUE APPLIES TO NON-SCHOOL MILLAGE			
PRIOR YEAR 2020	5,400	5,400	4,662			
CURRENT YEAR 2021	15,000	15,000	15,000			

ASSESSMENT REDUCTIONS	APPLIES TO	PRIOR VALUE 2020	CURRENT VALUE 2021
SAVE OUR HOMES	ALL TAXES	0	0
NON-HOMESTEAD 10% CAP	NON-SCHOOL TAXES	738	0
AGRICULTURAL CLASSIFICATION	ALL TAXES	0	0
OTHER	ALL TAXES	0	0
EXEMPTIONS	APPLIES TO	PRIOR VALUE 2020	CURRENT VALUE 2021
FIRST HOMESTEAD	ALL TAXES	0	0
ADDITIONAL HOMESTEAD	NON-SCHOOL TAXES	0	0
LIMITED INCOME SENIOR	COUNTY TAXES	0	0
LIMITED INCOME SENIOR	CITY TAXES	0	0
OTHER	ALL TAXES	0	0

If you feel the market value of the property is inaccurate or does not reflect fair market value as of January 1, 2021 or if you are entitled to an exemption or classification that is not reflected, please contact the

# Lake County Property Appraiser's Office at: 320 W. Main St., Suite A Tavares, FL 32778-3831 (352) 253-2150

If the Property Appraiser's Office is unable to resolve the matter as to the market value, classification, or an exemption, you may file a petition for adjustment with the Value Adjustment Board. Petition forms are available from the County Property Appraiser at <a href="https://www.lcpafl.org">www.lcpafl.org</a> and must be filed on or before:

TAXING AUTHORITY HEARING INFORMATION							
TAXING AUTHORITY	PUBLIC HEARING DATE, LOCATION AND TIME						
Lake County BCC General Fund Lake County MSTU Ambulance Public Schools City of Umatilla St Johns Water Mgt Dist Lake County BCC Lake County Water Authority North Lake Hospital Dist	September 13, 2021 5:05 PM       Board Rm, 201         September 7, 2021 6:00 PM       City Hall, 1 September 14, 2021 5:05 PM         Hwy 100 West, September 14, 2021 5:05 PM       BCC Chambers,	315 W Main St Tav W Burleigh Blvd Tav Central Ave Uma 4049 Reid St Pal 315 W Main St Tav 315 W Main St Tav	rares, FL 32778 rares, FL 32778 rares, FL 32778 ratilla, FL 32784 ratka, FL 32177 rares, FL 32778 rares, FL 32778 rares, FL 32778				

YOUR FINAL TAX BILL MAY CONTAIN NON-AD VALOREM ASSESSMENTS WHICH MAY NOT BE REFLECTED ON THIS NOTICE SUCH AS ASSESSMENTS FOR ROADS, FIRE, GARBAGE, LIGHTING, DRAINAGE, WATER, SEWAGE, OR OTHER GOVERNMENTAL SERVICES AND FACILITIES WHICH MAY BE LEVIED BY YOUR COUNTY, CITY, SPECIAL DISTRICTS OR OTHER TAXING AUTHORITY.

NOTE: Non-ad valorem assessments are placed on this notice at the request of the respective local governing boards. Your tax collector will be including them on the November tax notice. For details on particular non-ad valorem assessments contact the levying local governing boards.

NOTE: Amounts shown on this form do not reflect early payment discounts you may have received or may be eligible to receive. (Discounts are a maximum of 4 percent of the amounts shown on this form).

	NON-AD VALOREM ASSESSMENTS			
LEVYING AUTHORITY	PURPOSE OF ASSESSMENT HEARING DATE, TIME, LOCATION, CONTACT	UNITS	RATE	ASSESSMENT
			_	
TOTAL ASSESSM	ENTS		_	0.00

## **EXPLANATION OF 'TAXING AUTHORITY TAX INFORMATION' SECTION**

#### **COLUMN 1 - "PRIOR TAXABLE VALUE"**

This column shows the prior assessed value less all applicable exemptions used in the calculation of taxes for that specific taxing authority.

## COLUMNS 2 & 3 - "YOUR FINAL TAX RATE AND TAXES LAST YEAR"

These columns show the tax rate and taxes that applied last year to your property. These amounts were based on budgets adopted last year and your property's previous taxable value.

## COLUMN 4 - "CURRENT TAXABLE VALUE"

This column shows the current assessed value less all applicable exemptions used in the calculation of taxes for that specific taxing authority. Various taxable values in this column may indicate the impact of Limited Income Senior or the Additional Homestead Exemption. Current year taxable values are as of January 1, 2021.

### COLUMNS 5 & 6 - "YOUR TAX RATE AND TAXES IF NO BUDGET CHANGE IS MADE"

These columns show what your tax rate and taxes will be IF EACH TAXING AUTHORITY MAKES NO CHANGE TO ITS PROPERTY TAX LEVY. These amounts are based on last year's budgets and your current assessment.

## COLUMNS 7 & 8 - "YOUR TAX RATE AND TAXES IF PROPOSED BUDGET CHANGE IS MADE"

These columns show what your tax rate and taxes will be this year under the BUDGET ACTUALLY PROPOSED by each taxing authority. The proposal is NOT final and may be amended at the public hearings shown at the top of this notice. The difference between columns 6 and 8 is the tax change proposed by each local taxing authority and is NOT the result of higher assessments.

## EXPLANATION OF 'PROPERTY APPRAISER VALUE INFORMATION' SECTION

MARKET (JUST) VALUE: The most probable sale price for a property in a competitive, open market involving a willing buyer and a willing seller.

ASSESSED VALUE: The value of your property after any "assessment reductions" have been applied. This value may also reflect an agricultural classification. If "assessment reductions" are applied or an agricultural classification is granted, the assessed value may be different for School versus Non-School taxing authorities and for the purpose of calculating tax levies.

ASSESSMENT REDUCTION: Properties can receive an assessment reduction for a number of reasons including the Save Our Homes Benefit and the 10% non-homestead property assessment limitation. Agricultural Classification is not an assessment reduction. It is an assessment determined per Florida Statute 193.461.

EXEMPTIONS: Any exemption that impacts your property is listed in this section along with its corresponding exemption value. Specific dollar or percentage reductions in assessed value may be applicable to a property based upon certain qualifications of the property owner. In some cases, an exemption's value may vary depending on the taxing authority. The tax impact of an exemption value may also vary for the same taxing authority, depending on the levy (i.e. operating millage vs. debt service millage).

\*REAL ESTATE \*
PALM COURT DR
13 18 26 2400 00A 01300
UMATILLA, PALM COURT PB 5 PG 37 LOTS 13, 14 BLK A ORB
5757 PG 234

AK NUMBER 3921579 LAKE PALM 2020 LLC 3340 S LAKE BUTLER BLVD WINDERMERE FL 34786

## 2021

NOTICE OF PROPOSED
PROPERTY TAXES
AND
PROPOSED OR ADOPTED
NON-AD VALOREM ASSESSMENTS

# DO NOT PAY THIS IS NOT A BILL

\*SEE REVERSE SIDE FOR NON-AD VALOREM ASSESSMENTS AND EXPLANATIONS OF THE COLUMNS BELOW.

For more information concerning this notice, please visit our website at www.lcpafl.org.

	TAXING AUTHORITY TAX INFORMATION								
TAXING AUTHORITY 00U1	PRIOR 2020 TAXABLE VALUE		INAL TAX RATE XES LAST YEAR 00U1	CURRENT 2021 TAXABLE VALUE	I I I I I I I I I I I I I I I I I I I		THIS YEAR IF PROPOSED BUDGET		
	COLUMN 1	COLUMN 2 RATE	COLUMN 3 TAXES	COLUMN 4	COLUMN 5 RATE	COLUMN 6 TAXES	COLUMN 7 RATE	COLUMN 8 TAXES	
Lake County BCC General Fund	3,994	5.0327	20.10	15,000	4.8351	72.53	5.0529	75.79	
Lake County MSTU Ambulance	3,994	0.4629	1.85	15,000	0.4447	6.67	0.4629	6.94	
Public Schools								/	
By State Law	5,400	3.7010	19.99	15,000	3.5371	53.06	3.5940	53.91	
By Local Board	5,400	2.9980	16.19	15,000	2.8652	42.98	2.9980	44.97	
City of Umatilla	3,994	7.1089	28.39	15,000	6.8976	103.46	7.1089	106.63	
Water Management District									
St Johns Water Mgt Dist	3,994	0.2287	0.91	15,000	0.2189	3.28	0.2287	3.43	
Voter Approved Debt Payments									
Lake County BCC	3,994	0.1100	0.44	15,000	0.0918	1.38	0.0918	1.38	
Independent Special Districts									
Lake County Water Authority	3,994	0.3368	1.35	15,000	0.3229	4.84	0.3229	4.84	
North Lake Hospital Dist	3,994	0.8950	3.57	15,000	0.8550	12.83	1.0000	15.00	
TOTAL AD VALOR	EM PROPERT	Y TAXES	92.79			301.03		312.89	

PROPERTY APPRAISER VALUE INFORMATION						
MARKET VALUE  ASSESSED VALUE APPLIES TO SCHOOL MILLAGE  ASSESSED VALUE APPLIES TO NON-SCHOOL MILLAGE						
PRIOR YEAR 2020	5,400	5,400	3,994			
CURRENT YEAR 2021	15,000	15,000	15,000			

ASSESSMENT REDUCTIONS	APPLIES TO	PRIOR VALUE 2020	CURRENT VALUE 2021
SAVE OUR HOMES	ALL TAXES	0	0
NON-HOMESTEAD 10% CAP	NON-SCHOOL TAXES	1,406	0
AGRICULTURAL CLASSIFICATION	ALL TAXES	0	0
OTHER	ALL TAXES	0	0
EXEMPTIONS	APPLIES TO	PRIOR VALUE 2020	CURRENT VALUE 2021
FIRST HOMESTEAD	ALL TAXES	0	0
ADDITIONAL HOMESTEAD	NON-SCHOOL TAXES	0	0
LIMITED INCOME SENIOR	COUNTY TAXES	0	0
LIMITED INCOME SENIOR	CITY TAXES	0	0
OTHER	ALL TAXES	0	0

If you feel the market value of the property is inaccurate or does not reflect fair market value as of January 1, 2021 or if you are entitled to an exemption or classification that is not reflected, please contact the

# Lake County Property Appraiser's Office at: 320 W. Main St., Suite A Tavares, FL 32778-3831 (352) 253-2150

If the Property Appraiser's Office is unable to resolve the matter as to the market value, classification, or an exemption, you may file a petition for adjustment with the Value Adjustment Board. Petition forms are available from the County Property Appraiser at <a href="https://www.lcpafl.org">www.lcpafl.org</a> and must be filed on or before:

TAXING AUTHORITY HEARING INFORMATION				
TAXING AUTHORITY	PUBLIC HEARING DAT	E, LOCATION AND TIME	Ė	
Lake County BCC General Fund Lake County MSTU Ambulance Public Schools City of Umatilla St Johns Water Mgt Dist Lake County BCC Lake County Water Authority North Lake Hospital Dist	September 13, 2021 5:05 PM       Board Rm, 201         September 7, 2021 6:00 PM       City Hall, 1 September 14, 2021 5:05 PM         Hwy 100 West, September 14, 2021 5:05 PM       BCC Chambers,	315 W Main St Tav W Burleigh Blvd Tav Central Ave Uma 4049 Reid St Pal 315 W Main St Tav 315 W Main St Tav	rares, FL 32778 rares, FL 32778 rares, FL 32778 ratilla, FL 32784 ratka, FL 32177 rares, FL 32778 rares, FL 32778 rares, FL 32778	

YOUR FINAL TAX BILL MAY CONTAIN NON-AD VALOREM ASSESSMENTS WHICH MAY NOT BE REFLECTED ON THIS NOTICE SUCH AS ASSESSMENTS FOR ROADS, FIRE, GARBAGE, LIGHTING, DRAINAGE, WATER, SEWAGE, OR OTHER GOVERNMENTAL SERVICES AND FACILITIES WHICH MAY BE LEVIED BY YOUR COUNTY, CITY, SPECIAL DISTRICTS OR OTHER TAXING AUTHORITY.

NOTE: Non-ad valorem assessments are placed on this notice at the request of the respective local governing boards. Your tax collector will be including them on the November tax notice. For details on particular non-ad valorem assessments contact the levying local governing boards.

NOTE: Amounts shown on this form do not reflect early payment discounts you may have received or may be eligible to receive. (Discounts are a maximum of 4 percent of the amounts shown on this form).

NON-AD VALOREM ASSESSMENTS					
LEVYING AUTHORITY	PURPOSE OF ASSESSMENT HEARING DATE, TIME, LOCATION, CONTACT	UNITS	RATE	ASSESSMENT	
			_		
TOTAL ASSESSM	ENTS		_	0.00	

## **EXPLANATION OF 'TAXING AUTHORITY TAX INFORMATION' SECTION**

#### **COLUMN 1 - "PRIOR TAXABLE VALUE"**

This column shows the prior assessed value less all applicable exemptions used in the calculation of taxes for that specific taxing authority.

## COLUMNS 2 & 3 - "YOUR FINAL TAX RATE AND TAXES LAST YEAR"

These columns show the tax rate and taxes that applied last year to your property. These amounts were based on budgets adopted last year and your property's previous taxable value.

## COLUMN 4 - "CURRENT TAXABLE VALUE"

This column shows the current assessed value less all applicable exemptions used in the calculation of taxes for that specific taxing authority. Various taxable values in this column may indicate the impact of Limited Income Senior or the Additional Homestead Exemption. Current year taxable values are as of January 1, 2021.

### COLUMNS 5 & 6 - "YOUR TAX RATE AND TAXES IF NO BUDGET CHANGE IS MADE"

These columns show what your tax rate and taxes will be IF EACH TAXING AUTHORITY MAKES NO CHANGE TO ITS PROPERTY TAX LEVY. These amounts are based on last year's budgets and your current assessment.

## COLUMNS 7 & 8 - "YOUR TAX RATE AND TAXES IF PROPOSED BUDGET CHANGE IS MADE"

These columns show what your tax rate and taxes will be this year under the BUDGET ACTUALLY PROPOSED by each taxing authority. The proposal is NOT final and may be amended at the public hearings shown at the top of this notice. The difference between columns 6 and 8 is the tax change proposed by each local taxing authority and is NOT the result of higher assessments.

## EXPLANATION OF 'PROPERTY APPRAISER VALUE INFORMATION' SECTION

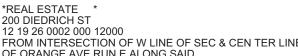
MARKET (JUST) VALUE: The most probable sale price for a property in a competitive, open market involving a willing buyer and a willing seller.

ASSESSED VALUE: The value of your property after any "assessment reductions" have been applied. This value may also reflect an agricultural classification. If "assessment reductions" are applied or an agricultural classification is granted, the assessed value may be different for School versus Non-School taxing authorities and for the purpose of calculating tax levies.

ASSESSMENT REDUCTION: Properties can receive an assessment reduction for a number of reasons including the Save Our Homes Benefit and the 10% non-homestead property assessment limitation. Agricultural Classification is not an assessment reduction. It is an assessment determined per Florida Statute 193.461.

EXEMPTIONS: Any exemption that impacts your property is listed in this section along with its corresponding exemption value. Specific dollar or percentage reductions in assessed value may be applicable to a property based upon certain qualifications of the property owner. In some cases, an exemption's value may vary depending on the taxing authority. The tax impact of an exemption value may also vary for the same taxing authority, depending on the levy (i.e. operating millage vs. debt service millage).

\*REAL ESTATE 200 DIEDRICH ST 12 19 26 0002 000 12000 FROM INTERSECTION OF W LINE OF SEC & CEN TER LINE OF ORANGE AVE RUN E ALONG SAID





**AK NUMBER 1214815** ASBATE GEORGE M 1001 E HAZZARD AVE EUSTIS FL 32726

## Որովիվիլի|||Ալիկիկիկիկիկիլուկիկովովովոկիկիկի

## 2021

NOTICE OF PROPOSED PROPERTY TAXES AND PROPOSED OR ADOPTED NON-AD VALOREM ASSESSMENTS

# **DO NOT PAY** THIS IS NOT A BILL

\*SEE REVERSE SIDE FOR NON-AD VALOREM ASSESSMENTS AND EXPLANATIONS OF THE COLUMNS BELOW.

For more information concerning this notice, please visit our website at www.lcpafl.org.

	TAXING AUTHORITY TAX INFORMATION							
TAXING AUTHORITY 000E	PRIOR 2020 TAXABLE VALUE		NAL TAX RATE XES LAST YEAR 000E	CURRENT 2021 TAXABLE VALUE	TI IF N	RATE AND TAXES HIS YEAR O BUDGET IGE IS MADE	IF PROP	RATE AND TAXES HIS YEAR OSED BUDGET IGE IS MADE
	COLUMN 1	COLUMN 2 RATE	COLUMN 3 TAXES	COLUMN 4	COLUMN 5 RATE	COLUMN 6 TAXES	COLUMN 7 RATE	COLUMN 8 TAXES
Lake County BCC General Fund	113,362	5.0327	570.52	150,230	4.8351	726.38	5.0529	759.10
Lake County MSTU Ambulance	113,362	0.4629	52.48	150,230	0.4447	66.81	0.4629	69.54
Public Schools								
By State Law	113,362	3.7010	419.55	150,230	3.5371	531.38	3.5940	539.93
By Local Board	113,362	2.9980	339.86	150,230	2.8652	430.44	2.9980	450.39
City of Eustis	113,362	7.5810	859.40	150,230	7.1548	1,074.87	7.5810	1,138.89
Water Management District St Johns Water Mgt Dist	113,362	0.2287	25.93	150,230	0.2189	32.89	0.2287	34.36
Voter Approved Debt Payments Lake County BCC	113,362	0.1100	12.47	150,230	0.0918	13.79	0.0918	13.79
Independent Special Districts								
Lake County Water Authority	113,362	0.3368	38.18	150,230	0.3229	48.51	0.3229	48.51
North Lake Hospital Dist	113,362	0.8950	101.46	150,230	0.8550	128.45	1.0000	150.23
TOTAL AD VALOR	EM PROPERT	Y TAXES	2,419.85			3,053.52		3,204.74

PROPERTY APPRAISER VALUE INFORMATION						
MARKET ASSESSED VALUE ASSESSED VALUE VALUE APPLIES TO SCHOOL MILLAGE APPLIES TO NON-SCHOOL MILLAGE						
PRIOR YEAR 2020	113,362	113,362	113,362			
CURRENT YEAR 2021	150,230	150,230	150,230			

ASSESSMENT REDUCTIONS	APPLIES TO	PRIOR VALUE 2020	CURRENT VALUE 2021
SAVE OUR HOMES	ALL TAXES	0	0
NON-HOMESTEAD 10% CAP	NON-SCHOOL TAXES	0	0
AGRICULTURAL CLASSIFICATION	ALL TAXES	0	0
OTHER	ALL TAXES	0	0
EXEMPTIONS	APPLIES TO	PRIOR VALUE 2020	CURRENT VALUE 2021
FIRST HOMESTEAD	ALL TAXES	0	0
ADDITIONAL HOMESTEAD	NON-SCHOOL TAXES	0	0
LIMITED INCOME SENIOR	COUNTY TAXES	0	0
LIMITED INCOME SENIOR	CITY TAXES	0	0
OTHER	ALL TAXES	0	0

If you feel the market value of the property is inaccurate or does not reflect fair market value as of January 1, 2021 or if you are entitled to an exemption or classification that is not reflected, please contact the

## Lake County Property Appraiser's Office at: 320 W. Main St., Suite A Tavares, FL 32778-3831 (352) 253-2150

If the Property Appraiser's Office is unable to resolve the matter as to the market value, classification, or an exemption, you may file a petition for adjustment with the Value Adjustment Board. Petition forms are available from the County Property Appraiser at www.lcpafl.org and must be filed on or before:

TAXING AUTHORITY HEARING INFORMATION					
TAXING AUTHORITY	PUBLIC HEARING DATE, LOCATION AND TIME				
Lake County BCC General Fund Lake County MSTU Ambulance Public Schools City of Eustis St Johns Water Mgt Dist Lake County BCC Lake County Water Authority North Lake Hospital Dist	September 14, 2021 5:05 PM       BCC Chambers, 315 W Main St       Tavares, FL 32778         September 14, 2021 5:05 PM       BCC Chambers, 315 W Main St       Tavares, FL 32778         September 13, 2021 5:05 PM       Board Rm, 201 W Burleigh Blvd       Tavares, FL 32778         September 9, 2021 6:00 PM       City Hall, 10 N Grove St       Eustis, FL 32726         September 14, 2021 5:05 PM       Hwy 100 West, 4049 Reid St       Palatka, FL 32177         September 14, 2021 5:05 PM       BCC Chambers, 315 W Main St       Tavares, FL 32778         September 8, 2021 5:05 PM       BCC Chambers, 315 W Main St       Tavares, FL 32778         September 9, 2021 5:30 PM       BCC Chambers, 315 W Main St       Tavares, FL 32778				

YOUR FINAL TAX BILL MAY CONTAIN NON-AD VALOREM ASSESSMENTS WHICH MAY NOT BE REFLECTED ON THIS NOTICE SUCH AS ASSESSMENTS FOR ROADS, FIRE, GARBAGE, LIGHTING, DRAINAGE, WATER, SEWAGE, OR OTHER GOVERNMENTAL SERVICES AND FACILITIES WHICH MAY BE LEVIED BY YOUR COUNTY, CITY, SPECIAL DISTRICTS OR OTHER TAXING AUTHORITY.

NOTE: Non-ad valorem assessments are placed on this notice at the request of the respective local governing boards. Your tax collector will be including them on the November tax notice. For details on particular non-ad valorem assessments contact the levying local governing boards.

NOTE: Amounts shown on this form do not reflect early payment discounts you may have received or may be eligible to receive. (Discounts are a maximum of 4 percent of the amounts shown on this form).

NON-AD VALOREM ASSESSMENTS					
LEVYING AUTHORITY	PURPOSE OF ASSESSMENT HEARING DATE, TIME, LOCATION, CONTACT	UNITS	RATE	ASSESSMENT	
			_		
TOTAL ASSESSM	ENTS		_	0.00	

## **EXPLANATION OF 'TAXING AUTHORITY TAX INFORMATION' SECTION**

#### **COLUMN 1 - "PRIOR TAXABLE VALUE"**

This column shows the prior assessed value less all applicable exemptions used in the calculation of taxes for that specific taxing authority.

## COLUMNS 2 & 3 - "YOUR FINAL TAX RATE AND TAXES LAST YEAR"

These columns show the tax rate and taxes that applied last year to your property. These amounts were based on budgets adopted last year and your property's previous taxable value.

## COLUMN 4 - "CURRENT TAXABLE VALUE"

This column shows the current assessed value less all applicable exemptions used in the calculation of taxes for that specific taxing authority. Various taxable values in this column may indicate the impact of Limited Income Senior or the Additional Homestead Exemption. Current year taxable values are as of January 1, 2021.

### COLUMNS 5 & 6 - "YOUR TAX RATE AND TAXES IF NO BUDGET CHANGE IS MADE"

These columns show what your tax rate and taxes will be IF EACH TAXING AUTHORITY MAKES NO CHANGE TO ITS PROPERTY TAX LEVY. These amounts are based on last year's budgets and your current assessment.

## COLUMNS 7 & 8 - "YOUR TAX RATE AND TAXES IF PROPOSED BUDGET CHANGE IS MADE"

These columns show what your tax rate and taxes will be this year under the BUDGET ACTUALLY PROPOSED by each taxing authority. The proposal is NOT final and may be amended at the public hearings shown at the top of this notice. The difference between columns 6 and 8 is the tax change proposed by each local taxing authority and is NOT the result of higher assessments.

## EXPLANATION OF 'PROPERTY APPRAISER VALUE INFORMATION' SECTION

MARKET (JUST) VALUE: The most probable sale price for a property in a competitive, open market involving a willing buyer and a willing seller.

ASSESSED VALUE: The value of your property after any "assessment reductions" have been applied. This value may also reflect an agricultural classification. If "assessment reductions" are applied or an agricultural classification is granted, the assessed value may be different for School versus Non-School taxing authorities and for the purpose of calculating tax levies.

ASSESSMENT REDUCTION: Properties can receive an assessment reduction for a number of reasons including the Save Our Homes Benefit and the 10% non-homestead property assessment limitation. Agricultural Classification is not an assessment reduction. It is an assessment determined per Florida Statute 193.461.

EXEMPTIONS: Any exemption that impacts your property is listed in this section along with its corresponding exemption value. Specific dollar or percentage reductions in assessed value may be applicable to a property based upon certain qualifications of the property owner. In some cases, an exemption's value may vary depending on the taxing authority. The tax impact of an exemption value may also vary for the same taxing authority, depending on the levy (i.e. operating millage vs. debt service millage).

\*REAL ESTATE \*
1410 CAROLYN LANE
01 19 26 0200 000 00907
EUSTIS, HAZZARD'S HOMESTEAD W 200 FT OF E 514.51 FT
OF LOT 9--LESS S 115 FT-- \*



## 2021

NOTICE OF PROPOSED
PROPERTY TAXES
AND
PROPOSED OR ADOPTED
NON-AD VALOREM ASSESSMENTS

# DO NOT PAY THIS IS NOT A BILL

\*SEE REVERSE SIDE FOR NON-AD VALOREM ASSESSMENTS AND EXPLANATIONS OF THE COLUMNS BELOW.

For more information concerning this notice, please visit our website at www.lcpafl.org.

	TAXING AUTHORITY TAX INFORMATION							
TAXING AUTHORITY 00E1	PRIOR 2020 TAXABLE VALUE		INAL TAX RATE XES LAST YEAR 00E1	CURRENT 2021 TAXABLE VALUE	TH IF N	RATE AND TAXES IIS YEAR O BUDGET GE IS MADE	TI IF PROP	RATE AND TAXES HIS YEAR OSED BUDGET GE IS MADE
	COLUMN 1	COLUMN 2 RATE	COLUMN 3 TAXES	COLUMN 4	COLUMN 5 RATE	COLUMN 6 TAXES	COLUMN 7 RATE	COLUMN 8 TAXES
Lake County BCC General Fund	64,151	5.0327	322.85	70,566	4.8351	341.19	5.0529	356.56
Lake County MSTU Ambulance	64,151	0.4629	29.70	70,566	0.4447	31.38	0.4629	32.67
Public Schools								
By State Law	100,459	3.7010	371.80	100,890	3.5371	356.86	3.5940	362.60
By Local Board	100,459	2.9980	301.18	100,890	2.8652	289.07	2.9980	302.47
City of Eustis	64,151	7.5810	486.33	70,566	7.1548	504.89	7.5810	534.96
Water Management District								
St Johns Water Mgt Dist	64,151	0.2287	14.67	70,566	0.2189	15.45	0.2287	16.14
Voter Approved Debt Payments								
Lake County BCC	64,151	0.1100	7.06	70,566	0.0918	6.48	0.0918	6.48
Independent Special Districts	04.454	0.0000	04.04	70.500	0.0000	00.70	0.0000	00.70
Lake County Water Authority  North Lake Hospital Dist	64,151 64,151	0.3368 0.8950	21.61 57.42	70,566 70,566	0.3229 0.8550	22.79 60.33	0.3229 1.0000	22.79 70.57
TOTAL AD VALOR	EM PROPERTY	Y TAXES	1.612.62			1.628.44		1.705.24
TOTAL AD VALUE	EIVI PROPERT	I IAAES	1,012.62			1,0∠8.44		1,705.24

PROPERTY APPRAISER VALUE INFORMATION						
MARKET VALUE  ASSESSED VALUE APPLIES TO SCHOOL MILLAGE  ASSESSED VALUE APPLIES TO NON-SCHOOL MILLAGE						
PRIOR YEAR 2020	100,459	100,459	64,151			
CURRENT YEAR 2021	100,890	100,890	70,566			

ASSESSMENT REDUCTIONS	APPLIES TO	PRIOR VALUE 2020	CURRENT VALUE 2021
SAVE OUR HOMES	ALL TAXES	0	0
NON-HOMESTEAD 10% CAP	NON-SCHOOL TAXES	36,308	30,324
AGRICULTURAL CLASSIFICATION	ALL TAXES	0	0
OTHER	ALL TAXES	0	0
EXEMPTIONS	APPLIES TO	PRIOR VALUE 2020	CURRENT VALUE 2021
FIRST HOMESTEAD	ALL TAXES	0	0
ADDITIONAL HOMESTEAD	NON-SCHOOL TAXES	0	0
LIMITED INCOME SENIOR	COUNTY TAXES	0	0
LIMITED INCOME SENIOR	CITY TAXES	0	0
OTHER	ALL TAXES	0	0

If you feel the market value of the property is inaccurate or does not reflect fair market value as of January 1, 2021 or if you are entitled to an exemption or classification that is not reflected, please contact the

# Lake County Property Appraiser's Office at: 320 W. Main St., Suite A Tavares, FL 32778-3831 (352) 253-2150

If the Property Appraiser's Office is unable to resolve the matter as to the market value, classification, or an exemption, you may file a petition for adjustment with the Value Adjustment Board. Petition forms are available from the County Property Appraiser at <a href="https://www.lcpafl.org">www.lcpafl.org</a> and must be filed on or before:

TAXING AUTHORITY HEARING INFORMATION					
TAXING AUTHORITY	PUBLIC HEARING DATE, LOCATION AND TIME				
Lake County BCC General Fund Lake County MSTU Ambulance Public Schools City of Eustis St Johns Water Mgt Dist Lake County BCC Lake County Water Authority North Lake Hospital Dist	September 14, 2021 5:05 PM       BCC Chambers, 315 W Main St       Tavares, FL 32778         September 14, 2021 5:05 PM       BCC Chambers, 315 W Main St       Tavares, FL 32778         September 13, 2021 5:05 PM       Board Rm, 201 W Burleigh Blvd       Tavares, FL 32778         September 9, 2021 6:00 PM       City Hall, 10 N Grove St       Eustis, FL 32726         September 14, 2021 5:05 PM       Hwy 100 West, 4049 Reid St       Palatka, FL 32177         September 14, 2021 5:05 PM       BCC Chambers, 315 W Main St       Tavares, FL 32778         September 8, 2021 5:05 PM       BCC Chambers, 315 W Main St       Tavares, FL 32778         September 9, 2021 5:30 PM       BCC Chambers, 315 W Main St       Tavares, FL 32778				

YOUR FINAL TAX BILL MAY CONTAIN NON-AD VALOREM ASSESSMENTS WHICH MAY NOT BE REFLECTED ON THIS NOTICE SUCH AS ASSESSMENTS FOR ROADS, FIRE, GARBAGE, LIGHTING, DRAINAGE, WATER, SEWAGE, OR OTHER GOVERNMENTAL SERVICES AND FACILITIES WHICH MAY BE LEVIED BY YOUR COUNTY, CITY, SPECIAL DISTRICTS OR OTHER TAXING AUTHORITY.

NOTE: Non-ad valorem assessments are placed on this notice at the request of the respective local governing boards. Your tax collector will be including them on the November tax notice. For details on particular non-ad valorem assessments contact the levying local governing boards.

NOTE: Amounts shown on this form do not reflect early payment discounts you may have received or may be eligible to receive. (Discounts are a maximum of 4 percent of the amounts shown on this form).

	NON-AD VALOREM ASSESSMENTS			
LEVYING AUTHORITY	PURPOSE OF ASSESSMENT HEARING DATE, TIME, LOCATION, CONTACT	UNITS	RATE	ASSESSMENT
			_	
TOTAL ASSESSM	ENTS		_	0.00

## **EXPLANATION OF 'TAXING AUTHORITY TAX INFORMATION' SECTION**

#### **COLUMN 1 - "PRIOR TAXABLE VALUE"**

This column shows the prior assessed value less all applicable exemptions used in the calculation of taxes for that specific taxing authority.

## COLUMNS 2 & 3 - "YOUR FINAL TAX RATE AND TAXES LAST YEAR"

These columns show the tax rate and taxes that applied last year to your property. These amounts were based on budgets adopted last year and your property's previous taxable value.

## COLUMN 4 - "CURRENT TAXABLE VALUE"

This column shows the current assessed value less all applicable exemptions used in the calculation of taxes for that specific taxing authority. Various taxable values in this column may indicate the impact of Limited Income Senior or the Additional Homestead Exemption. Current year taxable values are as of January 1, 2021.

### COLUMNS 5 & 6 - "YOUR TAX RATE AND TAXES IF NO BUDGET CHANGE IS MADE"

These columns show what your tax rate and taxes will be IF EACH TAXING AUTHORITY MAKES NO CHANGE TO ITS PROPERTY TAX LEVY. These amounts are based on last year's budgets and your current assessment.

## COLUMNS 7 & 8 - "YOUR TAX RATE AND TAXES IF PROPOSED BUDGET CHANGE IS MADE"

These columns show what your tax rate and taxes will be this year under the BUDGET ACTUALLY PROPOSED by each taxing authority. The proposal is NOT final and may be amended at the public hearings shown at the top of this notice. The difference between columns 6 and 8 is the tax change proposed by each local taxing authority and is NOT the result of higher assessments.

## EXPLANATION OF 'PROPERTY APPRAISER VALUE INFORMATION' SECTION

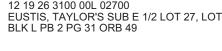
MARKET (JUST) VALUE: The most probable sale price for a property in a competitive, open market involving a willing buyer and a willing seller.

ASSESSED VALUE: The value of your property after any "assessment reductions" have been applied. This value may also reflect an agricultural classification. If "assessment reductions" are applied or an agricultural classification is granted, the assessed value may be different for School versus Non-School taxing authorities and for the purpose of calculating tax levies.

ASSESSMENT REDUCTION: Properties can receive an assessment reduction for a number of reasons including the Save Our Homes Benefit and the 10% non-homestead property assessment limitation. Agricultural Classification is not an assessment reduction. It is an assessment determined per Florida Statute 193.461.

EXEMPTIONS: Any exemption that impacts your property is listed in this section along with its corresponding exemption value. Specific dollar or percentage reductions in assessed value may be applicable to a property based upon certain qualifications of the property owner. In some cases, an exemption's value may vary depending on the taxing authority. The tax impact of an exemption value may also vary for the same taxing authority, depending on the levy (i.e. operating millage vs. debt service millage).

\*REAL ESTATE \* 1435 MC DONALD AVE 12 19 26 3100 00L 02700 EUSTIS, TAYLOR'S SUB E 1/2 LOT 27, LOT 2 8, W 1/2 LOT 29



**AK NUMBER 1245303** NYENHUIS ROBERT & ELISABETH 8194 COUNTY ROAD 109D

> LADY LAKE FL 32159-8820 Ուկլիլի Որդ ՍՈւկլի ու Սինդիկիլի ընդիկիլի կիրում լիկլի

## 2021

NOTICE OF PROPOSED PROPERTY TAXES AND PROPOSED OR ADOPTED NON-AD VALOREM ASSESSMENTS

# **DO NOT PAY** THIS IS NOT A BILL

\*SEE REVERSE SIDE FOR NON-AD VALOREM ASSESSMENTS AND EXPLANATIONS OF THE COLUMNS BELOW.

For more information concerning this notice, please visit our website at www.lcpafl.org.

	TAXING AUTHORITY TAX INFORMATION							
TAXING AUTHORITY 00E1	PRIOR 2020 TAXABLE VALUE		INAL TAX RATE XES LAST YEAR 00E1	CURRENT 2021 TAXABLE VALUE	TH IF N	RATE AND TAXES IIS YEAR O BUDGET GE IS MADE	IF PROP	RATE AND TAXES HIS YEAR OSED BUDGET GE IS MADE
	COLUMN 1	COLUMN 2 RATE	COLUMN 3 TAXES	COLUMN 4	COLUMN 5 RATE	COLUMN 6 TAXES	COLUMN 7 RATE	COLUMN 8 TAXES
Lake County BCC General Fund	33,120	5.0327	166.68	36,432	4.8351	176.15	5.0529	184.09
Lake County MSTU Ambulance	33,120	0.4629	15.33	36,432	0.4447	16.20	0.4629	16.86
Public Schools								
By State Law	37,263	3.7010	137.91	40,728	3.5371	144.06	3.5940	146.38
By Local Board	37,263	2.9980	111.71	40,728	2.8652	116.69	2.9980	122.10
City of Eustis	33,120	7.5810	251.08	36,432	7.1548	260.66	7.5810	276.19
Water Management District St Johns Water Mgt Dist	33,120	0.2287	7.57	36,432	0.2189	7.97	0.2287	8.33
Voter Approved Debt Payments Lake County BCC	33,120	0.1100	3.64	36,432	0.0918	3.34	0.0918	3.34
Independent Special Districts								
Lake County Water Authority	33,120	0.3368	11.15	36,432	0.3229	11.76	0.3229	11.76
North Lake Hospital Dist	33,120	0.8950	29.64	36,432	0.8550	31.15	1.0000	36.43
TOTAL AD VALOR	EM PROPERT	Y TAXES	734.71			767.98		805.48

	PROPERTY APPRAISER VALUE INFORMATION					
	MARKET VALUE  ASSESSED VALUE APPLIES TO SCHOOL MILLAGE  ASSESSED VALUE APPLIES TO NON-SCHOOL MILLAGE					
PRIOR YEAR 2020	37,263	37,263	33,120			
CURRENT YEAR 2021	40,728	40,728	36,432			

ASSESSMENT REDUCTIONS	APPLIES TO	PRIOR VALUE 2020	CURRENT VALUE 2021
SAVE OUR HOMES	ALL TAXES	0	0
NON-HOMESTEAD 10% CAP	NON-SCHOOL TAXES	4,143	4,296
AGRICULTURAL CLASSIFICATION	ALL TAXES	0	0
OTHER	ALL TAXES	0	0
EXEMPTIONS	APPLIES TO	PRIOR VALUE 2020	CURRENT VALUE 2021
FIRST HOMESTEAD	ALL TAXES	0	0
ADDITIONAL HOMESTEAD	NON-SCHOOL TAXES	0	0
LIMITED INCOME SENIOR	COUNTY TAXES	0	0
LIMITED INCOME SENIOR	CITY TAXES	0	0
OTHER	ALL TAXES	0	0

If you feel the market value of the property is inaccurate or does not reflect fair market value as of January 1, 2021 or if you are entitled to an exemption or classification that is not reflected, please contact the

## Lake County Property Appraiser's Office at: 320 W. Main St., Suite A Tavares, FL 32778-3831 (352) 253-2150

If the Property Appraiser's Office is unable to resolve the matter as to the market value, classification, or an exemption, you may file a petition for adjustment with the Value Adjustment Board. Petition forms are available from the County Property Appraiser at www.lcpafl.org and must be filed on or before:

TAXING AUTHORITY HEARING INFORMATION					
TAXING AUTHORITY	PUBLIC HEARING DATE, LOCATION AND TIME				
Lake County BCC General Fund Lake County MSTU Ambulance Public Schools City of Eustis St Johns Water Mgt Dist Lake County BCC Lake County Water Authority North Lake Hospital Dist	September 14, 2021 5:05 PM       BCC Chambers, 315 W Main St       Tavares, FL 32778         September 14, 2021 5:05 PM       BCC Chambers, 315 W Main St       Tavares, FL 32778         September 13, 2021 5:05 PM       Board Rm, 201 W Burleigh Blvd       Tavares, FL 32778         September 9, 2021 6:00 PM       City Hall, 10 N Grove St       Eustis, FL 32726         September 14, 2021 5:05 PM       Hwy 100 West, 4049 Reid St       Palatka, FL 32177         September 14, 2021 5:05 PM       BCC Chambers, 315 W Main St       Tavares, FL 32778         September 8, 2021 5:05 PM       BCC Chambers, 315 W Main St       Tavares, FL 32778         September 9, 2021 5:30 PM       BCC Chambers, 315 W Main St       Tavares, FL 32778				

YOUR FINAL TAX BILL MAY CONTAIN NON-AD VALOREM ASSESSMENTS WHICH MAY NOT BE REFLECTED ON THIS NOTICE SUCH AS ASSESSMENTS FOR ROADS, FIRE, GARBAGE, LIGHTING, DRAINAGE, WATER, SEWAGE, OR OTHER GOVERNMENTAL SERVICES AND FACILITIES WHICH MAY BE LEVIED BY YOUR COUNTY, CITY, SPECIAL DISTRICTS OR OTHER TAXING AUTHORITY.

NOTE: Non-ad valorem assessments are placed on this notice at the request of the respective local governing boards. Your tax collector will be including them on the November tax notice. For details on particular non-ad valorem assessments contact the levying local governing boards.

NOTE: Amounts shown on this form do not reflect early payment discounts you may have received or may be eligible to receive. (Discounts are a maximum of 4 percent of the amounts shown on this form).

	NON-AD VALOREM ASSESSMENTS			
LEVYING AUTHORITY	PURPOSE OF ASSESSMENT HEARING DATE, TIME, LOCATION, CONTACT	UNITS	RATE	ASSESSMENT
			_	
TOTAL ASSESSM	ENTS		_	0.00

## **EXPLANATION OF 'TAXING AUTHORITY TAX INFORMATION' SECTION**

#### **COLUMN 1 - "PRIOR TAXABLE VALUE"**

This column shows the prior assessed value less all applicable exemptions used in the calculation of taxes for that specific taxing authority.

## COLUMNS 2 & 3 - "YOUR FINAL TAX RATE AND TAXES LAST YEAR"

These columns show the tax rate and taxes that applied last year to your property. These amounts were based on budgets adopted last year and your property's previous taxable value.

## COLUMN 4 - "CURRENT TAXABLE VALUE"

This column shows the current assessed value less all applicable exemptions used in the calculation of taxes for that specific taxing authority. Various taxable values in this column may indicate the impact of Limited Income Senior or the Additional Homestead Exemption. Current year taxable values are as of January 1, 2021.

### COLUMNS 5 & 6 - "YOUR TAX RATE AND TAXES IF NO BUDGET CHANGE IS MADE"

These columns show what your tax rate and taxes will be IF EACH TAXING AUTHORITY MAKES NO CHANGE TO ITS PROPERTY TAX LEVY. These amounts are based on last year's budgets and your current assessment.

## COLUMNS 7 & 8 - "YOUR TAX RATE AND TAXES IF PROPOSED BUDGET CHANGE IS MADE"

These columns show what your tax rate and taxes will be this year under the BUDGET ACTUALLY PROPOSED by each taxing authority. The proposal is NOT final and may be amended at the public hearings shown at the top of this notice. The difference between columns 6 and 8 is the tax change proposed by each local taxing authority and is NOT the result of higher assessments.

## EXPLANATION OF 'PROPERTY APPRAISER VALUE INFORMATION' SECTION

MARKET (JUST) VALUE: The most probable sale price for a property in a competitive, open market involving a willing buyer and a willing seller.

ASSESSED VALUE: The value of your property after any "assessment reductions" have been applied. This value may also reflect an agricultural classification. If "assessment reductions" are applied or an agricultural classification is granted, the assessed value may be different for School versus Non-School taxing authorities and for the purpose of calculating tax levies.

ASSESSMENT REDUCTION: Properties can receive an assessment reduction for a number of reasons including the Save Our Homes Benefit and the 10% non-homestead property assessment limitation. Agricultural Classification is not an assessment reduction. It is an assessment determined per Florida Statute 193.461.

EXEMPTIONS: Any exemption that impacts your property is listed in this section along with its corresponding exemption value. Specific dollar or percentage reductions in assessed value may be applicable to a property based upon certain qualifications of the property owner. In some cases, an exemption's value may vary depending on the taxing authority. The tax impact of an exemption value may also vary for the same taxing authority, depending on the levy (i.e. operating millage vs. debt service millage).

\*REAL ESTATE \*
312 SOUTH BAY ST
11 19 26 0100 083 00300
EUSTIS PB 1 PG 79 LOTS 3, 4 BLK 83, AND THE NORTH 23
FEET OF LOT 5 BLK 83 ORB



AK NUMBER 1759684

NEACE MIKE & TINA
PO BOX 1226
ALTOONA FL 32702-1226

## իրկիիկորիդյուննիլիսպնիկիննկիսպնումնե

## 2021

NOTICE OF PROPOSED
PROPERTY TAXES
AND
PROPOSED OR ADOPTED
NON-AD VALOREM ASSESSMENTS

# DO NOT PAY THIS IS NOT A BILL

\*SEE REVERSE SIDE FOR NON-AD VALOREM ASSESSMENTS AND EXPLANATIONS OF THE COLUMNS BELOW.

For more information concerning this notice, please visit our website at www.lcpafl.org.

	TAXING AUTHORITY TAX INFORMATION							
TAXING AUTHORITY 000E	PRIOR 2020 TAXABLE VALUE		INAL TAX RATE XES LAST YEAR 000E	CURRENT 2021 TAXABLE VALUE	YOUR TAX RATE AND TAXES THIS YEAR IF NO BUDGET CHANGE IS MADE		YOUR TAX RATE AND TAXES THIS YEAR IF PROPOSED BUDGET CHANGE IS MADE	
	COLUMN 1	COLUMN 2 RATE	COLUMN 3 TAXES	COLUMN 4	COLUMN 5 RATE	COLUMN 6 TAXES	COLUMN 7 RATE	COLUMN 8 TAXES
Lake County BCC General Fund	109,205	5.0327	549.60	119,386	4.8351	577.24	5.0529	603.25
Lake County MSTU Ambulance	109,205	0.4629	50.55	119,386	0.4447	53.09	0.4629	55.26
Public Schools								
By State Law	119,489	3.7010	442.23	119,386	3.5371	422.28	3.5940	429.07
By Local Board	119,489	2.9980	358.23	119,386	2.8652	342.06	2.9980	357.92
City of Eustis	109,205	7.5810	827.88	119,386	7.1548	854.18	7.5810	905.07
Water Management District St Johns Water Mgt Dist	109,205	0.2287	24.98	119,386	0.2189	26.13	0.2287	27.30
Voter Approved Debt Payments Lake County BCC	109,205	0.1100	12.01	119,386	0.0918	10.96	0.0918	10.96
Independent Special Districts								
Lake County Water Authority	109,205	0.3368	36.78	119,386	0.3229	38.55	0.3229	38.55
North Lake Hospital Dist	109,205	0.8950	97.74	119,386	0.8550	102.08	1.0000	119.39
TOTAL AD VALOR	EM PROPERT	YTAXES	2,400.00			2,426.57		2,546.77

	PROPERTY APPRAISER VALUE INFORMATION					
	MARKET ASSESSED VALUE APPLIES TO SCHOOL MILLAGE ASSESSED VALUE APPLIES TO NON-SCHOOL MILLAGE					
PRIOR YEAR 2020	119,489	119,489	109,205			
CURRENT YEAR 2021	119,386	119,386	119,386			

ASSESSMENT REDUCTIONS	APPLIES TO	PRIOR VALUE 2020	CURRENT VALUE 2021
SAVE OUR HOMES	ALL TAXES	0	0
NON-HOMESTEAD 10% CAP	NON-SCHOOL TAXES	10,284	0
AGRICULTURAL CLASSIFICATION	ALL TAXES	0	0
OTHER	ALL TAXES	0	0
EXEMPTIONS	APPLIES TO	PRIOR VALUE 2020	CURRENT VALUE 2021
FIRST HOMESTEAD	ALL TAXES	0	0
ADDITIONAL HOMESTEAD	NON-SCHOOL TAXES	0	0
LIMITED INCOME SENIOR	COUNTY TAXES	0	0
LIMITED INCOME SENIOR	CITY TAXES	0	0
OTHER	ALL TAXES	0	0

If you feel the market value of the property is inaccurate or does not reflect fair market value as of January 1, 2021 or if you are entitled to an exemption or classification that is not reflected, please contact the

# Lake County Property Appraiser's Office at: 320 W. Main St., Suite A Tavares, FL 32778-3831 (352) 253-2150

If the Property Appraiser's Office is unable to resolve the matter as to the market value, classification, or an exemption, you may file a petition for adjustment with the Value Adjustment Board. Petition forms are available from the County Property Appraiser at <a href="https://www.lcpafl.org">www.lcpafl.org</a> and must be filed on or before:

TAXING AUTHORITY HEARING INFORMATION					
TAXING AUTHORITY	PUBLIC HEARING DATE, LOCATION AND TIME				
Lake County BCC General Fund Lake County MSTU Ambulance Public Schools City of Eustis St Johns Water Mgt Dist Lake County BCC Lake County Water Authority North Lake Hospital Dist	September 14, 2021 5:05 PM       BCC Chambers, 315 W Main St       Tavares, FL 32778         September 14, 2021 5:05 PM       BCC Chambers, 315 W Main St       Tavares, FL 32778         September 13, 2021 5:05 PM       Board Rm, 201 W Burleigh Blvd       Tavares, FL 32778         September 9, 2021 6:00 PM       City Hall, 10 N Grove St       Eustis, FL 32726         September 14, 2021 5:05 PM       Hwy 100 West, 4049 Reid St       Palatka, FL 32177         September 14, 2021 5:05 PM       BCC Chambers, 315 W Main St       Tavares, FL 32778         September 8, 2021 5:05 PM       BCC Chambers, 315 W Main St       Tavares, FL 32778         September 9, 2021 5:30 PM       BCC Chambers, 315 W Main St       Tavares, FL 32778				

YOUR FINAL TAX BILL MAY CONTAIN NON-AD VALOREM ASSESSMENTS WHICH MAY NOT BE REFLECTED ON THIS NOTICE SUCH AS ASSESSMENTS FOR ROADS, FIRE, GARBAGE, LIGHTING, DRAINAGE, WATER, SEWAGE, OR OTHER GOVERNMENTAL SERVICES AND FACILITIES WHICH MAY BE LEVIED BY YOUR COUNTY, CITY, SPECIAL DISTRICTS OR OTHER TAXING AUTHORITY.

NOTE: Non-ad valorem assessments are placed on this notice at the request of the respective local governing boards. Your tax collector will be including them on the November tax notice. For details on particular non-ad valorem assessments contact the levying local governing boards.

NOTE: Amounts shown on this form do not reflect early payment discounts you may have received or may be eligible to receive. (Discounts are a maximum of 4 percent of the amounts shown on this form).

	NON-AD VALOREM ASSESSMENTS			
LEVYING AUTHORITY	PURPOSE OF ASSESSMENT HEARING DATE, TIME, LOCATION, CONTACT	UNITS	RATE	ASSESSMENT
			_	
TOTAL ASSESSM	ENTS		_	0.00

## **EXPLANATION OF 'TAXING AUTHORITY TAX INFORMATION' SECTION**

#### **COLUMN 1 - "PRIOR TAXABLE VALUE"**

This column shows the prior assessed value less all applicable exemptions used in the calculation of taxes for that specific taxing authority.

## COLUMNS 2 & 3 - "YOUR FINAL TAX RATE AND TAXES LAST YEAR"

These columns show the tax rate and taxes that applied last year to your property. These amounts were based on budgets adopted last year and your property's previous taxable value.

## COLUMN 4 - "CURRENT TAXABLE VALUE"

This column shows the current assessed value less all applicable exemptions used in the calculation of taxes for that specific taxing authority. Various taxable values in this column may indicate the impact of Limited Income Senior or the Additional Homestead Exemption. Current year taxable values are as of January 1, 2021.

### COLUMNS 5 & 6 - "YOUR TAX RATE AND TAXES IF NO BUDGET CHANGE IS MADE"

These columns show what your tax rate and taxes will be IF EACH TAXING AUTHORITY MAKES NO CHANGE TO ITS PROPERTY TAX LEVY. These amounts are based on last year's budgets and your current assessment.

## COLUMNS 7 & 8 - "YOUR TAX RATE AND TAXES IF PROPOSED BUDGET CHANGE IS MADE"

These columns show what your tax rate and taxes will be this year under the BUDGET ACTUALLY PROPOSED by each taxing authority. The proposal is NOT final and may be amended at the public hearings shown at the top of this notice. The difference between columns 6 and 8 is the tax change proposed by each local taxing authority and is NOT the result of higher assessments.

## EXPLANATION OF 'PROPERTY APPRAISER VALUE INFORMATION' SECTION

MARKET (JUST) VALUE: The most probable sale price for a property in a competitive, open market involving a willing buyer and a willing seller.

ASSESSED VALUE: The value of your property after any "assessment reductions" have been applied. This value may also reflect an agricultural classification. If "assessment reductions" are applied or an agricultural classification is granted, the assessed value may be different for School versus Non-School taxing authorities and for the purpose of calculating tax levies.

ASSESSMENT REDUCTION: Properties can receive an assessment reduction for a number of reasons including the Save Our Homes Benefit and the 10% non-homestead property assessment limitation. Agricultural Classification is not an assessment reduction. It is an assessment determined per Florida Statute 193.461.

EXEMPTIONS: Any exemption that impacts your property is listed in this section along with its corresponding exemption value. Specific dollar or percentage reductions in assessed value may be applicable to a property based upon certain qualifications of the property owner. In some cases, an exemption's value may vary depending on the taxing authority. The tax impact of an exemption value may also vary for the same taxing authority, depending on the levy (i.e. operating millage vs. debt service millage).

\*REAL ESTATE \*
1250 MOUNT HOMER RD
22 19 26 0001 000 00401
THE NORTH 261 FEET OF THE EAST 1/2 OF TH E WEST 1/2
OF THE NORTHWEST 1/4 OF THE N

NOTICE OF PROPOSED
PROPERTY TAXES
AND

2021

PROPOSED OR ADOPTED NON-AD VALOREM ASSESSMENTS

# DO NOT PAY THIS IS NOT A BILL

\*SEE REVERSE SIDE FOR NON-AD VALOREM ASSESSMENTS AND EXPLANATIONS OF THE COLUMNS BELOW.

For more information concerning this notice, please visit our website at www.lcpafl.org.



AK NUMBER 1390915
GOLDEN TRIANGLE STORAGE INC
1216 MOUNT HOMER RD
EUSTIS FL 32726-6258

# լինյներհիկիկնությունիկունութիսանինանիներդուիկ

	TAXING AUTHORITY TAX INFORMATION							
TAXING AUTHORITY 000E	PRIOR 2020 TAXABLE VALUE		NAL TAX RATE KES LAST YEAR 000E	CURRENT 2021 TAXABLE VALUE	TH IF N	RATE AND TAXES HIS YEAR O BUDGET GE IS MADE	IF PROP	RATE AND TAXES HIS YEAR OSED BUDGET IGE IS MADE
	COLUMN 1	COLUMN 2 RATE	COLUMN 3 TAXES	COLUMN 4	COLUMN 5 RATE	COLUMN 6 TAXES	COLUMN 7 RATE	COLUMN 8 TAXES
Lake County BCC General Fund	1,951,784	5.0327	9,822.74	2,146,962	4.8351	10,380.78	5.0529	10,848.38
Lake County MSTU Ambulance	1,951,784	0.4629	903.48	2,146,962	0.4447	954.75	0.4629	993.83
Public Schools								
By State Law	2,227,025	3.7010	8.242.22	2,499,395	3.5371	8.840.61	3.5940	8,982.83
By Local Board	2,227,025	2.9980	6,676.62	2,499,395	2.8652	7,161.27	2.9980	7,493.19
City of Eustis	1,951,784	7.5810	14,796.47	2,146,962	7.1548	15,361.08	7.5810	16,276.12
Water Management District								
St Johns Water Mgt Dist	1,951,784	0.2287	446.37	2,146,962	0.2189	469.97	0.2287	491.01
Voter Approved Debt Payments								
Lake County BCC	1,951,784	0.1100	214.70	2,146,962	0.0918	197.09	0.0918	197.09
Independent Special Districts								
Lake County Water Authority	1,951,784	0.3368	657.36	2,146,962	0.3229	693.25	0.3229	693.25
North Lake Hospital Dist	1,951,784	0.8950	1,746.85	2,146,962	0.8550	1,835.65	1.0000	2,146.96
TOTAL AD VALOR	EM PROPERT	Y TAXES	43,506.81			45,894.45		48,122.66

PROPERTY APPRAISER VALUE INFORMATION							
	MARKET ASSESSED VALUE ASSESSED VALUE VALUE APPLIES TO SCHOOL MILLAGE APPLIES TO NON-SCHOOL MILLAGE						
PRIOR YEAR 2020	2,227,025	2,227,025	1,951,784				
CURRENT YEAR 2021	2,499,395	2,499,395	2,146,962				

ASSESSMENT REDUCTIONS	APPLIES TO	PRIOR VALUE 2020	CURRENT VALUE 2021
SAVE OUR HOMES	ALL TAXES	0	0
NON-HOMESTEAD 10% CAP	NON-SCHOOL TAXES	275,241	352,433
AGRICULTURAL CLASSIFICATION	ALL TAXES	0	0
OTHER	ALL TAXES	0	0
EXEMPTIONS	APPLIES TO	PRIOR VALUE 2020	CURRENT VALUE 2021
FIRST HOMESTEAD	ALL TAXES	0	0
ADDITIONAL HOMESTEAD	NON-SCHOOL TAXES	0	0
LIMITED INCOME SENIOR	COUNTY TAXES	0	0
LIMITED INCOME SENIOR	CITY TAXES	0	0
OTHER	ALL TAXES	0	0

If you feel the market value of the property is inaccurate or does not reflect fair market value as of January 1, 2021 or if you are entitled to an exemption or classification that is not reflected, please contact the

# Lake County Property Appraiser's Office at: 320 W. Main St., Suite A Tavares, FL 32778-3831 (352) 253-2150

If the Property Appraiser's Office is unable to resolve the matter as to the market value, classification, or an exemption, you may file a petition for adjustment with the Value Adjustment Board. Petition forms are available from the County Property Appraiser at <a href="https://www.lcpafl.org">www.lcpafl.org</a> and must be filed on or before:

TAXING AUTHORITY HEARING INFORMATION						
TAXING AUTHORITY	PUBLIC HEARING DATE, LOCATION AND TIME					
Lake County BCC General Fund Lake County MSTU Ambulance Public Schools City of Eustis St Johns Water Mgt Dist Lake County BCC Lake County Water Authority North Lake Hospital Dist	September 14, 2021 5:05 PM       BCC Chambers, 315 W Main St       Tavares, FL 32778         September 14, 2021 5:05 PM       BCC Chambers, 315 W Main St       Tavares, FL 32778         September 13, 2021 5:05 PM       Board Rm, 201 W Burleigh Blvd       Tavares, FL 32778         September 9, 2021 6:00 PM       City Hall, 10 N Grove St       Eustis, FL 32726         September 14, 2021 5:05 PM       Hwy 100 West, 4049 Reid St       Palatka, FL 32177         September 14, 2021 5:05 PM       BCC Chambers, 315 W Main St       Tavares, FL 32778         September 8, 2021 5:05 PM       BCC Chambers, 315 W Main St       Tavares, FL 32778         September 9, 2021 5:30 PM       BCC Chambers, 315 W Main St       Tavares, FL 32778					

YOUR FINAL TAX BILL MAY CONTAIN NON-AD VALOREM ASSESSMENTS WHICH MAY NOT BE REFLECTED ON THIS NOTICE SUCH AS ASSESSMENTS FOR ROADS, FIRE, GARBAGE, LIGHTING, DRAINAGE, WATER, SEWAGE, OR OTHER GOVERNMENTAL SERVICES AND FACILITIES WHICH MAY BE LEVIED BY YOUR COUNTY, CITY, SPECIAL DISTRICTS OR OTHER TAXING AUTHORITY.

NOTE: Non-ad valorem assessments are placed on this notice at the request of the respective local governing boards. Your tax collector will be including them on the November tax notice. For details on particular non-ad valorem assessments contact the levying local governing boards.

NOTE: Amounts shown on this form do not reflect early payment discounts you may have received or may be eligible to receive. (Discounts are a maximum of 4 percent of the amounts shown on this form).

NON-AD VALOREM ASSESSMENTS							
LEVYING AUTHORITY	PURPOSE OF ASSESSMENT HEARING DATE, TIME, LOCATION, CONTACT	UNITS	RATE	ASSESSMENT			
			_				
TOTAL ASSESSM	ENTS		_	0.00			

## **EXPLANATION OF 'TAXING AUTHORITY TAX INFORMATION' SECTION**

#### **COLUMN 1 - "PRIOR TAXABLE VALUE"**

This column shows the prior assessed value less all applicable exemptions used in the calculation of taxes for that specific taxing authority.

## COLUMNS 2 & 3 - "YOUR FINAL TAX RATE AND TAXES LAST YEAR"

These columns show the tax rate and taxes that applied last year to your property. These amounts were based on budgets adopted last year and your property's previous taxable value.

## COLUMN 4 - "CURRENT TAXABLE VALUE"

This column shows the current assessed value less all applicable exemptions used in the calculation of taxes for that specific taxing authority. Various taxable values in this column may indicate the impact of Limited Income Senior or the Additional Homestead Exemption. Current year taxable values are as of January 1, 2021.

### COLUMNS 5 & 6 - "YOUR TAX RATE AND TAXES IF NO BUDGET CHANGE IS MADE"

These columns show what your tax rate and taxes will be IF EACH TAXING AUTHORITY MAKES NO CHANGE TO ITS PROPERTY TAX LEVY. These amounts are based on last year's budgets and your current assessment.

## COLUMNS 7 & 8 - "YOUR TAX RATE AND TAXES IF PROPOSED BUDGET CHANGE IS MADE"

These columns show what your tax rate and taxes will be this year under the BUDGET ACTUALLY PROPOSED by each taxing authority. The proposal is NOT final and may be amended at the public hearings shown at the top of this notice. The difference between columns 6 and 8 is the tax change proposed by each local taxing authority and is NOT the result of higher assessments.

## EXPLANATION OF 'PROPERTY APPRAISER VALUE INFORMATION' SECTION

MARKET (JUST) VALUE: The most probable sale price for a property in a competitive, open market involving a willing buyer and a willing seller.

ASSESSED VALUE: The value of your property after any "assessment reductions" have been applied. This value may also reflect an agricultural classification. If "assessment reductions" are applied or an agricultural classification is granted, the assessed value may be different for School versus Non-School taxing authorities and for the purpose of calculating tax levies.

ASSESSMENT REDUCTION: Properties can receive an assessment reduction for a number of reasons including the Save Our Homes Benefit and the 10% non-homestead property assessment limitation. Agricultural Classification is not an assessment reduction. It is an assessment determined per Florida Statute 193.461.

EXEMPTIONS: Any exemption that impacts your property is listed in this section along with its corresponding exemption value. Specific dollar or percentage reductions in assessed value may be applicable to a property based upon certain qualifications of the property owner. In some cases, an exemption's value may vary depending on the taxing authority. The tax impact of an exemption value may also vary for the same taxing authority, depending on the levy (i.e. operating millage vs. debt service millage).

\*REAL ESTATE \*
27 SOUTH DEWEY ST
11 19 26 0100 063 00900
EUSTIS S 80 FT OF LOTS 9, 10, 11, S 80 F T OF W 11 FT OF
LOT 12 BLK 63 PB 1 PG 79



AK NUMBER 1631009

ASBATE GEORGE M

100 E HAZZARD AVE

EUSTIS FL 32726-3433

## Ալիիլիիլիներենիրիինինիրդանենակրիլիվաիկիկին

## 2021

NOTICE OF PROPOSED
PROPERTY TAXES
AND
PROPOSED OR ADOPTED
NON-AD VALOREM ASSESSMENTS

# DO NOT PAY THIS IS NOT A BILL

\*SEE REVERSE SIDE FOR NON-AD VALOREM ASSESSMENTS AND EXPLANATIONS OF THE COLUMNS BELOW.

For more information concerning this notice, please visit our website at www.lcpafl.org.

	TAXING AUTHORITY TAX INFORMATION							
TAXING AUTHORITY 00E1	PRIOR 2020 TAXABLE VALUE		INAL TAX RATE XES LAST YEAR 00E1	CURRENT 2021 TAXABLE VALUE	TH IF N	RATE AND TAXES IIS YEAR O BUDGET GE IS MADE	IF PROP	RATE AND TAXES HIS YEAR OSED BUDGET IGE IS MADE
	COLUMN 1	COLUMN 2 RATE	COLUMN 3 TAXES	COLUMN 4	COLUMN 5 RATE	COLUMN 6 TAXES	COLUMN 7 RATE	COLUMN 8 TAXES
Lake County BCC General Fund	73,793	5.0327	371.38	81,172	4.8351	392.47	5.0529	410.15
Lake County MSTU Ambulance	73,793	0.4629	34.16	81,172	0.4447	36.10	0.4629	37.57
Public Schools								
By State Law	87,662	3.7010	324.44	87,776	3.5371	310.47	3.5940	315.47
By Local Board	87,662	2.9980	262.81	87,776	2.8652	251.50	2.9980	263.15
City of Eustis	73,793	7.5810	559.42	81,172	7.1548	580.77	7.5810	615.36
Water Management District St Johns Water Mgt Dist	73,793	0.2287	16.88	81,172	0.2189	17.77	0.2287	18.56
Voter Approved Debt Payments Lake County BCC	73,793	0.1100	8.12	81,172	0.0918	7.45	0.0918	7.45
Independent Special Districts								
Lake County Water Authority	73,793	0.3368	24.85	81,172	0.3229	26.21	0.3229	26.21
North Lake Hospital Dist	73,793	0.8950	66.04	81,172	0.8550	69.40	1.0000	81.17
TOTAL AD VALOR	EM PROPERT	Y TAXES	1,668.10			1,692.14		1,775.09

PROPERTY APPRAISER VALUE INFORMATION							
	MARKET ASSESSED VALUE APPLIES TO SCHOOL MILLAGE ASSESSED VALUE APPLIES TO NON-SCHOOL MILLAGE						
PRIOR YEAR 2020	87,662	87,662	73,793				
CURRENT YEAR 2021	87,776	87,776	81,172				

ASSESSMENT REDUCTIONS	APPLIES TO	PRIOR VALUE 2020	CURRENT VALUE 2021
SAVE OUR HOMES	ALL TAXES	0	0
NON-HOMESTEAD 10% CAP	NON-SCHOOL TAXES	13,869	6,604
AGRICULTURAL CLASSIFICATION	ALL TAXES	0	0
OTHER	ALL TAXES	0	0
EXEMPTIONS	APPLIES TO	PRIOR VALUE 2020	CURRENT VALUE 2021
FIRST HOMESTEAD	ALL TAXES	0	0
ADDITIONAL HOMESTEAD	NON-SCHOOL TAXES	0	0
LIMITED INCOME SENIOR	COUNTY TAXES	0	0
LIMITED INCOME SENIOR	CITY TAXES	0	0
OTHER	ALL TAXES	0	0

If you feel the market value of the property is inaccurate or does not reflect fair market value as of January 1, 2021 or if you are entitled to an exemption or classification that is not reflected, please contact the

# Lake County Property Appraiser's Office at: 320 W. Main St., Suite A Tavares, FL 32778-3831 (352) 253-2150

If the Property Appraiser's Office is unable to resolve the matter as to the market value, classification, or an exemption, you may file a petition for adjustment with the Value Adjustment Board. Petition forms are available from the County Property Appraiser at <a href="https://www.lcpafl.org">www.lcpafl.org</a> and must be filed on or before:

TAXING AUTHORITY HEARING INFORMATION						
TAXING AUTHORITY	PUBLIC HEARING DATE, LOCATION AND TIME					
Lake County BCC General Fund Lake County MSTU Ambulance Public Schools City of Eustis St Johns Water Mgt Dist Lake County BCC Lake County Water Authority North Lake Hospital Dist	September 14, 2021 5:05 PM       BCC Chambers, 315 W Main St       Tavares, FL 32778         September 14, 2021 5:05 PM       BCC Chambers, 315 W Main St       Tavares, FL 32778         September 13, 2021 5:05 PM       Board Rm, 201 W Burleigh Blvd       Tavares, FL 32778         September 9, 2021 6:00 PM       City Hall, 10 N Grove St       Eustis, FL 32726         September 14, 2021 5:05 PM       Hwy 100 West, 4049 Reid St       Palatka, FL 32177         September 14, 2021 5:05 PM       BCC Chambers, 315 W Main St       Tavares, FL 32778         September 8, 2021 5:05 PM       BCC Chambers, 315 W Main St       Tavares, FL 32778         September 9, 2021 5:30 PM       BCC Chambers, 315 W Main St       Tavares, FL 32778					

YOUR FINAL TAX BILL MAY CONTAIN NON-AD VALOREM ASSESSMENTS WHICH MAY NOT BE REFLECTED ON THIS NOTICE SUCH AS ASSESSMENTS FOR ROADS, FIRE, GARBAGE, LIGHTING, DRAINAGE, WATER, SEWAGE, OR OTHER GOVERNMENTAL SERVICES AND FACILITIES WHICH MAY BE LEVIED BY YOUR COUNTY, CITY, SPECIAL DISTRICTS OR OTHER TAXING AUTHORITY.

NOTE: Non-ad valorem assessments are placed on this notice at the request of the respective local governing boards. Your tax collector will be including them on the November tax notice. For details on particular non-ad valorem assessments contact the levying local governing boards.

NOTE: Amounts shown on this form do not reflect early payment discounts you may have received or may be eligible to receive. (Discounts are a maximum of 4 percent of the amounts shown on this form).

NON-AD VALOREM ASSESSMENTS							
LEVYING AUTHORITY	PURPOSE OF ASSESSMENT HEARING DATE, TIME, LOCATION, CONTACT	UNITS	RATE	ASSESSMENT			
			_				
TOTAL ASSESSM	ENTS		_	0.00			

## **EXPLANATION OF 'TAXING AUTHORITY TAX INFORMATION' SECTION**

#### **COLUMN 1 - "PRIOR TAXABLE VALUE"**

This column shows the prior assessed value less all applicable exemptions used in the calculation of taxes for that specific taxing authority.

## COLUMNS 2 & 3 - "YOUR FINAL TAX RATE AND TAXES LAST YEAR"

These columns show the tax rate and taxes that applied last year to your property. These amounts were based on budgets adopted last year and your property's previous taxable value.

## COLUMN 4 - "CURRENT TAXABLE VALUE"

This column shows the current assessed value less all applicable exemptions used in the calculation of taxes for that specific taxing authority. Various taxable values in this column may indicate the impact of Limited Income Senior or the Additional Homestead Exemption. Current year taxable values are as of January 1, 2021.

### COLUMNS 5 & 6 - "YOUR TAX RATE AND TAXES IF NO BUDGET CHANGE IS MADE"

These columns show what your tax rate and taxes will be IF EACH TAXING AUTHORITY MAKES NO CHANGE TO ITS PROPERTY TAX LEVY. These amounts are based on last year's budgets and your current assessment.

## COLUMNS 7 & 8 - "YOUR TAX RATE AND TAXES IF PROPOSED BUDGET CHANGE IS MADE"

These columns show what your tax rate and taxes will be this year under the BUDGET ACTUALLY PROPOSED by each taxing authority. The proposal is NOT final and may be amended at the public hearings shown at the top of this notice. The difference between columns 6 and 8 is the tax change proposed by each local taxing authority and is NOT the result of higher assessments.

## EXPLANATION OF 'PROPERTY APPRAISER VALUE INFORMATION' SECTION

MARKET (JUST) VALUE: The most probable sale price for a property in a competitive, open market involving a willing buyer and a willing seller.

ASSESSED VALUE: The value of your property after any "assessment reductions" have been applied. This value may also reflect an agricultural classification. If "assessment reductions" are applied or an agricultural classification is granted, the assessed value may be different for School versus Non-School taxing authorities and for the purpose of calculating tax levies.

ASSESSMENT REDUCTION: Properties can receive an assessment reduction for a number of reasons including the Save Our Homes Benefit and the 10% non-homestead property assessment limitation. Agricultural Classification is not an assessment reduction. It is an assessment determined per Florida Statute 193.461.

EXEMPTIONS: Any exemption that impacts your property is listed in this section along with its corresponding exemption value. Specific dollar or percentage reductions in assessed value may be applicable to a property based upon certain qualifications of the property owner. In some cases, an exemption's value may vary depending on the taxing authority. The tax impact of an exemption value may also vary for the same taxing authority, depending on the levy (i.e. operating millage vs. debt service millage).

\*REAL ESTATE \*
16205 STATE ROAD 19
12 22 24 0004 000 01700
E 500 FT OF S 2450 FT OF SE 1/4--LESS SR 19 & LESS FROM SW COR OF SEC RUN S 89-2

67612) 48544 MOSELL AK NUMBER 3827163 UNITED SOUTHERN BANK C/O POTTER CLEMENT LOWNDES 2701 S BAY ST EUSTIS FL 32726-6501

## |Արդ|Արևերդ|Աստիսերդուներ||ընդուկու|երկի

## 2021

NOTICE OF PROPOSED
PROPERTY TAXES
AND
PROPOSED OR ADOPTED
NON-AD VALOREM ASSESSMENTS

# DO NOT PAY THIS IS NOT A BILL

\*SEE REVERSE SIDE FOR NON-AD VALOREM ASSESSMENTS AND EXPLANATIONS OF THE COLUMNS BELOW.

For more information concerning this notice, please visit our website at www.lcpafl.org.

	TAXING AUTHORITY TAX INFORMATION							
TAXING AUTHORITY 00GR	PRIOR 2020 TAXABLE VALUE		INAL TAX RATE XES LAST YEAR 00GR	CURRENT 2021 TAXABLE VALUE	TI IF N	RATE AND TAXES IIS YEAR O BUDGET GE IS MADE	TI IF PROP	RATE AND TAXES HIS YEAR OSED BUDGET IGE IS MADE
	COLUMN 1	COLUMN 2 RATE	COLUMN 3 TAXES	COLUMN 4	COLUMN 5 RATE	COLUMN 6 TAXES	COLUMN 7 RATE	COLUMN 8 TAXES
Lake County BCC General Fund Lake County MSTU Ambulance	107,901 107,901	5.0327 0.4629	543.03 49.95	118,691 118,691	4.8351 0.4447	573.88 52.78	5.0529 0.4629	599.73 54.94
Public Schools By State Law By Local Board	182,519 182,519	3.7010 2.9980	675.50 547.19	182,519 182,519	3.5371 2.8652	645.59 522.95	3.5940 2.9980	655.97 547.19
City of Groveland	107,901	5.2000	561.09	118,691	5.0368	597.82	5.2000	617.19
Water Management District St Johns Water Mgt Dist	107,901	0.2287	24.68	118,691	0.2189	25.98	0.2287	27.14
Voter Approved Debt Payments Lake County BCC	107,901	0.1100	11.87	118,691	0.0918	10.90	0.0918	10.90
Independent Special Districts  Lake County Water Authority	107,901	0.3368	36.34	118,691	0.3229	38.33	0.3229	38.33
TOTAL AD VALOR	EM PROPERT	Y TAXES	2,449.65			2,468.23		2,551.39

PROPERTY APPRAISER VALUE INFORMATION								
	MARKET VALUE  ASSESSED VALUE APPLIES TO SCHOOL MILLAGE  ASSESSED VALUE APPLIES TO NON-SCHOOL MILLAGE							
PRIOR YEAR 2020	182,519	182,519	107,901					
CURRENT YEAR 2021	182,519	182,519	118,691					

ASSESSMENT REDUCTIONS	APPLIES TO	PRIOR VALUE 2020	CURRENT VALUE 2021
SAVE OUR HOMES	ALL TAXES	0	0
NON-HOMESTEAD 10% CAP	NON-SCHOOL TAXES	74,618	63,828
AGRICULTURAL CLASSIFICATION	ALL TAXES	0	0
OTHER	ALL TAXES	0	0
EXEMPTIONS	APPLIES TO	PRIOR VALUE 2020	CURRENT VALUE 2021
FIRST HOMESTEAD	ALL TAXES	0	0
ADDITIONAL HOMESTEAD	NON-SCHOOL TAXES	0	0
LIMITED INCOME SENIOR	COUNTY TAXES	0	0
LIMITED INCOME SENIOR	CITY TAXES	0	0
OTHER	ALL TAXES	0	0

If you feel the market value of the property is inaccurate or does not reflect fair market value as of January 1, 2021 or if you are entitled to an exemption or classification that is not reflected, please contact the

# Lake County Property Appraiser's Office at: 320 W. Main St., Suite A Tavares, FL 32778-3831 (352) 253-2150

If the Property Appraiser's Office is unable to resolve the matter as to the market value, classification, or an exemption, you may file a petition for adjustment with the Value Adjustment Board. Petition forms are available from the County Property Appraiser at <a href="https://www.lcpafl.org">www.lcpafl.org</a> and must be filed on or before:

	TAXING AUTHORITY HEARING INFORMATION			
TAXING AUTHORITY	PUBLIC HEARING DATE, LOCATION AND TIME			
Lake County BCC General Fund Lake County MSTU Ambulance Public Schools City of Groveland St Johns Water Mgt Dist Lake County BCC Lake County Water Authority	September 14, 2021 5:05 PM       BCC Chambers, 315 W Main St       Tavares, FL 32778         September 14, 2021 5:05 PM       BCC Chambers, 315 W Main St       Tavares, FL 32778         September 13, 2021 5:05 PM       Board Rm, 201 W Burleigh Blvd       Tavares, FL 32778         September 7, 2021 6:30 PM       Puryear Bldg, 243 S Lake Ave       Groveland, FL 34736         September 14, 2021 5:05 PM       Hwy 100 West, 4049 Reid St       Palatka, FL 32177         September 14, 2021 5:05 PM       BCC Chambers, 315 W Main St       Tavares, FL 32778         September 8, 2021 5:05 PM       BCC Chambers, 315 W Main St       Tavares, FL 32778			

YOUR FINAL TAX BILL MAY CONTAIN NON-AD VALOREM ASSESSMENTS WHICH MAY NOT BE REFLECTED ON THIS NOTICE SUCH AS ASSESSMENTS FOR ROADS, FIRE, GARBAGE, LIGHTING, DRAINAGE, WATER, SEWAGE, OR OTHER GOVERNMENTAL SERVICES AND FACILITIES WHICH MAY BE LEVIED BY YOUR COUNTY, CITY, SPECIAL DISTRICTS OR OTHER TAXING AUTHORITY.

NOTE: Non-ad valorem assessments are placed on this notice at the request of the respective local governing boards. Your tax collector will be including them on the November tax notice. For details on particular non-ad valorem assessments contact the levying local governing boards.

NOTE: Amounts shown on this form do not reflect early payment discounts you may have received or may be eligible to receive. (Discounts are a maximum of 4 percent of the amounts shown on this form).

	NON-AD VALOREM ASSESSMENTS			
LEVYING AUTHORITY	PURPOSE OF ASSESSMENT HEARING DATE, TIME, LOCATION, CONTACT	UNITS	RATE	ASSESSMENT
TOTAL ASSESSMI	ENTS			0.00

## **EXPLANATION OF 'TAXING AUTHORITY TAX INFORMATION' SECTION**

#### **COLUMN 1 - "PRIOR TAXABLE VALUE"**

This column shows the prior assessed value less all applicable exemptions used in the calculation of taxes for that specific taxing authority.

## COLUMNS 2 & 3 - "YOUR FINAL TAX RATE AND TAXES LAST YEAR"

These columns show the tax rate and taxes that applied last year to your property. These amounts were based on budgets adopted last year and your property's previous taxable value.

## COLUMN 4 - "CURRENT TAXABLE VALUE"

This column shows the current assessed value less all applicable exemptions used in the calculation of taxes for that specific taxing authority. Various taxable values in this column may indicate the impact of Limited Income Senior or the Additional Homestead Exemption. Current year taxable values are as of January 1, 2021.

### COLUMNS 5 & 6 - "YOUR TAX RATE AND TAXES IF NO BUDGET CHANGE IS MADE"

These columns show what your tax rate and taxes will be IF EACH TAXING AUTHORITY MAKES NO CHANGE TO ITS PROPERTY TAX LEVY. These amounts are based on last year's budgets and your current assessment.

## COLUMNS 7 & 8 - "YOUR TAX RATE AND TAXES IF PROPOSED BUDGET CHANGE IS MADE"

These columns show what your tax rate and taxes will be this year under the BUDGET ACTUALLY PROPOSED by each taxing authority. The proposal is NOT final and may be amended at the public hearings shown at the top of this notice. The difference between columns 6 and 8 is the tax change proposed by each local taxing authority and is NOT the result of higher assessments.

## EXPLANATION OF 'PROPERTY APPRAISER VALUE INFORMATION' SECTION

MARKET (JUST) VALUE: The most probable sale price for a property in a competitive, open market involving a willing buyer and a willing seller.

ASSESSED VALUE: The value of your property after any "assessment reductions" have been applied. This value may also reflect an agricultural classification. If "assessment reductions" are applied or an agricultural classification is granted, the assessed value may be different for School versus Non-School taxing authorities and for the purpose of calculating tax levies.

ASSESSMENT REDUCTION: Properties can receive an assessment reduction for a number of reasons including the Save Our Homes Benefit and the 10% non-homestead property assessment limitation. Agricultural Classification is not an assessment reduction. It is an assessment determined per Florida Statute 193.461.

EXEMPTIONS: Any exemption that impacts your property is listed in this section along with its corresponding exemption value. Specific dollar or percentage reductions in assessed value may be applicable to a property based upon certain qualifications of the property owner. In some cases, an exemption's value may vary depending on the taxing authority. The tax impact of an exemption value may also vary for the same taxing authority, depending on the levy (i.e. operating millage vs. debt service millage).

\*REAL ESTATE \*
490 WEST BURLEIGH BLVD
29 19 26 0700 000 00000
TAVARES, LAKEWOOD PARK PB 10 PG 1 BEG AT
INTERSECTION OF CENTERLINE OF ASHLAND P

AK NUMBER 1378117

JRPR HOLDINGS LLC
1541 SUNSET CIR
MOUNT DORA FL 32757-9531

|ՍԻՐԱՈՒՄԻՐԻ ԻՐԻՐԻ ԱՄԵՐԻ ԱՐԵՐԻ ԱՐԵՐԻ

## 2021

NOTICE OF PROPOSED
PROPERTY TAXES
AND
PROPOSED OR ADOPTED
NON-AD VALOREM ASSESSMENTS

# DO NOT PAY THIS IS NOT A BILL

\*SEE REVERSE SIDE FOR NON-AD VALOREM ASSESSMENTS AND EXPLANATIONS OF THE COLUMNS BELOW.

For more information concerning this notice, please visit our website at www.lcpafl.org.

	TAXING AUTHORITY TAX INFORMATION							
TAXING AUTHORITY 000T	PRIOR 2020 TAXABLE VALUE		YOUR FINAL TAX RATE CURRENT 2021 THIS YEAR AND TAXES LAST YEAR TAXABLE VALUE IF NO BUDGET IF		THIS YEAR TAXABLE VALUE IF NO BUDGET		IF PROP	RATE AND TAXES HIS YEAR OSED BUDGET IGE IS MADE
	COLUMN 1	COLUMN 2 RATE	COLUMN 3 TAXES	COLUMN 4	COLUMN 5 RATE	COLUMN 6 TAXES	COLUMN 7 RATE	COLUMN 8 TAXES
Lake County BCC General Fund	292,111	5.0327	1,470.11	304,113	4.8351	1,470.42	5.0529	1,536.65
Lake County MSTU Ambulance	292,111	0.4629	135.22	304,113	0.4447	135.24	0.4629	140.77
Public Schools	204 442	2 7010	1 105 50	204 442	2 5274	1.075.69	2 5040	1 002 09
By State Law By Local Board	304,113 304.113	3.7010 2.9980	1,125.52 911.73	304,113 304.113	3.5371 2.8652	1,075.68 871.34	3.5940 2.9980	1,092.98 911.73
by Local Board	304,113	2.3300	911.73	304,113	2.0032	071.54	2.3300	311.73
City of Tavares	292,111	6.9000	2,015.57	304,113	6.4948	1,975.15	6.8500	2,083.17
Water Management District								
St Johns Water Mgt Dist	292,111	0.2287	66.81	304,113	0.2189	66.57	0.2287	69.55
Voter Approved Debt Payments								
Lake County BCC	292,111	0.1100	32.13	304,113	0.0918	27.92	0.0918	27.92
City of Tavares	292,111	0.2623	76.62	304,113	0.2391	72.71	0.2391	72.71
Independent Special Districts								
Lake County Water Authority	292,111	0.3368	98.38	304,113	0.3229	98.20	0.3229	98.20
North Lake Hospital Dist	292,111	0.8950	261.44	304,113	0.8550	260.02	1.0000	304.11
TOTAL AD VALOR	EM PROPERT	Y TAXES	6,193.53			6,053.25		6,337.79

PROPERTY APPRAISER VALUE INFORMATION				
			ASSESSED VALUE APPLIES TO NON-SCHOOL MILLAGE	
PRIOR YEAR 2020	304,113	304,113	292,111	
CURRENT YEAR 2021	304,113	304,113	304,113	

ASSESSMENT REDUCTIONS	APPLIES TO	PRIOR VALUE 2020	CURRENT VALUE 2021
SAVE OUR HOMES	ALL TAXES	0	0
NON-HOMESTEAD 10% CAP	NON-SCHOOL TAXES	12,002	0
AGRICULTURAL CLASSIFICATION	ALL TAXES	0	0
OTHER	ALL TAXES	0	0
EXEMPTIONS	APPLIES TO	PRIOR VALUE 2020	CURRENT VALUE 2021
FIRST HOMESTEAD	ALL TAXES	0	0
ADDITIONAL HOMESTEAD	NON-SCHOOL TAXES	0	0
LIMITED INCOME SENIOR	COUNTY TAXES	0	0
LIMITED INCOME SENIOR	CITY TAXES	0	0
OTHER	ALL TAXES	0	0

If you feel the market value of the property is inaccurate or does not reflect fair market value as of January 1, 2021 or if you are entitled to an exemption or classification that is not reflected, please contact the

# Lake County Property Appraiser's Office at: 320 W. Main St., Suite A Tavares, FL 32778-3831 (352) 253-2150

If the Property Appraiser's Office is unable to resolve the matter as to the market value, classification, or an exemption, you may file a petition for adjustment with the Value Adjustment Board. Petition forms are available from the County Property Appraiser at <a href="https://www.lcpafl.org">www.lcpafl.org</a> and must be filed on or before:

	TAXING AUTHORITY HEARING INFORMATION			
TAXING AUTHORITY	PUBLIC HEARING DATE, LOCATION AND TIME			
Lake County BCC General Fund Lake County MSTU Ambulance Public Schools City of Tavares St Johns Water Mgt Dist Lake County BCC City of Tavares Lake County Water Authority North Lake Hospital Dist	September 14, 2021 5:05 PM BCC Chambers, 315 W Main St Tavares Board Rm, 201 W Burleigh Blvd Tavares September 8, 2021 5:05 PM City Hall, 201 E Main St Tavares September 14, 2021 5:05 PM BCC Chambers, 315 W Main St Tavares September 8, 2021 5:05 PM City Hall, 201 E Main St Tavares September 8, 2021 5:05 PM City Hall, 201 E Main St Tavares September 8, 2021 5:05 PM BCC Chambers, 315 W Main St Tavares September 8, 2021 5:05 PM BCC Chambers, 315 W Main St Tavares	5, FL 32778 5, FL 32778 5, FL 32778 6, FL 32778 8, FL 32177 7, FL 32778 8, FL 32778 8, FL 32778 8, FL 32778 8, FL 32778		

YOUR FINAL TAX BILL MAY CONTAIN NON-AD VALOREM ASSESSMENTS WHICH MAY NOT BE REFLECTED ON THIS NOTICE SUCH AS ASSESSMENTS FOR ROADS, FIRE, GARBAGE, LIGHTING, DRAINAGE, WATER, SEWAGE, OR OTHER GOVERNMENTAL SERVICES AND FACILITIES WHICH MAY BE LEVIED BY YOUR COUNTY, CITY, SPECIAL DISTRICTS OR OTHER TAXING AUTHORITY.

NOTE: Non-ad valorem assessments are placed on this notice at the request of the respective local governing boards. Your tax collector will be including them on the November tax notice. For details on particular non-ad valorem assessments contact the levying local governing boards.

NOTE: Amounts shown on this form do not reflect early payment discounts you may have received or may be eligible to receive. (Discounts are a maximum of 4 percent of the amounts shown on this form).

	NON-AD VALOREM ASSESSMENTS			
LEVYING AUTHORITY	PURPOSE OF ASSESSMENT HEARING DATE, TIME, LOCATION, CONTACT	UNITS	RATE	ASSESSMENT
TOTAL ASSESSME	ENTS	<u> </u>	_	0.00

## **EXPLANATION OF 'TAXING AUTHORITY TAX INFORMATION' SECTION**

#### **COLUMN 1 - "PRIOR TAXABLE VALUE"**

This column shows the prior assessed value less all applicable exemptions used in the calculation of taxes for that specific taxing authority.

## COLUMNS 2 & 3 - "YOUR FINAL TAX RATE AND TAXES LAST YEAR"

These columns show the tax rate and taxes that applied last year to your property. These amounts were based on budgets adopted last year and your property's previous taxable value.

## COLUMN 4 - "CURRENT TAXABLE VALUE"

This column shows the current assessed value less all applicable exemptions used in the calculation of taxes for that specific taxing authority. Various taxable values in this column may indicate the impact of Limited Income Senior or the Additional Homestead Exemption. Current year taxable values are as of January 1, 2021.

### COLUMNS 5 & 6 - "YOUR TAX RATE AND TAXES IF NO BUDGET CHANGE IS MADE"

These columns show what your tax rate and taxes will be IF EACH TAXING AUTHORITY MAKES NO CHANGE TO ITS PROPERTY TAX LEVY. These amounts are based on last year's budgets and your current assessment.

## COLUMNS 7 & 8 - "YOUR TAX RATE AND TAXES IF PROPOSED BUDGET CHANGE IS MADE"

These columns show what your tax rate and taxes will be this year under the BUDGET ACTUALLY PROPOSED by each taxing authority. The proposal is NOT final and may be amended at the public hearings shown at the top of this notice. The difference between columns 6 and 8 is the tax change proposed by each local taxing authority and is NOT the result of higher assessments.

## EXPLANATION OF 'PROPERTY APPRAISER VALUE INFORMATION' SECTION

MARKET (JUST) VALUE: The most probable sale price for a property in a competitive, open market involving a willing buyer and a willing seller.

ASSESSED VALUE: The value of your property after any "assessment reductions" have been applied. This value may also reflect an agricultural classification. If "assessment reductions" are applied or an agricultural classification is granted, the assessed value may be different for School versus Non-School taxing authorities and for the purpose of calculating tax levies.

ASSESSMENT REDUCTION: Properties can receive an assessment reduction for a number of reasons including the Save Our Homes Benefit and the 10% non-homestead property assessment limitation. Agricultural Classification is not an assessment reduction. It is an assessment determined per Florida Statute 193.461.

EXEMPTIONS: Any exemption that impacts your property is listed in this section along with its corresponding exemption value. Specific dollar or percentage reductions in assessed value may be applicable to a property based upon certain qualifications of the property owner. In some cases, an exemption's value may vary depending on the taxing authority. The tax impact of an exemption value may also vary for the same taxing authority, depending on the levy (i.e. operating millage vs. debt service millage).

\*REAL ESTATE \*
266 EAST SUNSET ST
24 22 24 1100 141 00500
GROVELAND LOTS 5, 6 BLK 141 PB 2 PG 7 O RB 5757 PG
1463

GROVELAND LOTS 5, 6 BLK 141 PB 2 PG 7 O RE 1463

<sup>∞</sup> <sup>→</sup> AK NUMBER 1522544

MAST INVESTMENTS GROUP LLC PO BOX 622233 OVIEDO FL 32762-2233

## յուիումելՈնինեիցՈՍինկիՍՈՍՈՍՈՒՈՐՈՐՈ

## 2021

NOTICE OF PROPOSED
PROPERTY TAXES
AND
PROPOSED OR ADOPTED
NON-AD VALOREM ASSESSMENTS

# DO NOT PAY THIS IS NOT A BILL

\*SEE REVERSE SIDE FOR NON-AD VALOREM ASSESSMENTS AND EXPLANATIONS OF THE COLUMNS BELOW.

For more information concerning this notice, please visit our website at www.lcpafl.org.

		ΤΑΣ	(ING AUTHOR	ITY TAX INFO	RMATION	I		
TAXING AUTHORITY 00GR	PRIOR 2020 TAXABLE VALUE		TOOK THAL PACTUAL		YOUR TAX RATE AND TAXES THIS YEAR IF NO BUDGET CHANGE IS MADE		IF PROP	RATE AND TAXES HIS YEAR OSED BUDGET IGE IS MADE
	COLUMN 1	COLUMN 2 RATE	COLUMN 3 TAXES	COLUMN 4	COLUMN 5 RATE	COLUMN 6 TAXES	COLUMN 7 RATE	COLUMN 8 TAXES
Lake County BCC General Fund Lake County MSTU Ambulance	49,164 49,164	5.0327 0.4629	247.43 22.76	58,590 58,590	4.8351 0.4447	283.29 26.05	5.0529 0.4629	296.05 27.12
Public Schools By State Law By Local Board	55,108 55,108	3.7010 2.9980	203.95 165.21	65,243 65,243	3.5371 2.8652	230.77 186.93	3.5940 2.9980	234.48 195.60
City of Groveland	49,164	5.2000	255.65	58,590	5.0368	295.11	5.2000	304.67
Water Management District St Johns Water Mgt Dist	49,164	0.2287	11.24	58,590	0.2189	12.83	0.2287	13.40
Voter Approved Debt Payments Lake County BCC	49,164	0.1100	5.41	58,590	0.0918	5.38	0.0918	5.38
Independent Special Districts Lake County Water Authority	49,164	0.3368	16.56	58,590	0.3229	18.92	0.3229	18.92
TOTAL AD VALOR	EM PROPERT	Y TAXES	928.21			1,059.28		1,095.62

PROPERTY APPRAISER VALUE INFORMATION				
			ASSESSED VALUE APPLIES TO NON-SCHOOL MILLAGE	
PRIOR YEAR 2020	55,108	55,108	49,164	
CURRENT YEAR 2021	65,243	65,243	58,590	

ASSESSMENT REDUCTIONS	APPLIES TO	PRIOR VALUE 2020	CURRENT VALUE 2021
SAVE OUR HOMES	ALL TAXES	0	0
NON-HOMESTEAD 10% CAP	NON-SCHOOL TAXES	5,944	6,653
AGRICULTURAL CLASSIFICATION	ALL TAXES	0	0
OTHER	ALL TAXES	0	0
EXEMPTIONS	APPLIES TO	PRIOR VALUE 2020	CURRENT VALUE 2021
FIRST HOMESTEAD	ALL TAXES	0	0
ADDITIONAL HOMESTEAD	NON-SCHOOL TAXES	0	0
LIMITED INCOME SENIOR	COUNTY TAXES	0	0
LIMITED INCOME SENIOR	CITY TAXES	0	0
OTHER	ALL TAXES	0	0

If you feel the market value of the property is inaccurate or does not reflect fair market value as of January 1, 2021 or if you are entitled to an exemption or classification that is not reflected, please contact the

# Lake County Property Appraiser's Office at: 320 W. Main St., Suite A Tavares, FL 32778-3831 (352) 253-2150

If the Property Appraiser's Office is unable to resolve the matter as to the market value, classification, or an exemption, you may file a petition for adjustment with the Value Adjustment Board. Petition forms are available from the County Property Appraiser at <a href="https://www.lcpafl.org">www.lcpafl.org</a> and must be filed on or before:

	TAXING AUTHORITY HEARING INFORMATION			
TAXING AUTHORITY	PUBLIC HEARING DATE, LOCATION AND TIME			
Lake County BCC General Fund Lake County MSTU Ambulance Public Schools City of Groveland St Johns Water Mgt Dist Lake County BCC Lake County Water Authority	September 14, 2021 5:05 PM       BCC Chambers, 315 W Main St       Tavares, FL 32778         September 14, 2021 5:05 PM       BCC Chambers, 315 W Main St       Tavares, FL 32778         September 13, 2021 5:05 PM       Board Rm, 201 W Burleigh Blvd       Tavares, FL 32778         September 7, 2021 6:30 PM       Puryear Bldg, 243 S Lake Ave       Groveland, FL 34736         September 14, 2021 5:05 PM       Hwy 100 West, 4049 Reid St       Palatka, FL 32177         September 14, 2021 5:05 PM       BCC Chambers, 315 W Main St       Tavares, FL 32778         September 8, 2021 5:05 PM       BCC Chambers, 315 W Main St       Tavares, FL 32778			

YOUR FINAL TAX BILL MAY CONTAIN NON-AD VALOREM ASSESSMENTS WHICH MAY NOT BE REFLECTED ON THIS NOTICE SUCH AS ASSESSMENTS FOR ROADS, FIRE, GARBAGE, LIGHTING, DRAINAGE, WATER, SEWAGE, OR OTHER GOVERNMENTAL SERVICES AND FACILITIES WHICH MAY BE LEVIED BY YOUR COUNTY, CITY, SPECIAL DISTRICTS OR OTHER TAXING AUTHORITY.

NOTE: Non-ad valorem assessments are placed on this notice at the request of the respective local governing boards. Your tax collector will be including them on the November tax notice. For details on particular non-ad valorem assessments contact the levying local governing boards.

NOTE: Amounts shown on this form do not reflect early payment discounts you may have received or may be eligible to receive. (Discounts are a maximum of 4 percent of the amounts shown on this form).

	NON-AD VALOREM ASSESSMENTS			
LEVYING AUTHORITY	PURPOSE OF ASSESSMENT HEARING DATE, TIME, LOCATION, CONTACT	UNITS	RATE	ASSESSMENT
TOTAL ASSESSMENTS				0.00

## **EXPLANATION OF 'TAXING AUTHORITY TAX INFORMATION' SECTION**

#### **COLUMN 1 - "PRIOR TAXABLE VALUE"**

This column shows the prior assessed value less all applicable exemptions used in the calculation of taxes for that specific taxing authority.

## COLUMNS 2 & 3 - "YOUR FINAL TAX RATE AND TAXES LAST YEAR"

These columns show the tax rate and taxes that applied last year to your property. These amounts were based on budgets adopted last year and your property's previous taxable value.

## COLUMN 4 - "CURRENT TAXABLE VALUE"

This column shows the current assessed value less all applicable exemptions used in the calculation of taxes for that specific taxing authority. Various taxable values in this column may indicate the impact of Limited Income Senior or the Additional Homestead Exemption. Current year taxable values are as of January 1, 2021.

### COLUMNS 5 & 6 - "YOUR TAX RATE AND TAXES IF NO BUDGET CHANGE IS MADE"

These columns show what your tax rate and taxes will be IF EACH TAXING AUTHORITY MAKES NO CHANGE TO ITS PROPERTY TAX LEVY. These amounts are based on last year's budgets and your current assessment.

## COLUMNS 7 & 8 - "YOUR TAX RATE AND TAXES IF PROPOSED BUDGET CHANGE IS MADE"

These columns show what your tax rate and taxes will be this year under the BUDGET ACTUALLY PROPOSED by each taxing authority. The proposal is NOT final and may be amended at the public hearings shown at the top of this notice. The difference between columns 6 and 8 is the tax change proposed by each local taxing authority and is NOT the result of higher assessments.

## EXPLANATION OF 'PROPERTY APPRAISER VALUE INFORMATION' SECTION

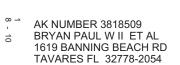
MARKET (JUST) VALUE: The most probable sale price for a property in a competitive, open market involving a willing buyer and a willing seller.

ASSESSED VALUE: The value of your property after any "assessment reductions" have been applied. This value may also reflect an agricultural classification. If "assessment reductions" are applied or an agricultural classification is granted, the assessed value may be different for School versus Non-School taxing authorities and for the purpose of calculating tax levies.

ASSESSMENT REDUCTION: Properties can receive an assessment reduction for a number of reasons including the Save Our Homes Benefit and the 10% non-homestead property assessment limitation. Agricultural Classification is not an assessment reduction. It is an assessment determined per Florida Statute 193.461.

EXEMPTIONS: Any exemption that impacts your property is listed in this section along with its corresponding exemption value. Specific dollar or percentage reductions in assessed value may be applicable to a property based upon certain qualifications of the property owner. In some cases, an exemption's value may vary depending on the taxing authority. The tax impact of an exemption value may also vary for the same taxing authority, depending on the levy (i.e. operating millage vs. debt service millage).

\*REAL ESTATE \*
JIM DAUGHERTY RD
23 18 26 0004 000 03400
BEG AT W'LY COR OF LOT 1 OF LAKE SMITH E STATES SUB
PB 40 PGS 65-67, SAID POINT A



# եՄՈՒՈլոգիկին ՄՈՒՈլիի թեկի Մերոգելեր ՄԱրդՄԱ

## 2021

NOTICE OF PROPOSED
PROPERTY TAXES
AND
PROPOSED OR ADOPTED
NON-AD VALOREM ASSESSMENTS

# DO NOT PAY THIS IS NOT A BILL

\*SEE REVERSE SIDE FOR NON-AD VALOREM ASSESSMENTS AND EXPLANATIONS OF THE COLUMNS BELOW.

For more information concerning this notice, please visit our website at www.lcpafl.org.

			(ING AUTHOR			RATE AND TAXES	YOUR TAX	RATE AND TAXES
TAXING AUTHORITY 000U	PRIOR 2020 TAXABLE VALUE		INAL TAX RATE XES LAST YEAR 000U	CURRENT 2021 TAXABLE VALUE	TI IF N	HIS YEAR O BUDGET IGE IS MADE	IF PROP	HIS YEAR OSED BUDGET IGE IS MADE
	COLUMN 1	COLUMN 2 RATE	COLUMN 3 TAXES	COLUMN 4	COLUMN 5 RATE	COLUMN 6 TAXES	COLUMN 7 RATE	COLUMN 8 TAXES
Lake County BCC General Fund	71,599	5.0327	360.34	78,759	4.8351	380.81	5.0529	397.96
Lake County MSTU Ambulance	71,599	0.4629	33.14	78,759	0.4447	35.02	0.4629	36.46
Public Schools								
By State Law	127,350	3.7010	471.32	127,350	3.5371	450.45	3.5940	457.70
By Local Board	127,350	2.9980	381.80	127,350	2.8652	364.88	2.9980	381.80
City of Umatilla	71,599	7.1089	508.99	78,759	6.8976	543.25	7.1089	559.89
Water Management District								
St Johns Water Mgt Dist	71,599	0.2287	16.37	78,759	0.2189	17.24	0.2287	18.01
Voter Approved Debt Payments								
Lake County BCC	71,599	0.1100	7.88	78,759	0.0918	7.23	0.0918	7.23
Independent Special Districts								
Lake County Water Authority	71.599	0.3368	24.11	78.759	0.3229	25.43	0.3229	25.43
North Lake Hospital Dist	71,599	0.8950	64.08	78,759	0.8550	67.34	1.0000	78.76
TOTAL AD VALOR	EM PROPERT	Y TAXES	1,868.03			1,891.65		1,963.24

PROPERTY APPRAISER VALUE INFORMATION					
	MARKET VALUE	ASSESSED VALUE APPLIES TO SCHOOL MILLAGE	ASSESSED VALUE APPLIES TO NON-SCHOOL MILLAGE		
PRIOR YEAR 2020	127,350	127,350	71,599		
CURRENT YEAR 2021	127,350	127,350	78,759		

ASSESSMENT REDUCTIONS	APPLIES TO	PRIOR VALUE 2020	CURRENT VALUE 2021
SAVE OUR HOMES	ALL TAXES	0	0
NON-HOMESTEAD 10% CAP	NON-SCHOOL TAXES	55,751	48,591
AGRICULTURAL CLASSIFICATION	ALL TAXES	0	0
OTHER	ALL TAXES	0	0
EXEMPTIONS	APPLIES TO	PRIOR VALUE 2020	CURRENT VALUE 2021
FIRST HOMESTEAD	ALL TAXES	0	0
ADDITIONAL HOMESTEAD	NON-SCHOOL TAXES	0	0
LIMITED INCOME SENIOR	COUNTY TAXES	0	0
LIMITED INCOME SENIOR	CITY TAXES	0	0
OTHER	ALL TAXES	0	0

If you feel the market value of the property is inaccurate or does not reflect fair market value as of January 1, 2021 or if you are entitled to an exemption or classification that is not reflected, please contact the

# Lake County Property Appraiser's Office at: 320 W. Main St., Suite A Tavares, FL 32778-3831 (352) 253-2150

If the Property Appraiser's Office is unable to resolve the matter as to the market value, classification, or an exemption, you may file a petition for adjustment with the Value Adjustment Board. Petition forms are available from the County Property Appraiser at <a href="https://www.lcpafl.org">www.lcpafl.org</a> and must be filed on or before:

TAXING AUTHORITY HEARING INFORMATION						
TAXING AUTHORITY	PUBLIC HEARING DATE, LOCATION AND TIME					
Lake County BCC General Fund Lake County MSTU Ambulance Public Schools City of Umatilla St Johns Water Mgt Dist Lake County BCC Lake County Water Authority North Lake Hospital Dist	September 14, 2021 5:05 PM       BCC Chambers, 315 N         September 14, 2021 5:05 PM       BCC Chambers, 315 N         September 13, 2021 5:05 PM       Board Rm, 201 W BU         September 7, 2021 6:00 PM       City Hall, 1 s Cen         September 14, 2021 5:05 PM       Hwy 100 West, 4049         September 8, 2021 5:05 PM       BCC Chambers, 315 N         September 9, 2021 5:30 PM       BCC Chambers, 315 N         BCC Chambers, 315 N       BCC Chambers, 315 N	w Main St Tavares, FL 32778 rleigh Blvd Tavares, FL 32778 tral Ave Umatilla, FL 32784 Reid St Palatka, FL 32177 W Main St Tavares, FL 32778 W Main St Tavares, FL 32778				

YOUR FINAL TAX BILL MAY CONTAIN NON-AD VALOREM ASSESSMENTS WHICH MAY NOT BE REFLECTED ON THIS NOTICE SUCH AS ASSESSMENTS FOR ROADS, FIRE, GARBAGE, LIGHTING, DRAINAGE, WATER, SEWAGE, OR OTHER GOVERNMENTAL SERVICES AND FACILITIES WHICH MAY BE LEVIED BY YOUR COUNTY, CITY, SPECIAL DISTRICTS OR OTHER TAXING AUTHORITY.

NOTE: Non-ad valorem assessments are placed on this notice at the request of the respective local governing boards. Your tax collector will be including them on the November tax notice. For details on particular non-ad valorem assessments contact the levying local governing boards.

NOTE: Amounts shown on this form do not reflect early payment discounts you may have received or may be eligible to receive. (Discounts are a maximum of 4 percent of the amounts shown on this form).

	NON-AD VALOREM ASSESSMENTS			
LEVYING AUTHORITY	PURPOSE OF ASSESSMENT HEARING DATE, TIME, LOCATION, CONTACT	UNITS	RATE	ASSESSMENT
			_	
TOTAL ASSESSMENTS				0.00

## **EXPLANATION OF 'TAXING AUTHORITY TAX INFORMATION' SECTION**

#### **COLUMN 1 - "PRIOR TAXABLE VALUE"**

This column shows the prior assessed value less all applicable exemptions used in the calculation of taxes for that specific taxing authority.

## COLUMNS 2 & 3 - "YOUR FINAL TAX RATE AND TAXES LAST YEAR"

These columns show the tax rate and taxes that applied last year to your property. These amounts were based on budgets adopted last year and your property's previous taxable value.

## COLUMN 4 - "CURRENT TAXABLE VALUE"

This column shows the current assessed value less all applicable exemptions used in the calculation of taxes for that specific taxing authority. Various taxable values in this column may indicate the impact of Limited Income Senior or the Additional Homestead Exemption. Current year taxable values are as of January 1, 2021.

### COLUMNS 5 & 6 - "YOUR TAX RATE AND TAXES IF NO BUDGET CHANGE IS MADE"

These columns show what your tax rate and taxes will be IF EACH TAXING AUTHORITY MAKES NO CHANGE TO ITS PROPERTY TAX LEVY. These amounts are based on last year's budgets and your current assessment.

## COLUMNS 7 & 8 - "YOUR TAX RATE AND TAXES IF PROPOSED BUDGET CHANGE IS MADE"

These columns show what your tax rate and taxes will be this year under the BUDGET ACTUALLY PROPOSED by each taxing authority. The proposal is NOT final and may be amended at the public hearings shown at the top of this notice. The difference between columns 6 and 8 is the tax change proposed by each local taxing authority and is NOT the result of higher assessments.

## EXPLANATION OF 'PROPERTY APPRAISER VALUE INFORMATION' SECTION

MARKET (JUST) VALUE: The most probable sale price for a property in a competitive, open market involving a willing buyer and a willing seller.

ASSESSED VALUE: The value of your property after any "assessment reductions" have been applied. This value may also reflect an agricultural classification. If "assessment reductions" are applied or an agricultural classification is granted, the assessed value may be different for School versus Non-School taxing authorities and for the purpose of calculating tax levies.

ASSESSMENT REDUCTION: Properties can receive an assessment reduction for a number of reasons including the Save Our Homes Benefit and the 10% non-homestead property assessment limitation. Agricultural Classification is not an assessment reduction. It is an assessment determined per Florida Statute 193.461.

EXEMPTIONS: Any exemption that impacts your property is listed in this section along with its corresponding exemption value. Specific dollar or percentage reductions in assessed value may be applicable to a property based upon certain qualifications of the property owner. In some cases, an exemption's value may vary depending on the taxing authority. The tax impact of an exemption value may also vary for the same taxing authority, depending on the levy (i.e. operating millage vs. debt service millage).

\*REAL ESTATE \*
TENNESSEE AVE
29 20 26 0100 00I 01603
NOTE: A CLAIM OF ADVERSE POSSESSION (DR- 452) HAS
BEEN FILED WITH THE PROPERTY AP

AK NUMBER 3911286
MORSE HARLEY G ET AL
C/O KEVIN E LADANY JR
26607 BERMUDA DR
TAVARES FL 32778-9725

## -իլիկ/ՄՄՍՈՍՈւրթ-Որդի-ՈՄԱթ-ՈՄ-որՈՄ--իՄ-դ

### 2021

NOTICE OF PROPOSED
PROPERTY TAXES
AND
PROPOSED OR ADOPTED
NON-AD VALOREM ASSESSMENTS

# DO NOT PAY THIS IS NOT A BILL

\*SEE REVERSE SIDE FOR NON-AD VALOREM ASSESSMENTS AND EXPLANATIONS OF THE COLUMNS BELOW.

For more information concerning this notice, please visit our website at www.lcpafl.org.

	TAXING AUTHORITY TAX INFORMATION							
TAXING AUTHORITY 000A	PRIOR 2020 YOUR FINAL TAX PATE CURRENT 2021 YOUR TAX RATE AND TAXES		IF PROP	YOUR TAX RATE AND TAXES THIS YEAR IF PROPOSED BUDGET CHANGE IS MADE				
	COLUMN 1	COLUMN 2 RATE	COLUMN 3 TAXES	COLUMN 4	COLUMN 5 RATE	COLUMN 6 TAXES	COLUMN 7 RATE	COLUMN 8 TAXES
Lake County BCC General Fund	61	5.0327	0.31	67	4.8351	0.32	5.0529	0.34
Lake County MSTU Ambulance	61	0.4629	0.03	67	0.4447	0.03	0.4629	0.03
Lake County MSTU Fire	61	0.4704	0.03	67	0.4326	0.03	0.5138	0.03
Public Schools								
By State Law	1,250	3.7010	4.63	1,250	3.5371	4.42	3.5940	4.49
By Local Board	1,250	2.9980	3.75	1,250	2.8652	3.58	2.9980	3.75
Town of Astatula	61	7.5000	0.46	67	7.1113	0.48	7.5000	0.50
Water Management District								
St Johns Water Mgt Dist	61	0.2287	0.01	67	0.2189	0.01	0.2287	0.02
Voter Approved Debt Payments								
Lake County BCC	61	0.1100	0.01	67	0.0918	0.01	0.0918	0.01
Index and art Chariel Districts								
Independent Special Districts	61	0.2269	0.00	67	0 2220	0.00	0.3229	0.02
Lake County Water Authority North Lake Hospital Dist	61	0.3368 0.8950	0.02 0.05	67 67	0.3229 0.8550	0.02 0.06	1.0000	0.02
TOTAL AD VALOR	EM PROPERT	Y TAXES	9.30			8.96		9.26

PROPERTY APPRAISER VALUE INFORMATION							
MARKET ASSESSED VALUE ASSESSED VALUE VALUE APPLIES TO SCHOOL MILLAGE APPLIES TO NON-SCHOOL MILLAGE							
PRIOR YEAR 2020	1,250	1,250	61				
CURRENT YEAR 2021	1,250	1,250	67				

ASSESSMENT REDUCTIONS	APPLIES TO	PRIOR VALUE 2020	CURRENT VALUE 2021
SAVE OUR HOMES	ALL TAXES	0	0
NON-HOMESTEAD 10% CAP	NON-SCHOOL TAXES	1,189	1,183
AGRICULTURAL CLASSIFICATION	ALL TAXES	0	0
OTHER	ALL TAXES	0	0
EXEMPTIONS	APPLIES TO	PRIOR VALUE 2020	CURRENT VALUE 2021
FIRST HOMESTEAD	ALL TAXES	0	0
ADDITIONAL HOMESTEAD	NON-SCHOOL TAXES	0	0
LIMITED INCOME SENIOR	COUNTY TAXES	0	0
LIMITED INCOME SENIOR	CITY TAXES	0	0
OTHER	ALL TAXES	0	0

If you feel the market value of the property is inaccurate or does not reflect fair market value as of January 1, 2021 or if you are entitled to an exemption or classification that is not reflected, please contact the

# Lake County Property Appraiser's Office at: 320 W. Main St., Suite A Tavares, FL 32778-3831 (352) 253-2150

If the Property Appraiser's Office is unable to resolve the matter as to the market value, classification, or an exemption, you may file a petition for adjustment with the Value Adjustment Board. Petition forms are available from the County Property Appraiser at <a href="https://www.lcpafl.org">www.lcpafl.org</a> and must be filed on or before:

TAXING AUTHORITY HEARING INFORMATION						
TAXING AUTHORITY	PUBLIC HEARING DATE, LOCATION AND TIME					
Lake County BCC General Fund Lake County MSTU Ambulance Lake County MSTU Fire Public Schools Town of Astatula St Johns Water Mgt Dist Lake County BCC Lake County Water Authority North Lake Hospital Dist	September 14, 2021 5:05 PM SCC Chambers, 315 W Main St Tavares, FL September 14, 2021 5:05 PM Scytember 14, 2021 5:05 PM September 13, 2021 5:05 PM September 16, 2021 7:00 PM September 14, 2021 5:05 PM September 15, 2021 5:05 PM September 16, 2021 5:05 PM September 16, 2021 5:05 PM September 17, 2021 5:05 PM September 18, 2021 5:05 PM September 19, 2021 5:30 PM SCC Chambers, 315 W Main St Tavares, FL September 9, 2021 5:30 PM SCC Chambers, 315 W Main St Tavares, FL September 9, 2021 5:30 PM SCC Chambers, 315 W Main St Tavares, FL September 9, 2021 5:30 PM SCC Chambers, 315 W Main St Tavares, FL September 9, 2021 5:30 PM SCC Chambers, 315 W Main St Tavares, FL September 9, 2021 5:30 PM SCC Chambers, 315 W Main St Tavares, FL September 9, 2021 5:30 PM SCC Chambers, 315 W Main St Tavares, FL September 9, 2021 5:30 PM SCC Chambers, 315 W Main St Tavares, FL September 9, 2021 5:30 PM SCC Chambers, 315 W Main St Tavares, FL September 9, 2021 5:30 PM SCC Chambers, 315 W Main St Tavares, FL September 9, 2021 5:30 PM SCC Chambers, 315 W Main St Tavares, FL September 9, 2021 5:30 PM SCC Chambers, 315 W Main St Tavares, FL September 9, 2021 5:30 PM SCC Chambers, 315 W Main St Tavares, FL September 9, 2021 5:30 PM SCC Chambers, 315 W Main St Tavares, FL September 9, 2021 5:30 PM SCC Chambers, 315 W Main St Tavares, FL September 9, 2021 5:30 PM SCC Chambers, 315 W Main St Tavares, FL September 9, 2021 5:30 PM SCC Chambers, 315 W Main St Tavares, FL September 9, 2021 5:30 PM SCC Chambers, 315 W Main St Tavares, FL September 9, 2021 5:30 PM SCC Chambers, 315 W Main St Tavares, FL September 9, 2021 5:30 PM SCC Chambers, 315 W Main St Tavares, FL September 9, 2021 5:30 PM SCC Chambers, 315 W Main St Tavares, FL September 9, 2021 5:30 PM SCC Chambers, 315 W Main St Tavares, FL September 9, 2021 5:30 PM SCC Chambers, 315 W Main St Tavares, FL September 9, 2021 5:30 PM SC	32778 32778 32778 34705 32177 32778 32778				

YOUR FINAL TAX BILL MAY CONTAIN NON-AD VALOREM ASSESSMENTS WHICH MAY NOT BE REFLECTED ON THIS NOTICE SUCH AS ASSESSMENTS FOR ROADS, FIRE, GARBAGE, LIGHTING, DRAINAGE, WATER, SEWAGE, OR OTHER GOVERNMENTAL SERVICES AND FACILITIES WHICH MAY BE LEVIED BY YOUR COUNTY, CITY, SPECIAL DISTRICTS OR OTHER TAXING AUTHORITY.

NOTE: Non-ad valorem assessments are placed on this notice at the request of the respective local governing boards. Your tax collector will be including them on the November tax notice. For details on particular non-ad valorem assessments contact the levying local governing boards.

NOTE: Amounts shown on this form do not reflect early payment discounts you may have received or may be eligible to receive. (Discounts are a maximum of 4 percent of the amounts shown on this form).

NON-AD VALOREM ASSESSMENTS							
LEVYING AUTHORITY	PURPOSE OF ASSESSMENT HEARING DATE, TIME, LOCATION, CONTACT	UNITS	RATE	ASSESSMENT			
TOTAL ASSESSMENTS							

## **EXPLANATION OF 'TAXING AUTHORITY TAX INFORMATION' SECTION**

#### **COLUMN 1 - "PRIOR TAXABLE VALUE"**

This column shows the prior assessed value less all applicable exemptions used in the calculation of taxes for that specific taxing authority.

## COLUMNS 2 & 3 - "YOUR FINAL TAX RATE AND TAXES LAST YEAR"

These columns show the tax rate and taxes that applied last year to your property. These amounts were based on budgets adopted last year and your property's previous taxable value.

### COLUMN 4 - "CURRENT TAXABLE VALUE"

This column shows the current assessed value less all applicable exemptions used in the calculation of taxes for that specific taxing authority. Various taxable values in this column may indicate the impact of Limited Income Senior or the Additional Homestead Exemption. Current year taxable values are as of January 1, 2021.

### COLUMNS 5 & 6 - "YOUR TAX RATE AND TAXES IF NO BUDGET CHANGE IS MADE"

These columns show what your tax rate and taxes will be IF EACH TAXING AUTHORITY MAKES NO CHANGE TO ITS PROPERTY TAX LEVY. These amounts are based on last year's budgets and your current assessment.

## COLUMNS 7 & 8 - "YOUR TAX RATE AND TAXES IF PROPOSED BUDGET CHANGE IS MADE"

These columns show what your tax rate and taxes will be this year under the BUDGET ACTUALLY PROPOSED by each taxing authority. The proposal is NOT final and may be amended at the public hearings shown at the top of this notice. The difference between columns 6 and 8 is the tax change proposed by each local taxing authority and is NOT the result of higher assessments.

## EXPLANATION OF 'PROPERTY APPRAISER VALUE INFORMATION' SECTION

MARKET (JUST) VALUE: The most probable sale price for a property in a competitive, open market involving a willing buyer and a willing seller.

ASSESSED VALUE: The value of your property after any "assessment reductions" have been applied. This value may also reflect an agricultural classification. If "assessment reductions" are applied or an agricultural classification is granted, the assessed value may be different for School versus Non-School taxing authorities and for the purpose of calculating tax levies.

ASSESSMENT REDUCTION: Properties can receive an assessment reduction for a number of reasons including the Save Our Homes Benefit and the 10% non-homestead property assessment limitation. Agricultural Classification is not an assessment reduction. It is an assessment determined per Florida Statute 193.461.

EXEMPTIONS: Any exemption that impacts your property is listed in this section along with its corresponding exemption value. Specific dollar or percentage reductions in assessed value may be applicable to a property based upon certain qualifications of the property owner. In some cases, an exemption's value may vary depending on the taxing authority. The tax impact of an exemption value may also vary for the same taxing authority, depending on the levy (i.e. operating millage vs. debt service millage).

\*REAL ESTATE \*
STATE ROAD 19
06 20 26 0001 000 00801
BEGIN AT THE SOUTHEASTERN MOST CORNER OF
PARCEL PLAT ENTITLED TAVARES CROSSROADS

AK NUMBER 2809451 SLIM HAYWOOD TAV

SLIM HAYWOOD TAVARES LLC 140 E MORSE BLVD WINTER PARK FL 32789-7420

## ՈՈՒՈՐԻ ԱՐԱՐԻ ԱՐԱՐԻ

### 2021

NOTICE OF PROPOSED
PROPERTY TAXES
AND
PROPOSED OR ADOPTED
NON-AD VALOREM ASSESSMENTS

# DO NOT PAY THIS IS NOT A BILL

\*SEE REVERSE SIDE FOR NON-AD VALOREM ASSESSMENTS AND EXPLANATIONS OF THE COLUMNS BELOW.

For more information concerning this notice, please visit our website at www.lcpafl.org.

	TAXING AUTHORITY TAX INFORMATION							
TAXING AUTHORITY 000T	PRIOR 2020 TAXABLE VALUE		INAL TAX RATE XES LAST YEAR 0002	CURRENT 2021 TAXABLE VALUE	TH IF N	RATE AND TAXES IIS YEAR O BUDGET GE IS MADE	IF PROP	RATE AND TAXES HIS YEAR OSED BUDGET IGE IS MADE
	COLUMN 1	COLUMN 2 RATE	COLUMN 3 TAXES	COLUMN 4	COLUMN 5 RATE	COLUMN 6 TAXES	COLUMN 7 RATE	COLUMN 8 TAXES
Lake County BCC General Fund	158,466	5.0327	797.51	79,339	4.8351	383.61	5.0529	400.89
Lake County MSTU Ambulance	158,466	0.4629	73.35	79,339	0.4447	35.28	0.4629	36.73
	158,466	0.4704	74.54					
Public Schools								
By State Law	483,384	3.7010	1,789.00	300,670	3.5371	1,063.50	3.5940	1,080.61
By Local Board	483,384	2.9980	1,449.19	300,670	2.8652	861.48	2.9980	901.41
City of Tavares	158,466	0.4957	78.55	79,339	6.4948	515.29	6.8500	543.47
Water Management District St Johns Water Mgt Dist	158,466	0.2287	36.24	79,339	0.2189	17.37	0.2287	18.14
Voter Approved Debt Payments								
Lake County BCC	158,466	0.1100	17.43	79,339	0.0918	7.28	0.0918	7.28
City of Tavares				79,339	0.2391	18.97	0.2391	18.97
Independent Special Districts								
Lake County Water Authority	158,466	0.3368	53.37	79,339	0.3229	25.62	0.3229	25.62
North Lake Hospital Dist	158,466	0.8950	141.83	79,339	0.8550	67.83	1.0000	79.34
TOTAL AD VALOR	EM PROPERT	Y TAXES	4,511.01			2,996.23		3,112.46

PROPERTY APPRAISER VALUE INFORMATION							
	MARKET ASSESSED VALUE APPLIES TO SCHOOL MILLAGE ASSESSED VALUE APPLIES TO NON-SCHOOL MILLAGE						
PRIOR YEAR 2020	483,384	483,384	158,466				
CURRENT YEAR 2021	300,670	300,670	79,339				

ASSESSMENT REDUCTIONS	APPLIES TO	PRIOR VALUE 2020	CURRENT VALUE 2021
SAVE OUR HOMES	ALL TAXES	0	0
NON-HOMESTEAD 10% CAP	NON-SCHOOL TAXES	324,918	221,331
AGRICULTURAL CLASSIFICATION	ALL TAXES	0	0
OTHER	ALL TAXES	0	0
EXEMPTIONS	APPLIES TO	PRIOR VALUE 2020	CURRENT VALUE 2021
FIRST HOMESTEAD	ALL TAXES	0	0
ADDITIONAL HOMESTEAD	NON-SCHOOL TAXES	0	0
LIMITED INCOME SENIOR	COUNTY TAXES	0	0
LIMITED INCOME SENIOR	CITY TAXES	0	0
OTHER	ALL TAXES	0	0

If you feel the market value of the property is inaccurate or does not reflect fair market value as of January 1, 2021 or if you are entitled to an exemption or classification that is not reflected, please contact the

# Lake County Property Appraiser's Office at: 320 W. Main St., Suite A Tavares, FL 32778-3831 (352) 253-2150

If the Property Appraiser's Office is unable to resolve the matter as to the market value, classification, or an exemption, you may file a petition for adjustment with the Value Adjustment Board. Petition forms are available from the County Property Appraiser at <a href="https://www.lcpafl.org">www.lcpafl.org</a> and must be filed on or before:

TAXING AUTHORITY HEARING INFORMATION						
TAXING AUTHORITY	PUBLIC HEARING DATE, LOCATION AND TIME					
Lake County BCC General Fund Lake County MSTU Ambulance Public Schools City of Tavares St Johns Water Mgt Dist Lake County BCC City of Tavares Lake County Water Authority North Lake Hospital Dist	September 14, 2021 5:05 PM BCC Chambers, 315 W Main St Tavares Board Rm, 201 W Burleigh Blvd Tavares September 8, 2021 5:05 PM City Hall, 201 E Main St Tavares September 14, 2021 5:05 PM BCC Chambers, 315 W Main St Tavares September 8, 2021 5:05 PM City Hall, 201 E Main St Tavares September 8, 2021 5:05 PM City Hall, 201 E Main St Tavares September 8, 2021 5:05 PM BCC Chambers, 315 W Main St Tavares September 8, 2021 5:05 PM BCC Chambers, 315 W Main St Tavares	5, FL 32778 5, FL 32778 5, FL 32778 6, FL 32778 8, FL 32177 7, FL 32778 8, FL 32778 8, FL 32778 8, FL 32778 8, FL 32778				

YOUR FINAL TAX BILL MAY CONTAIN NON-AD VALOREM ASSESSMENTS WHICH MAY NOT BE REFLECTED ON THIS NOTICE SUCH AS ASSESSMENTS FOR ROADS, FIRE, GARBAGE, LIGHTING, DRAINAGE, WATER, SEWAGE, OR OTHER GOVERNMENTAL SERVICES AND FACILITIES WHICH MAY BE LEVIED BY YOUR COUNTY, CITY, SPECIAL DISTRICTS OR OTHER TAXING AUTHORITY.

NOTE: Non-ad valorem assessments are placed on this notice at the request of the respective local governing boards. Your tax collector will be including them on the November tax notice. For details on particular non-ad valorem assessments contact the levying local governing boards.

NOTE: Amounts shown on this form do not reflect early payment discounts you may have received or may be eligible to receive. (Discounts are a maximum of 4 percent of the amounts shown on this form).

NON-AD VALOREM ASSESSMENTS							
LEVYING AUTHORITY	PURPOSE OF ASSESSMENT HEARING DATE, TIME, LOCATION, CONTACT	RATE	ASSESSMENT				
TOTAL ASSESSMENTS							

## **EXPLANATION OF 'TAXING AUTHORITY TAX INFORMATION' SECTION**

#### **COLUMN 1 - "PRIOR TAXABLE VALUE"**

This column shows the prior assessed value less all applicable exemptions used in the calculation of taxes for that specific taxing authority.

## COLUMNS 2 & 3 - "YOUR FINAL TAX RATE AND TAXES LAST YEAR"

These columns show the tax rate and taxes that applied last year to your property. These amounts were based on budgets adopted last year and your property's previous taxable value.

### COLUMN 4 - "CURRENT TAXABLE VALUE"

This column shows the current assessed value less all applicable exemptions used in the calculation of taxes for that specific taxing authority. Various taxable values in this column may indicate the impact of Limited Income Senior or the Additional Homestead Exemption. Current year taxable values are as of January 1, 2021.

### COLUMNS 5 & 6 - "YOUR TAX RATE AND TAXES IF NO BUDGET CHANGE IS MADE"

These columns show what your tax rate and taxes will be IF EACH TAXING AUTHORITY MAKES NO CHANGE TO ITS PROPERTY TAX LEVY. These amounts are based on last year's budgets and your current assessment.

## COLUMNS 7 & 8 - "YOUR TAX RATE AND TAXES IF PROPOSED BUDGET CHANGE IS MADE"

These columns show what your tax rate and taxes will be this year under the BUDGET ACTUALLY PROPOSED by each taxing authority. The proposal is NOT final and may be amended at the public hearings shown at the top of this notice. The difference between columns 6 and 8 is the tax change proposed by each local taxing authority and is NOT the result of higher assessments.

## EXPLANATION OF 'PROPERTY APPRAISER VALUE INFORMATION' SECTION

MARKET (JUST) VALUE: The most probable sale price for a property in a competitive, open market involving a willing buyer and a willing seller.

ASSESSED VALUE: The value of your property after any "assessment reductions" have been applied. This value may also reflect an agricultural classification. If "assessment reductions" are applied or an agricultural classification is granted, the assessed value may be different for School versus Non-School taxing authorities and for the purpose of calculating tax levies.

ASSESSMENT REDUCTION: Properties can receive an assessment reduction for a number of reasons including the Save Our Homes Benefit and the 10% non-homestead property assessment limitation. Agricultural Classification is not an assessment reduction. It is an assessment determined per Florida Statute 193.461.

EXEMPTIONS: Any exemption that impacts your property is listed in this section along with its corresponding exemption value. Specific dollar or percentage reductions in assessed value may be applicable to a property based upon certain qualifications of the property owner. In some cases, an exemption's value may vary depending on the taxing authority. The tax impact of an exemption value may also vary for the same taxing authority, depending on the levy (i.e. operating millage vs. debt service millage).

\*REAL ESTATE \*
7205 EAST HIGHWAY 50
01 22 24 4305 018 00000
GROVELAND, GROVELAND FARMS PB 2 PG 10-11 20-22-25
TRACTS 18, 31, AND THAT PART O

8 - 13

AK NUMBER 1326605

HOWARD FERTILIZER-GROVELAND LLC 8306 S ORANGE AVE ORLANDO FL 32809-7853

Վրակվորկան կարդինորոն իկին հիմի հերակի հինակի

### 2021

NOTICE OF PROPOSED
PROPERTY TAXES
AND
PROPOSED OR ADOPTED
NON-AD VALOREM ASSESSMENTS

# DO NOT PAY THIS IS NOT A BILL

\*SEE REVERSE SIDE FOR NON-AD VALOREM ASSESSMENTS AND EXPLANATIONS OF THE COLUMNS BELOW.

For more information concerning this notice, please visit our website at www.lcpafl.org.

	TAXING AUTHORITY TAX INFORMATION							
TAXING AUTHORITY 0GR1	PRIOR 2020 TAXABLE VALUE		NAL TAX RATE XES LAST YEAR OGR1	CURRENT 2021 TAXABLE VALUE	TI IF N	RATE AND TAXES HIS YEAR O BUDGET GE IS MADE	IF PROP	RATE AND TAXES HIS YEAR OSED BUDGET IGE IS MADE
	COLUMN 1	COLUMN 2 RATE	COLUMN 3 TAXES	COLUMN 4	COLUMN 5 RATE	COLUMN 6 TAXES	COLUMN 7 RATE	COLUMN 8 TAXES
Lake County BCC General Fund Lake County MSTU Ambulance	1,005,301 1,005,301	5.0327 0.4629	5,059.38 465.35	1,105,831 1,105,831	4.8351 0.4447	5,346.80 491.76	5.0529 0.4629	5,587.65 511.89
Public Schools By State Law By Local Board	1,020,528 1,020,528	3.7010 2.9980	3,776.97 3,059.54	1,150,083 1,150,083	3.5371 2.8652	4,067.96 3,295.22	3.5940 2.9980	4,133.40 3,447.95
City of Groveland	1,005,301	5.2000	5,227.57	1,105,831	5.0368	5,569.85	5.2000	5,750.32
Water Management District St Johns Water Mgt Dist	1,005,301	0.2287	229.91	1,105,831	0.2189	242.07	0.2287	252.90
Voter Approved Debt Payments Lake County BCC	1,005,301	0.1100	110.58	1,105,831	0.0918	101.52	0.0918	101.52
Independent Special Districts Lake County Water Authority	1,005,301	0.3368	338.59	1,105,831	0.3229	357.07	0.3229	357.07
TOTAL AD VALOR	EM PROPERT	Y TAXES	18,267.89			19,472.25		20,142.70

PROPERTY APPRAISER VALUE INFORMATION								
	MARKET ASSESSED VALUE APPLIES TO SCHOOL MILLAGE ASSESSED VALUE APPLIES TO NON-SCHOOL MILLAGE							
PRIOR YEAR 2020	1,020,528	1,020,528	1,005,301					
CURRENT YEAR 2021	1,150,083	1,150,083	1,105,831					

ASSESSMENT REDUCTIONS	APPLIES TO	PRIOR VALUE 2020	CURRENT VALUE 2021
SAVE OUR HOMES	ALL TAXES	0	0
NON-HOMESTEAD 10% CAP	NON-SCHOOL TAXES	15,227	44,252
AGRICULTURAL CLASSIFICATION	ALL TAXES	0	0
OTHER	ALL TAXES	0	0
EXEMPTIONS	APPLIES TO	PRIOR VALUE 2020	CURRENT VALUE 2021
FIRST HOMESTEAD	ALL TAXES	0	0
ADDITIONAL HOMESTEAD	NON-SCHOOL TAXES	0	0
LIMITED INCOME SENIOR	COUNTY TAXES	0	0
LIMITED INCOME SENIOR	CITY TAXES	0	0
OTHER	ALL TAXES	0	0

If you feel the market value of the property is inaccurate or does not reflect fair market value as of January 1, 2021 or if you are entitled to an exemption or classification that is not reflected, please contact the

# Lake County Property Appraiser's Office at: 320 W. Main St., Suite A Tavares, FL 32778-3831 (352) 253-2150

If the Property Appraiser's Office is unable to resolve the matter as to the market value, classification, or an exemption, you may file a petition for adjustment with the Value Adjustment Board. Petition forms are available from the County Property Appraiser at <a href="https://www.lcpafl.org">www.lcpafl.org</a> and must be filed on or before:

TAXING AUTHORITY HEARING INFORMATION				
TAXING AUTHORITY	PUBLIC HEARING DATE, LOCATION AND TIME			
Lake County BCC General Fund Lake County MSTU Ambulance Public Schools City of Groveland St Johns Water Mgt Dist Lake County BCC Lake County Water Authority	September 14, 2021 5:05 PM       BCC Chambers, 315 W Main St       Tavares, FL 32778         September 14, 2021 5:05 PM       BCC Chambers, 315 W Main St       Tavares, FL 32778         September 13, 2021 5:05 PM       Board Rm, 201 W Burleigh Blvd       Tavares, FL 32778         September 7, 2021 6:30 PM       Puryear Bldg, 243 S Lake Ave       Groveland, FL 34736         September 14, 2021 5:05 PM       Hwy 100 West, 4049 Reid St       Palatka, FL 32177         September 14, 2021 5:05 PM       BCC Chambers, 315 W Main St       Tavares, FL 32778         September 8, 2021 5:05 PM       BCC Chambers, 315 W Main St       Tavares, FL 32778			

YOUR FINAL TAX BILL MAY CONTAIN NON-AD VALOREM ASSESSMENTS WHICH MAY NOT BE REFLECTED ON THIS NOTICE SUCH AS ASSESSMENTS FOR ROADS, FIRE, GARBAGE, LIGHTING, DRAINAGE, WATER, SEWAGE, OR OTHER GOVERNMENTAL SERVICES AND FACILITIES WHICH MAY BE LEVIED BY YOUR COUNTY, CITY, SPECIAL DISTRICTS OR OTHER TAXING AUTHORITY.

NOTE: Non-ad valorem assessments are placed on this notice at the request of the respective local governing boards. Your tax collector will be including them on the November tax notice. For details on particular non-ad valorem assessments contact the levying local governing boards.

NOTE: Amounts shown on this form do not reflect early payment discounts you may have received or may be eligible to receive. (Discounts are a maximum of 4 percent of the amounts shown on this form).

	NON-AD VALOREM ASSESSMENTS			
LEVYING AUTHORITY	PURPOSE OF ASSESSMENT HEARING DATE, TIME, LOCATION, CONTACT	UNITS	RATE	ASSESSMENT
TOTAL ASSESSMENTS				0.00

## **EXPLANATION OF 'TAXING AUTHORITY TAX INFORMATION' SECTION**

#### **COLUMN 1 - "PRIOR TAXABLE VALUE"**

This column shows the prior assessed value less all applicable exemptions used in the calculation of taxes for that specific taxing authority.

## COLUMNS 2 & 3 - "YOUR FINAL TAX RATE AND TAXES LAST YEAR"

These columns show the tax rate and taxes that applied last year to your property. These amounts were based on budgets adopted last year and your property's previous taxable value.

### COLUMN 4 - "CURRENT TAXABLE VALUE"

This column shows the current assessed value less all applicable exemptions used in the calculation of taxes for that specific taxing authority. Various taxable values in this column may indicate the impact of Limited Income Senior or the Additional Homestead Exemption. Current year taxable values are as of January 1, 2021.

### COLUMNS 5 & 6 - "YOUR TAX RATE AND TAXES IF NO BUDGET CHANGE IS MADE"

These columns show what your tax rate and taxes will be IF EACH TAXING AUTHORITY MAKES NO CHANGE TO ITS PROPERTY TAX LEVY. These amounts are based on last year's budgets and your current assessment.

## COLUMNS 7 & 8 - "YOUR TAX RATE AND TAXES IF PROPOSED BUDGET CHANGE IS MADE"

These columns show what your tax rate and taxes will be this year under the BUDGET ACTUALLY PROPOSED by each taxing authority. The proposal is NOT final and may be amended at the public hearings shown at the top of this notice. The difference between columns 6 and 8 is the tax change proposed by each local taxing authority and is NOT the result of higher assessments.

## EXPLANATION OF 'PROPERTY APPRAISER VALUE INFORMATION' SECTION

MARKET (JUST) VALUE: The most probable sale price for a property in a competitive, open market involving a willing buyer and a willing seller.

ASSESSED VALUE: The value of your property after any "assessment reductions" have been applied. This value may also reflect an agricultural classification. If "assessment reductions" are applied or an agricultural classification is granted, the assessed value may be different for School versus Non-School taxing authorities and for the purpose of calculating tax levies.

ASSESSMENT REDUCTION: Properties can receive an assessment reduction for a number of reasons including the Save Our Homes Benefit and the 10% non-homestead property assessment limitation. Agricultural Classification is not an assessment reduction. It is an assessment determined per Florida Statute 193.461.

EXEMPTIONS: Any exemption that impacts your property is listed in this section along with its corresponding exemption value. Specific dollar or percentage reductions in assessed value may be applicable to a property based upon certain qualifications of the property owner. In some cases, an exemption's value may vary depending on the taxing authority. The tax impact of an exemption value may also vary for the same taxing authority, depending on the levy (i.e. operating millage vs. debt service millage).

\*REAL ESTATE \*
1230 6TH ST
25 22 25 0600 000 04700
CLERMONT, HIGHLAND TERRACES N 1/2 OF LOT 47, LOT 48
PB 5 PG 47 ORB 3917 PG 2262

DO NOT PAY
THIS IS NOT A BILL

2021

NOTICE OF PROPOSED

PROPERTY TAXES AND

PROPOSED OR ADOPTED NON-AD VALOREM ASSESSMENTS

\*SEE REVERSE SIDE FOR NON-AD VALOREM ASSESSMENTS AND EXPLANATIONS OF THE COLUMNS BELOW.

For more information concerning this notice, please visit our website at www.lcpafl.org.



AK NUMBER 1620392
HARVEST CONSTRUCTION INC
11738 MONTEVISTA RD
CLERMONT FL 34711-9175

Ուլինորդելիկոնիակիններությիլինելիննուներներնեւ

		TAX	ING AUTHOR	ITY TAX INFO	RMATION	I		
TAXING AUTHORITY 000C	PRIOR 2020 TAXABLE VALUE		NAL TAX RATE KES LAST YEAR 000C	CURRENT 2021 TAXABLE VALUE	TI IF N	RATE AND TAXES HIS YEAR O BUDGET IGE IS MADE	IF PROP	RATE AND TAXES HIS YEAR POSED BUDGET IGE IS MADE
	COLUMN 1	COLUMN 2 RATE	COLUMN 3 TAXES	COLUMN 4	COLUMN 5 RATE	COLUMN 6 TAXES	COLUMN 7 RATE	COLUMN 8 TAXES
Lake County BCC General Fund Lake County MSTU Ambulance	74,724 74,724	5.0327 0.4629	376.06 34.59	82,196 82,196	4.8351 0.4447	397.43 36.55	5.0529 0.4629	415.33 38.05
Public Schools By State Law By Local Board	82,474 82,474	3.7010 2.9980	305.24 247.26	145,052 145,052	3.5371 2.8652	513.06 415.60	3.5940 2.9980	521.32 434.87
City of Clermont	74,724	4.2061	314.30	82,196	4.0456	332.53	4.2061	345.72
Water Management District St Johns Water Mgt Dist	74,724	0.2287	17.09	82,196	0.2189	17.99	0.2287	18.80
Voter Approved Debt Payments Lake County BCC	74,724	0.1100	8.22	82,196	0.0918	7.55	0.0918	7.55
Independent Special Districts Lake County Water Authority	74,724	0.3368	25.17	82,196	0.3229	26.54	0.3229	26.54
TOTAL AD VALOR	EM PROPERT	Y TAXES	1,327.93			1,747.25		1,808.18

PROPERTY APPRAISER VALUE INFORMATION				
	MARKET VALUE	ASSESSED VALUE APPLIES TO SCHOOL MILLAGE	ASSESSED VALUE APPLIES TO NON-SCHOOL MILLAGE	
PRIOR YEAR 2020	82,474	82,474	74,724	
CURRENT YEAR 2021	145,052	145,052	82,196	

ASSESSMENT REDUCTIONS	APPLIES TO	PRIOR VALUE 2020	CURRENT VALUE 2021
SAVE OUR HOMES	ALL TAXES	0	0
NON-HOMESTEAD 10% CAP	NON-SCHOOL TAXES	7,750	62,856
AGRICULTURAL CLASSIFICATION	ALL TAXES	0	0
OTHER	ALL TAXES	0	0
EXEMPTIONS	APPLIES TO	PRIOR VALUE 2020	CURRENT VALUE 2021
FIRST HOMESTEAD	ALL TAXES	0	0
ADDITIONAL HOMESTEAD	NON-SCHOOL TAXES	0	0
LIMITED INCOME SENIOR	COUNTY TAXES	0	0
LIMITED INCOME SENIOR	CITY TAXES	0	0
OTHER	ALL TAXES	0	0

If you feel the market value of the property is inaccurate or does not reflect fair market value as of January 1, 2021 or if you are entitled to an exemption or classification that is not reflected, please contact the

# Lake County Property Appraiser's Office at: 320 W. Main St., Suite A Tavares, FL 32778-3831 (352) 253-2150

If the Property Appraiser's Office is unable to resolve the matter as to the market value, classification, or an exemption, you may file a petition for adjustment with the Value Adjustment Board. Petition forms are available from the County Property Appraiser at <a href="https://www.lcpafl.org">www.lcpafl.org</a> and must be filed on or before:

TAXING AUTHORITY HEARING INFORMATION				
TAXING AUTHORITY	PUBLIC HEARING DATE, LOCATION AND TIME			
Lake County BCC General Fund Lake County MSTU Ambulance Public Schools City of Clermont St Johns Water Mgt Dist Lake County BCC Lake County Water Authority	September 14, 2021 5:05 PM       BCC Chambers, 315 W Mai         September 14, 2021 5:05 PM       BCC Chambers, 315 W Mai         September 13, 2021 5:05 PM       Board Rm, 201 W Burleig         September 8, 2021 6:30 PM       City Hall, 685 W Montro         September 14, 2021 5:05 PM       Hwy 100 West, 4049 Reid         September 8, 2021 5:05 PM       BCC Chambers, 315 W Mai         BCC Chambers, 315 W Mai       BCC Chambers, 315 W Mai	n St Tavares, FL 32778 th Blvd Tavares, FL 32778 tse St Clermont, FL 34711 l St Palatka, FL 32177 n St Tavares, FL 32778		

YOUR FINAL TAX BILL MAY CONTAIN NON-AD VALOREM ASSESSMENTS WHICH MAY NOT BE REFLECTED ON THIS NOTICE SUCH AS ASSESSMENTS FOR ROADS, FIRE, GARBAGE, LIGHTING, DRAINAGE, WATER, SEWAGE, OR OTHER GOVERNMENTAL SERVICES AND FACILITIES WHICH MAY BE LEVIED BY YOUR COUNTY, CITY, SPECIAL DISTRICTS OR OTHER TAXING AUTHORITY.

NOTE: Non-ad valorem assessments are placed on this notice at the request of the respective local governing boards. Your tax collector will be including them on the November tax notice. For details on particular non-ad valorem assessments contact the levying local governing boards.

NOTE: Amounts shown on this form do not reflect early payment discounts you may have received or may be eligible to receive. (Discounts are a maximum of 4 percent of the amounts shown on this form).

	NON-AD VALOREM ASSESSMENTS			
LEVYING AUTHORITY	PURPOSE OF ASSESSMENT HEARING DATE, TIME, LOCATION, CONTACT	UNITS	RATE	ASSESSMENT
TOTAL ASSESSMENTS				0.00

## **EXPLANATION OF 'TAXING AUTHORITY TAX INFORMATION' SECTION**

#### **COLUMN 1 - "PRIOR TAXABLE VALUE"**

This column shows the prior assessed value less all applicable exemptions used in the calculation of taxes for that specific taxing authority.

## COLUMNS 2 & 3 - "YOUR FINAL TAX RATE AND TAXES LAST YEAR"

These columns show the tax rate and taxes that applied last year to your property. These amounts were based on budgets adopted last year and your property's previous taxable value.

### COLUMN 4 - "CURRENT TAXABLE VALUE"

This column shows the current assessed value less all applicable exemptions used in the calculation of taxes for that specific taxing authority. Various taxable values in this column may indicate the impact of Limited Income Senior or the Additional Homestead Exemption. Current year taxable values are as of January 1, 2021.

### COLUMNS 5 & 6 - "YOUR TAX RATE AND TAXES IF NO BUDGET CHANGE IS MADE"

These columns show what your tax rate and taxes will be IF EACH TAXING AUTHORITY MAKES NO CHANGE TO ITS PROPERTY TAX LEVY. These amounts are based on last year's budgets and your current assessment.

## COLUMNS 7 & 8 - "YOUR TAX RATE AND TAXES IF PROPOSED BUDGET CHANGE IS MADE"

These columns show what your tax rate and taxes will be this year under the BUDGET ACTUALLY PROPOSED by each taxing authority. The proposal is NOT final and may be amended at the public hearings shown at the top of this notice. The difference between columns 6 and 8 is the tax change proposed by each local taxing authority and is NOT the result of higher assessments.

## EXPLANATION OF 'PROPERTY APPRAISER VALUE INFORMATION' SECTION

MARKET (JUST) VALUE: The most probable sale price for a property in a competitive, open market involving a willing buyer and a willing seller.

ASSESSED VALUE: The value of your property after any "assessment reductions" have been applied. This value may also reflect an agricultural classification. If "assessment reductions" are applied or an agricultural classification is granted, the assessed value may be different for School versus Non-School taxing authorities and for the purpose of calculating tax levies.

ASSESSMENT REDUCTION: Properties can receive an assessment reduction for a number of reasons including the Save Our Homes Benefit and the 10% non-homestead property assessment limitation. Agricultural Classification is not an assessment reduction. It is an assessment determined per Florida Statute 193.461.

EXEMPTIONS: Any exemption that impacts your property is listed in this section along with its corresponding exemption value. Specific dollar or percentage reductions in assessed value may be applicable to a property based upon certain qualifications of the property owner. In some cases, an exemption's value may vary depending on the taxing authority. The tax impact of an exemption value may also vary for the same taxing authority, depending on the levy (i.e. operating millage vs. debt service millage).

\*REAL ESTATE \*
1875 JOHNSON DR
25 22 25 1200 00A 00100
CLERMONT, WINONA SHORES LOT 1 BLK A PB 1 4 PG 6
ORB 5468 PG 1501

AK NUMBER 1628806X

GHAJAR-DOWLATSHAHI NAUDERE M &

JACQUELINE TOUCHTON 1875 JOHNSON DR CLERMONT FL 34711-2963

<u> Եվլլի Սլլլովյին Սիվուն ՍեՍե Ավիիսորմ Սիի Սեգլումը Սլլլմ և</u>



NOTICE OF PROPOSED
PROPERTY TAXES
AND
PROPOSED OR ADOPTED
NON-AD VALOREM ASSESSMENTS

# DO NOT PAY THIS IS NOT A BILL

\*SEE REVERSE SIDE FOR NON-AD VALOREM ASSESSMENTS AND EXPLANATIONS OF THE COLUMNS BELOW.

For more information concerning this notice, please visit our website at www.lcpafl.org.

	TAXING AUTHORITY TAX INFORMATION							
TAXING AUTHORITY 000C	PRIOR 2020 TAXABLE VALUE		INAL TAX RATE XES LAST YEAR 000C	CURRENT 2021 TAXABLE VALUE	TI IF N	RATE AND TAXES HIS YEAR O BUDGET IGE IS MADE	TI IF PROP	RATE AND TAXES HIS YEAR OSED BUDGET IGE IS MADE
	COLUMN 1	COLUMN 2 RATE	COLUMN 3 TAXES	COLUMN 4	COLUMN 5 RATE	COLUMN 6 TAXES	COLUMN 7 RATE	COLUMN 8 TAXES
Lake County BCC General Fund Lake County MSTU Ambulance	186,253 186,253	5.0327 0.4629	937.36 86.22	283,402 283,402	4.8351 0.4447	1,370.28 126.03	5.0529 0.4629	1,432.00 131.19
Public Schools By State Law By Local Board	220,748 220,748	3.7010 2.9980	816.99 661.80	308,402 308,402	3.5371 2.8652	1,090.85 883.63	3.5940 2.9980	1,108.40 924.59
City of Clermont	186,253	4.2061	783.40	283,402	4.0456	1,146.53	4.2061	1,192.02
Water Management District St Johns Water Mgt Dist	186,253	0.2287	42.60	283,402	0.2189	62.04	0.2287	64.81
Voter Approved Debt Payments Lake County BCC	186,253	0.1100	20.49	283,402	0.0918	26.02	0.0918	26.02
Independent Special Districts Lake County Water Authority	186,253	0.3368	62.73	283,402	0.3229	91.51	0.3229	91.51
TOTAL AD VALOR	EM PROPERT	Y TAXES	3,411.59			4,796.89		4,970.54

PROPERTY APPRAISER VALUE INFORMATION				
	MARKET VALUE	ASSESSED VALUE APPLIES TO SCHOOL MILLAGE	ASSESSED VALUE APPLIES TO NON-SCHOOL MILLAGE	
PRIOR YEAR 2020	220,748	220,748	186,253	
CURRENT YEAR 2021	333,402	333,402	333,402	

ASSESSMENT REDUCTIONS	APPLIES TO	PRIOR VALUE 2020	CURRENT VALUE 2021
SAVE OUR HOMES	ALL TAXES	0	0
NON-HOMESTEAD 10% CAP	NON-SCHOOL TAXES	34,495	0
AGRICULTURAL CLASSIFICATION	ALL TAXES	0	0
OTHER	ALL TAXES	0	0
EXEMPTIONS	APPLIES TO	PRIOR VALUE 2020	CURRENT VALUE 2021
FIRST HOMESTEAD	ALL TAXES	0	25,000
ADDITIONAL HOMESTEAD	NON-SCHOOL TAXES	0	25,000
LIMITED INCOME SENIOR	COUNTY TAXES	0	0
LIMITED INCOME SENIOR	CITY TAXES	0	0
OTHER	ALL TAXES	0	0

If you feel the market value of the property is inaccurate or does not reflect fair market value as of January 1, 2021 or if you are entitled to an exemption or classification that is not reflected, please contact the

# Lake County Property Appraiser's Office at: 320 W. Main St., Suite A Tavares, FL 32778-3831 (352) 253-2150

If the Property Appraiser's Office is unable to resolve the matter as to the market value, classification, or an exemption, you may file a petition for adjustment with the Value Adjustment Board. Petition forms are available from the County Property Appraiser at <a href="https://www.lcpafl.org">www.lcpafl.org</a> and must be filed on or before:

TAXING AUTHORITY HEARING INFORMATION				
TAXING AUTHORITY	PUBLIC HEARING DATE, LOCATION AND TIME			
Lake County BCC General Fund Lake County MSTU Ambulance Public Schools City of Clermont St Johns Water Mgt Dist Lake County BCC Lake County Water Authority	September 14, 2021 5:05 PM       BCC Chambers, 315 W Mai         September 14, 2021 5:05 PM       BCC Chambers, 315 W Mai         September 13, 2021 5:05 PM       Board Rm, 201 W Burleig         September 8, 2021 6:30 PM       City Hall, 685 W Montro         September 14, 2021 5:05 PM       Hwy 100 West, 4049 Reid         September 8, 2021 5:05 PM       BCC Chambers, 315 W Mai         BCC Chambers, 315 W Mai       BCC Chambers, 315 W Mai	n St Tavares, FL 32778 th Blvd Tavares, FL 32778 tse St Clermont, FL 34711 l St Palatka, FL 32177 n St Tavares, FL 32778		

YOUR FINAL TAX BILL MAY CONTAIN NON-AD VALOREM ASSESSMENTS WHICH MAY NOT BE REFLECTED ON THIS NOTICE SUCH AS ASSESSMENTS FOR ROADS, FIRE, GARBAGE, LIGHTING, DRAINAGE, WATER, SEWAGE, OR OTHER GOVERNMENTAL SERVICES AND FACILITIES WHICH MAY BE LEVIED BY YOUR COUNTY, CITY, SPECIAL DISTRICTS OR OTHER TAXING AUTHORITY.

NOTE: Non-ad valorem assessments are placed on this notice at the request of the respective local governing boards. Your tax collector will be including them on the November tax notice. For details on particular non-ad valorem assessments contact the levying local governing boards.

NOTE: Amounts shown on this form do not reflect early payment discounts you may have received or may be eligible to receive. (Discounts are a maximum of 4 percent of the amounts shown on this form).

	NON-AD VALOREM ASSESSMENTS				
LEVYING AUTHORITY	PURPOSE OF ASSESSMENT HEARING DATE, TIME, LOCATION, CONTACT	UNITS	RATE	ASSESSMENT	
TOTAL ASSESSMI	TOTAL ASSESSMENTS				

## **EXPLANATION OF 'TAXING AUTHORITY TAX INFORMATION' SECTION**

#### **COLUMN 1 - "PRIOR TAXABLE VALUE"**

This column shows the prior assessed value less all applicable exemptions used in the calculation of taxes for that specific taxing authority.

## COLUMNS 2 & 3 - "YOUR FINAL TAX RATE AND TAXES LAST YEAR"

These columns show the tax rate and taxes that applied last year to your property. These amounts were based on budgets adopted last year and your property's previous taxable value.

### COLUMN 4 - "CURRENT TAXABLE VALUE"

This column shows the current assessed value less all applicable exemptions used in the calculation of taxes for that specific taxing authority. Various taxable values in this column may indicate the impact of Limited Income Senior or the Additional Homestead Exemption. Current year taxable values are as of January 1, 2021.

### COLUMNS 5 & 6 - "YOUR TAX RATE AND TAXES IF NO BUDGET CHANGE IS MADE"

These columns show what your tax rate and taxes will be IF EACH TAXING AUTHORITY MAKES NO CHANGE TO ITS PROPERTY TAX LEVY. These amounts are based on last year's budgets and your current assessment.

## COLUMNS 7 & 8 - "YOUR TAX RATE AND TAXES IF PROPOSED BUDGET CHANGE IS MADE"

These columns show what your tax rate and taxes will be this year under the BUDGET ACTUALLY PROPOSED by each taxing authority. The proposal is NOT final and may be amended at the public hearings shown at the top of this notice. The difference between columns 6 and 8 is the tax change proposed by each local taxing authority and is NOT the result of higher assessments.

## EXPLANATION OF 'PROPERTY APPRAISER VALUE INFORMATION' SECTION

MARKET (JUST) VALUE: The most probable sale price for a property in a competitive, open market involving a willing buyer and a willing seller.

ASSESSED VALUE: The value of your property after any "assessment reductions" have been applied. This value may also reflect an agricultural classification. If "assessment reductions" are applied or an agricultural classification is granted, the assessed value may be different for School versus Non-School taxing authorities and for the purpose of calculating tax levies.

ASSESSMENT REDUCTION: Properties can receive an assessment reduction for a number of reasons including the Save Our Homes Benefit and the 10% non-homestead property assessment limitation. Agricultural Classification is not an assessment reduction. It is an assessment determined per Florida Statute 193.461.

EXEMPTIONS: Any exemption that impacts your property is listed in this section along with its corresponding exemption value. Specific dollar or percentage reductions in assessed value may be applicable to a property based upon certain qualifications of the property owner. In some cases, an exemption's value may vary depending on the taxing authority. The tax impact of an exemption value may also vary for the same taxing authority, depending on the levy (i.e. operating millage vs. debt service millage).

\*REAL ESTATE SIMMONS AVE 22 19 24 0150 000 00501 LEESBURG, BEECHER HEIGHTS SUB PB 39 PG 7 6 LOT 5

ORB 2141 PG 744 ORB 3940 PG 41



**AK NUMBER 3809545** 

HERNANDEZ RODRIGO & ESPERANZA 1201 BEECHER ST LEESBURG FL 34748-3836

եգեժով/իգույլիել/ԱվլլլիԱրժեվ/բվ/Ավ|Ավ|Այով/Ադլլ

### 2021

NOTICE OF PROPOSED PROPERTY TAXES AND PROPOSED OR ADOPTED NON-AD VALOREM ASSESSMENTS

## **DO NOT PAY** THIS IS NOT A BILL

\*SEE REVERSE SIDE FOR NON-AD VALOREM ASSESSMENTS AND EXPLANATIONS OF THE COLUMNS BELOW.

For more information concerning this notice, please visit our website at www.lcpafl.org.

	TAXING AUTHORITY TAX INFORMATION								
TAXING AUTHORITY 00L2	PRIOR 2020 TAXABLE VALUE		INAL TAX RATE XES LAST YEAR 00L2	CURRENT 2021 TAXABLE VALUE	YOUR TAX RATE AND TAXES THIS YEAR IF NO BUDGET CHANGE IS MADE		YOUR TAX RATE AND TAXES THIS YEAR IF PROPOSED BUDGET CHANGE IS MADE		
	COLUMN 1	COLUMN 2 RATE	COLUMN 3 TAXES	COLUMN 4	COLUMN 5 RATE	COLUMN 6 TAXES	COLUMN 7 RATE	COLUMN 8 TAXES	
Lake County BCC General Fund	5,106	5.0327	25.70	5,617	4.8351	27.16	5.0529	28.38	
Lake County MSTU Ambulance	5,106	0.4629	2.36	5,617	0.4447	2.50	0.4629	2.60	
Public Schools									
By State Law	12,300	3.7010	45.52	12,300	3.5371	43.51	3.5940	44.21	
By Local Board	12,300	2.9980	36.88	12,300	2.8652	35.24	2.9980	36.88	
City of Leesburg	5,106	4.1086	20.98	5,617	4.0192	22.58	4.0192	22.58	
Water Management District									
St Johns Water Mgt Dist	5,106	0.2287	1.17	5,617	0.2189	1.23	0.2287	1.28	
Voter Approved Debt Payments									
Lake County BCC	5,106	0.1100	0.56	5,617	0.0918	0.52	0.0918	0.52	
Independent Special Districts									
Lake County Water Authority	5,106	0.3368	1.72	5,617	0.3229	1.81	0.3229	1.81	
North Lake Hospital Dist	5,106	0.8950	4.57	5,617	0.8550	4.80	1.0000	5.62	
TOTAL AD VALOR	EM PROPERT	Y TAXES	139.46			139.35		143.88	

PROPERTY APPRAISER VALUE INFORMATION							
	MARKET VALUE	ASSESSED VALUE APPLIES TO SCHOOL MILLAGE	ASSESSED VALUE APPLIES TO NON-SCHOOL MILLAGE				
PRIOR YEAR 2020	12,300	12,300	5,106				
CURRENT YEAR 2021	12,300	12,300	5,617				

ASSESSMENT REDUCTIONS	APPLIES TO	PRIOR VALUE 2020	CURRENT VALUE 2021
SAVE OUR HOMES	ALL TAXES	0	0
NON-HOMESTEAD 10% CAP	NON-SCHOOL TAXES	7,194	6,683
AGRICULTURAL CLASSIFICATION	ALL TAXES	0	0
OTHER	ALL TAXES	0	0
EXEMPTIONS	APPLIES TO	PRIOR VALUE 2020	CURRENT VALUE 2021
FIRST HOMESTEAD	ALL TAXES	0	0
ADDITIONAL HOMESTEAD	NON-SCHOOL TAXES	0	0
LIMITED INCOME SENIOR	COUNTY TAXES	0	0
LIMITED INCOME SENIOR	CITY TAXES	0	0
OTHER	ALL TAXES	0	0

If you feel the market value of the property is inaccurate or does not reflect fair market value as of January 1, 2021 or if you are entitled to an exemption or classification that is not reflected, please contact the

## Lake County Property Appraiser's Office at: 320 W. Main St., Suite A Tavares, FL 32778-3831 (352) 253-2150

If the Property Appraiser's Office is unable to resolve the matter as to the market value, classification, or an exemption, you may file a petition for adjustment with the Value Adjustment Board. Petition forms are available from the County Property Appraiser at www.lcpafl.org and must be filed on or before:

TAXING AUTHORITY HEARING INFORMATION							
TAXING AUTHORITY	PUBLIC HEARING DATE, LOCATION AND TIME						
Lake County BCC General Fund Lake County MSTU Ambulance Public Schools City of Leesburg St Johns Water Mgt Dist Lake County BCC Lake County Water Authority North Lake Hospital Dist	September 14, 2021 5:05 PM       BCC Chambers, 315 W Main St       Tavares, FL 32778         September 14, 2021 5:05 PM       BCC Chambers, 315 W Main St       Tavares, FL 32778         September 13, 2021 5:05 PM       Board Rm, 201 W Burleigh Blvd       Tavares, FL 32778         September 16, 2021 5:30 PM       Venetian Center, 1 Dozier Ct       Leesburg, FL 34748         September 14, 2021 5:05 PM       Hwy 100 West, 4049 Reid St       Palatka, FL 32177         September 8, 2021 5:05 PM       BCC Chambers, 315 W Main St       Tavares, FL 32778         September 9, 2021 5:30 PM       BCC Chambers, 315 W Main St       Tavares, FL 32778         September 9, 2021 5:30 PM       BCC Chambers, 315 W Main St       Tavares, FL 32778						

YOUR FINAL TAX BILL MAY CONTAIN NON-AD VALOREM ASSESSMENTS WHICH MAY NOT BE REFLECTED ON THIS NOTICE SUCH AS ASSESSMENTS FOR ROADS, FIRE, GARBAGE, LIGHTING, DRAINAGE, WATER, SEWAGE, OR OTHER GOVERNMENTAL SERVICES AND FACILITIES WHICH MAY BE LEVIED BY YOUR COUNTY, CITY, SPECIAL DISTRICTS OR OTHER TAXING AUTHORITY.

NOTE: Non-ad valorem assessments are placed on this notice at the request of the respective local governing boards. Your tax collector will be including them on the November tax notice. For details on particular non-ad valorem assessments contact the levying local governing boards.

NOTE: Amounts shown on this form do not reflect early payment discounts you may have received or may be eligible to receive. (Discounts are a maximum of 4 percent of the amounts shown on this form).

	NON-AD VALOREM ASSESSMENTS				
LEVYING AUTHORITY	PURPOSE OF ASSESSMENT HEARING DATE, TIME, LOCATION, CONTACT	UNITS	RATE	ASSESSMENT	
TOTAL ASSESSMI	TOTAL ASSESSMENTS				

## **EXPLANATION OF 'TAXING AUTHORITY TAX INFORMATION' SECTION**

#### **COLUMN 1 - "PRIOR TAXABLE VALUE"**

This column shows the prior assessed value less all applicable exemptions used in the calculation of taxes for that specific taxing authority.

## COLUMNS 2 & 3 - "YOUR FINAL TAX RATE AND TAXES LAST YEAR"

These columns show the tax rate and taxes that applied last year to your property. These amounts were based on budgets adopted last year and your property's previous taxable value.

### COLUMN 4 - "CURRENT TAXABLE VALUE"

This column shows the current assessed value less all applicable exemptions used in the calculation of taxes for that specific taxing authority. Various taxable values in this column may indicate the impact of Limited Income Senior or the Additional Homestead Exemption. Current year taxable values are as of January 1, 2021.

### COLUMNS 5 & 6 - "YOUR TAX RATE AND TAXES IF NO BUDGET CHANGE IS MADE"

These columns show what your tax rate and taxes will be IF EACH TAXING AUTHORITY MAKES NO CHANGE TO ITS PROPERTY TAX LEVY. These amounts are based on last year's budgets and your current assessment.

## COLUMNS 7 & 8 - "YOUR TAX RATE AND TAXES IF PROPOSED BUDGET CHANGE IS MADE"

These columns show what your tax rate and taxes will be this year under the BUDGET ACTUALLY PROPOSED by each taxing authority. The proposal is NOT final and may be amended at the public hearings shown at the top of this notice. The difference between columns 6 and 8 is the tax change proposed by each local taxing authority and is NOT the result of higher assessments.

## EXPLANATION OF 'PROPERTY APPRAISER VALUE INFORMATION' SECTION

MARKET (JUST) VALUE: The most probable sale price for a property in a competitive, open market involving a willing buyer and a willing seller.

ASSESSED VALUE: The value of your property after any "assessment reductions" have been applied. This value may also reflect an agricultural classification. If "assessment reductions" are applied or an agricultural classification is granted, the assessed value may be different for School versus Non-School taxing authorities and for the purpose of calculating tax levies.

ASSESSMENT REDUCTION: Properties can receive an assessment reduction for a number of reasons including the Save Our Homes Benefit and the 10% non-homestead property assessment limitation. Agricultural Classification is not an assessment reduction. It is an assessment determined per Florida Statute 193.461.

EXEMPTIONS: Any exemption that impacts your property is listed in this section along with its corresponding exemption value. Specific dollar or percentage reductions in assessed value may be applicable to a property based upon certain qualifications of the property owner. In some cases, an exemption's value may vary depending on the taxing authority. The tax impact of an exemption value may also vary for the same taxing authority, depending on the levy (i.e. operating millage vs. debt service millage).

\*REAL ESTATE \*
VINE ST
27 19 24 0900 00C 00101
LEESBURG, HILLSIDE MANOR PB 11 PG 38 THE WEST 25
FEET OF LOTS 1 & 2, AND THE EAS

AK NUM

AK NUMBER 3921442

LATTORE BRANDON & CLAUDIA 201 S LONE OAK DR

LEESBURG FL 34748-5411

որորժերկիվկրդիկիկիկիկիկիկիկիկինումի

### 2021

NOTICE OF PROPOSED
PROPERTY TAXES
AND
PROPOSED OR ADOPTED
NON-AD VALOREM ASSESSMENTS

# DO NOT PAY THIS IS NOT A BILL

\*SEE REVERSE SIDE FOR NON-AD VALOREM ASSESSMENTS AND EXPLANATIONS OF THE COLUMNS BELOW.

For more information concerning this notice, please visit our website at www.lcpafl.org.

	TAXING AUTHORITY TAX INFORMATION								
TAXING AUTHORITY 000L	PRIOR 2020 TAXABLE VALUE		NAL TAX RATE XES LAST YEAR 000L	CURRENT 2021 TAXABLE VALUE	YOUR TAX RATE AND TAXES THIS YEAR IF NO BUDGET CHANGE IS MADE		YOUR TAX RATE AND TAXES THIS YEAR IF PROPOSED BUDGET CHANGE IS MADE		
	COLUMN 1	COLUMN 2 RATE	COLUMN 3 TAXES	COLUMN 4	COLUMN 5 RATE	COLUMN 6 TAXES	COLUMN 7 RATE	COLUMN 8 TAXES	
Lake County BCC General Fund	11,385	5.0327	57.30	28,495	4.8351	137.78	5.0529	143.98	
Lake County MSTU Ambulance	11,385	0.4629	5.27	28,495	0.4447	12.67	0.4629	13.19	
Public Schools									
By State Law	28,350	3.7010	104.92	28,495	3.5371	100.79	3.5940	102.41	
By Local Board	28,350	2.9980	84.99	28,495	2.8652	81.64	2.9980	85.43	
City of Leesburg	11,385	4.1086	46.78	28,495	4.0192	114.53	4.0192	114.53	
Water Management District St Johns Water Mgt Dist	11,385	0.2287	2.60	28,495	0.2189	6.24	0.2287	6.52	
Voter Approved Debt Payments Lake County BCC	11,385	0.1100	1.25	28,495	0.0918	2.62	0.0918	2.62	
Independent Special Districts									
Lake County Water Authority	11,385	0.3368	3.83	28,495	0.3229	9.20	0.3229	9.20	
North Lake Hospital Dist	11,385	0.8950	10.19	28,495	0.8550	24.36	1.0000	28.50	
TOTAL AD VALOR	EM PROPERT	Y TAXES	317.13			489.83		506.38	

PROPERTY APPRAISER VALUE INFORMATION							
	MARKET VALUE	ASSESSED VALUE APPLIES TO SCHOOL MILLAGE	ASSESSED VALUE APPLIES TO NON-SCHOOL MILLAGE				
PRIOR YEAR 2020	28,350	28,350	11,385				
CURRENT YEAR 2021	28,495	28,495	28,495				

ASSESSMENT REDUCTIONS	APPLIES TO	PRIOR VALUE 2020	CURRENT VALUE 2021
SAVE OUR HOMES	ALL TAXES	0	0
NON-HOMESTEAD 10% CAP	NON-SCHOOL TAXES	16,965	0
AGRICULTURAL CLASSIFICATION	ALL TAXES	0	0
OTHER	ALL TAXES	0	0
EXEMPTIONS	APPLIES TO	PRIOR VALUE 2020	CURRENT VALUE 2021
FIRST HOMESTEAD	ALL TAXES	0	0
ADDITIONAL HOMESTEAD	NON-SCHOOL TAXES	0	0
LIMITED INCOME SENIOR	COUNTY TAXES	0	0
LIMITED INCOME SENIOR	CITY TAXES	0	0
OTHER	ALL TAXES	0	0

If you feel the market value of the property is inaccurate or does not reflect fair market value as of January 1, 2021 or if you are entitled to an exemption or classification that is not reflected, please contact the

# Lake County Property Appraiser's Office at: 320 W. Main St., Suite A Tavares, FL 32778-3831 (352) 253-2150

If the Property Appraiser's Office is unable to resolve the matter as to the market value, classification, or an exemption, you may file a petition for adjustment with the Value Adjustment Board. Petition forms are available from the County Property Appraiser at <a href="https://www.lcpafl.org">www.lcpafl.org</a> and must be filed on or before:

TAXING AUTHORITY HEARING INFORMATION							
TAXING AUTHORITY	PUBLIC HEARING DATE, LOCATION AND TIME						
Lake County BCC General Fund Lake County MSTU Ambulance Public Schools City of Leesburg St Johns Water Mgt Dist Lake County BCC Lake County Water Authority North Lake Hospital Dist	September 14, 2021 5:05 PM       BCC Chambers, 315 W Main St       Tavares, FL 32778         September 14, 2021 5:05 PM       BCC Chambers, 315 W Main St       Tavares, FL 32778         September 13, 2021 5:05 PM       Board Rm, 201 W Burleigh Blvd       Tavares, FL 32778         September 16, 2021 5:30 PM       Venetian Center, 1 Dozier Ct       Leesburg, FL 34748         September 14, 2021 5:05 PM       Hwy 100 West, 4049 Reid St       Palatka, FL 32177         September 8, 2021 5:05 PM       BCC Chambers, 315 W Main St       Tavares, FL 32778         September 9, 2021 5:30 PM       BCC Chambers, 315 W Main St       Tavares, FL 32778         September 9, 2021 5:30 PM       BCC Chambers, 315 W Main St       Tavares, FL 32778						

YOUR FINAL TAX BILL MAY CONTAIN NON-AD VALOREM ASSESSMENTS WHICH MAY NOT BE REFLECTED ON THIS NOTICE SUCH AS ASSESSMENTS FOR ROADS, FIRE, GARBAGE, LIGHTING, DRAINAGE, WATER, SEWAGE, OR OTHER GOVERNMENTAL SERVICES AND FACILITIES WHICH MAY BE LEVIED BY YOUR COUNTY, CITY, SPECIAL DISTRICTS OR OTHER TAXING AUTHORITY.

NOTE: Non-ad valorem assessments are placed on this notice at the request of the respective local governing boards. Your tax collector will be including them on the November tax notice. For details on particular non-ad valorem assessments contact the levying local governing boards.

NOTE: Amounts shown on this form do not reflect early payment discounts you may have received or may be eligible to receive. (Discounts are a maximum of 4 percent of the amounts shown on this form).

	NON-AD VALOREM ASSESSMENTS				
LEVYING AUTHORITY	PURPOSE OF ASSESSMENT HEARING DATE, TIME, LOCATION, CONTACT	UNITS	RATE	ASSESSMENT	
TOTAL ASSESSMI	TOTAL ASSESSMENTS				

## **EXPLANATION OF 'TAXING AUTHORITY TAX INFORMATION' SECTION**

#### **COLUMN 1 - "PRIOR TAXABLE VALUE"**

This column shows the prior assessed value less all applicable exemptions used in the calculation of taxes for that specific taxing authority.

## COLUMNS 2 & 3 - "YOUR FINAL TAX RATE AND TAXES LAST YEAR"

These columns show the tax rate and taxes that applied last year to your property. These amounts were based on budgets adopted last year and your property's previous taxable value.

### COLUMN 4 - "CURRENT TAXABLE VALUE"

This column shows the current assessed value less all applicable exemptions used in the calculation of taxes for that specific taxing authority. Various taxable values in this column may indicate the impact of Limited Income Senior or the Additional Homestead Exemption. Current year taxable values are as of January 1, 2021.

### COLUMNS 5 & 6 - "YOUR TAX RATE AND TAXES IF NO BUDGET CHANGE IS MADE"

These columns show what your tax rate and taxes will be IF EACH TAXING AUTHORITY MAKES NO CHANGE TO ITS PROPERTY TAX LEVY. These amounts are based on last year's budgets and your current assessment.

## COLUMNS 7 & 8 - "YOUR TAX RATE AND TAXES IF PROPOSED BUDGET CHANGE IS MADE"

These columns show what your tax rate and taxes will be this year under the BUDGET ACTUALLY PROPOSED by each taxing authority. The proposal is NOT final and may be amended at the public hearings shown at the top of this notice. The difference between columns 6 and 8 is the tax change proposed by each local taxing authority and is NOT the result of higher assessments.

## EXPLANATION OF 'PROPERTY APPRAISER VALUE INFORMATION' SECTION

MARKET (JUST) VALUE: The most probable sale price for a property in a competitive, open market involving a willing buyer and a willing seller.

ASSESSED VALUE: The value of your property after any "assessment reductions" have been applied. This value may also reflect an agricultural classification. If "assessment reductions" are applied or an agricultural classification is granted, the assessed value may be different for School versus Non-School taxing authorities and for the purpose of calculating tax levies.

ASSESSMENT REDUCTION: Properties can receive an assessment reduction for a number of reasons including the Save Our Homes Benefit and the 10% non-homestead property assessment limitation. Agricultural Classification is not an assessment reduction. It is an assessment determined per Florida Statute 193.461.

EXEMPTIONS: Any exemption that impacts your property is listed in this section along with its corresponding exemption value. Specific dollar or percentage reductions in assessed value may be applicable to a property based upon certain qualifications of the property owner. In some cases, an exemption's value may vary depending on the taxing authority. The tax impact of an exemption value may also vary for the same taxing authority, depending on the levy (i.e. operating millage vs. debt service millage).

\*REAL ESTATE \*
8500 US HWY 441
01 19 25 0500 039 00102
SILVER LAKE ESTATES FROM INTERSECTION OF E LINE OF LOT 1 SILVER LAKE ADD A WITH

AK NUMBER 3800661
CITY OF LEESBURG
LEASED PROPERTY
PO BOX 490630
LEESBURG FL 34749-0630

իվորդենաիրականին անակարկան հայարակին հանգակիններ

### 2021

NOTICE OF PROPOSED
PROPERTY TAXES
AND
PROPOSED OR ADOPTED
NON-AD VALOREM ASSESSMENTS

# DO NOT PAY THIS IS NOT A BILL

\*SEE REVERSE SIDE FOR NON-AD VALOREM ASSESSMENTS AND EXPLANATIONS OF THE COLUMNS BELOW.

For more information concerning this notice, please visit our website at www.lcpafl.org.

TAXING AUTHORITY TAX INFORMATION								
TAXING AUTHORITY 00L3	PRIOR 2020 TAXABLE VALUE		INAL TAX RATE XES LAST YEAR 00L3	CURRENT 2021 TAXABLE VALUE	YOUR TAX RATE AND TAXES THIS YEAR IF NO BUDGET CHANGE IS MADE		YOUR TAX RATE AND TAXES THIS YEAR IF PROPOSED BUDGET CHANGE IS MADE	
	COLUMN 1	COLUMN 2 RATE	COLUMN 3 TAXES	COLUMN 4	COLUMN 5 RATE	COLUMN 6 TAXES	COLUMN 7 RATE	COLUMN 8 TAXES
Lake County BCC General Fund	454,447	5.0327	2,287.10	499,892	4.8351	2,417.03	5.0529	2,525.90
Lake County MSTU Ambulance	454,447	0.4629	210.36	499,892	0.4447	222.30	0.4629	231.40
Public Schools								
By State Law	530,820	3.7010	1,964.56	530,820	3.5371	1,877.56	3.5940	1,907.77
By Local Board	530,820	2.9980	1,591.40	530,820	2.8652	1,520.91	2.9980	1,591.40
City of Leesburg	454,447	4.1086	1,867.14	499,892	4.0192	2,009.17	4.0192	2,009.17
Water Management District								
St Johns Water Mgt Dist	454,447	0.2287	103.93	499,892	0.2189	109.43	0.2287	114.33
Voter Approved Debt Payments								
Lake County BCC	454,447	0.1100	49.99	499,892	0.0918	45.89	0.0918	45.89
Independent Special Districts								
Lake County Water Authority	454,447	0.3368	153.06	499,892	0.3229	161.42	0.3229	161.42
North Lake Hospital Dist	454,447	0.8950	406.73	499,892	0.8550	427.41	1.0000	499.89
TOTAL AD VALOR	EM PROPERT	YTAXES	8,634.27			8,791.12		9,087.17

PROPERTY APPRAISER VALUE INFORMATION							
	MARKET VALUE  ASSESSED VALUE APPLIES TO SCHOOL MILLAGE  ASSESSED VALUE APPLIES TO NON-SCHOOL MILLAGE						
PRIOR YEAR 2020	530,820	530,820	454,447				
CURRENT YEAR 2021	530,820	530,820	499,892				

ASSESSMENT REDUCTIONS	APPLIES TO	PRIOR VALUE 2020	CURRENT VALUE 2021
SAVE OUR HOMES	ALL TAXES	0	0
NON-HOMESTEAD 10% CAP	NON-SCHOOL TAXES	76,373	30,928
AGRICULTURAL CLASSIFICATION	ALL TAXES	0	0
OTHER	ALL TAXES	0	0
EXEMPTIONS	APPLIES TO	PRIOR VALUE 2020	CURRENT VALUE 2021
FIRST HOMESTEAD	ALL TAXES	0	0
ADDITIONAL HOMESTEAD	NON-SCHOOL TAXES	0	0
LIMITED INCOME SENIOR	COUNTY TAXES	0	0
LIMITED INCOME SENIOR	CITY TAXES	0	0
OTHER	ALL TAXES	0	0

If you feel the market value of the property is inaccurate or does not reflect fair market value as of January 1, 2021 or if you are entitled to an exemption or classification that is not reflected, please contact the

# Lake County Property Appraiser's Office at: 320 W. Main St., Suite A Tavares, FL 32778-3831 (352) 253-2150

If the Property Appraiser's Office is unable to resolve the matter as to the market value, classification, or an exemption, you may file a petition for adjustment with the Value Adjustment Board. Petition forms are available from the County Property Appraiser at <a href="https://www.lcpafl.org">www.lcpafl.org</a> and must be filed on or before:

	TAXING AUTHORITY HEARING INFORMATION					
TAXING AUTHORITY	PUBLIC HEARING DATE, LOCATION AND TIME					
Lake County BCC General Fund Lake County MSTU Ambulance Public Schools City of Leesburg St Johns Water Mgt Dist Lake County BCC Lake County Water Authority North Lake Hospital Dist	September 14, 2021 5:05 PM       BCC Chambers, 315 W Main St       Tavares, FL 32778         September 14, 2021 5:05 PM       BCC Chambers, 315 W Main St       Tavares, FL 32778         September 13, 2021 5:05 PM       Board Rm, 201 W Burleigh Blvd       Tavares, FL 32778         September 16, 2021 5:30 PM       Venetian Center, 1 Dozier Ct       Leesburg, FL 34748         September 14, 2021 5:05 PM       Hwy 100 West, 4049 Reid St       Palatka, FL 32177         September 8, 2021 5:05 PM       BCC Chambers, 315 W Main St       Tavares, FL 32778         September 9, 2021 5:30 PM       BCC Chambers, 315 W Main St       Tavares, FL 32778         September 9, 2021 5:30 PM       BCC Chambers, 315 W Main St       Tavares, FL 32778					

YOUR FINAL TAX BILL MAY CONTAIN NON-AD VALOREM ASSESSMENTS WHICH MAY NOT BE REFLECTED ON THIS NOTICE SUCH AS ASSESSMENTS FOR ROADS, FIRE, GARBAGE, LIGHTING, DRAINAGE, WATER, SEWAGE, OR OTHER GOVERNMENTAL SERVICES AND FACILITIES WHICH MAY BE LEVIED BY YOUR COUNTY, CITY, SPECIAL DISTRICTS OR OTHER TAXING AUTHORITY.

NOTE: Non-ad valorem assessments are placed on this notice at the request of the respective local governing boards. Your tax collector will be including them on the November tax notice. For details on particular non-ad valorem assessments contact the levying local governing boards.

NOTE: Amounts shown on this form do not reflect early payment discounts you may have received or may be eligible to receive. (Discounts are a maximum of 4 percent of the amounts shown on this form).

	NON-AD VALOREM ASSESSMENTS			
LEVYING AUTHORITY	PURPOSE OF ASSESSMENT HEARING DATE, TIME, LOCATION, CONTACT	UNITS	RATE	ASSESSMENT
TOTAL ASSESSMI	ENTS			0.00

## **EXPLANATION OF 'TAXING AUTHORITY TAX INFORMATION' SECTION**

#### **COLUMN 1 - "PRIOR TAXABLE VALUE"**

This column shows the prior assessed value less all applicable exemptions used in the calculation of taxes for that specific taxing authority.

## COLUMNS 2 & 3 - "YOUR FINAL TAX RATE AND TAXES LAST YEAR"

These columns show the tax rate and taxes that applied last year to your property. These amounts were based on budgets adopted last year and your property's previous taxable value.

### COLUMN 4 - "CURRENT TAXABLE VALUE"

This column shows the current assessed value less all applicable exemptions used in the calculation of taxes for that specific taxing authority. Various taxable values in this column may indicate the impact of Limited Income Senior or the Additional Homestead Exemption. Current year taxable values are as of January 1, 2021.

### COLUMNS 5 & 6 - "YOUR TAX RATE AND TAXES IF NO BUDGET CHANGE IS MADE"

These columns show what your tax rate and taxes will be IF EACH TAXING AUTHORITY MAKES NO CHANGE TO ITS PROPERTY TAX LEVY. These amounts are based on last year's budgets and your current assessment.

## COLUMNS 7 & 8 - "YOUR TAX RATE AND TAXES IF PROPOSED BUDGET CHANGE IS MADE"

These columns show what your tax rate and taxes will be this year under the BUDGET ACTUALLY PROPOSED by each taxing authority. The proposal is NOT final and may be amended at the public hearings shown at the top of this notice. The difference between columns 6 and 8 is the tax change proposed by each local taxing authority and is NOT the result of higher assessments.

## EXPLANATION OF 'PROPERTY APPRAISER VALUE INFORMATION' SECTION

MARKET (JUST) VALUE: The most probable sale price for a property in a competitive, open market involving a willing buyer and a willing seller.

ASSESSED VALUE: The value of your property after any "assessment reductions" have been applied. This value may also reflect an agricultural classification. If "assessment reductions" are applied or an agricultural classification is granted, the assessed value may be different for School versus Non-School taxing authorities and for the purpose of calculating tax levies.

ASSESSMENT REDUCTION: Properties can receive an assessment reduction for a number of reasons including the Save Our Homes Benefit and the 10% non-homestead property assessment limitation. Agricultural Classification is not an assessment reduction. It is an assessment determined per Florida Statute 193.461.

EXEMPTIONS: Any exemption that impacts your property is listed in this section along with its corresponding exemption value. Specific dollar or percentage reductions in assessed value may be applicable to a property based upon certain qualifications of the property owner. In some cases, an exemption's value may vary depending on the taxing authority. The tax impact of an exemption value may also vary for the same taxing authority, depending on the levy (i.e. operating millage vs. debt service millage).

\*REAL ESTATE \*
1416 NORTH ORANGE ST
29 19 27 0900 000 02700
MOUNT DORA, EAST TOWN PB 4 PG 50 LOTS 27 , 28 ORB
5646 PG 223



AK NUMBER 1471087
RADCLIFF REALTY LLC
1600 MALCOLM POINTE DR
WINTER GARDEN FL 34787-4841

## իլիթիոլՈսիիիլիելիկիինենիկինենի

### 2021

NOTICE OF PROPOSED
PROPERTY TAXES
AND
PROPOSED OR ADOPTED
NON-AD VALOREM ASSESSMENTS

# DO NOT PAY THIS IS NOT A BILL

\*SEE REVERSE SIDE FOR NON-AD VALOREM ASSESSMENTS AND EXPLANATIONS OF THE COLUMNS BELOW.

For more information concerning this notice, please visit our website at www.lcpafl.org.

	TAXING AUTHORITY TAX INFORMATION							
TAXING AUTHORITY 0MD2	PRIOR 2020 TAXABLE VALUE	AND TA	INAL TAX RATE XES LAST YEAR OMD2	CURRENT 2021 TAXABLE VALUE	TH IF N	RATE AND TAXES IIS YEAR O BUDGET GE IS MADE	TI IF PROP	RATE AND TAXES HIS YEAR OSED BUDGET GE IS MADE
	COLUMN 1	COLUMN 2 RATE	COLUMN 3 TAXES	COLUMN 4	COLUMN 5 RATE	COLUMN 6 TAXES	COLUMN 7 RATE	COLUMN 8 TAXES
Lake County BCC General Fund	41,480	5.0327	208.76	45,628	4.8351	220.62	5.0529	230.55
Lake County MSTU Ambulance	41,480	0.4629	19.20	45,628	0.4447	20.29	0.4629	21.12
Public Schools								
By State Law	51,000	3.7010	188.75	51,385	3.5371	181.75	3.5940	184.68
By Local Board	51,000	2.9980	152.90	51,385	2.8652	147.23	2.9980	154.05
City of Mount Dora	41,480	5.9603	247.23	45,628	5.7799	263.73	6.2000	282.89
Water Management District								
St Johns Water Mgt Dist	41,480	0.2287	9.49	45,628	0.2189	9.99	0.2287	10.44
Voter Approved Debt Payments								
Lake County BCC	41,480	0.1100	4.56	45,628	0.0918	4.19	0.0918	4.19
Independent Special Districts								
Lake County Water Authority	41,480	0.3368	13.97	45,628	0.3229	14.73	0.3229	14.73
North Lake Hospital Dist	41,480	0.8950	37.12	45,628	0.8550	39.01	1.0000	45.63
TOTAL AD VALOR	EM PROPERT	YTAXES	881.98			901.54		948.28

PROPERTY APPRAISER VALUE INFORMATION							
	MARKET VALUE  ASSESSED VALUE APPLIES TO SCHOOL MILLAGE  ASSESSED VALUE APPLIES TO NON-SCHOOL MILLAGE						
PRIOR YEAR 2020	51,000	51,000	41,480				
CURRENT YEAR 2021	51,385	51,385	45,628				

ASSESSMENT REDUCTIONS	APPLIES TO	PRIOR VALUE 2020	CURRENT VALUE 2021
SAVE OUR HOMES	ALL TAXES	0	0
NON-HOMESTEAD 10% CAP	NON-SCHOOL TAXES	9,520	5,757
AGRICULTURAL CLASSIFICATION	ALL TAXES	0	0
OTHER	ALL TAXES	0	0
EXEMPTIONS	APPLIES TO	PRIOR VALUE 2020	CURRENT VALUE 2021
FIRST HOMESTEAD	ALL TAXES	0	0
ADDITIONAL HOMESTEAD	NON-SCHOOL TAXES	0	0
LIMITED INCOME SENIOR	COUNTY TAXES	0	0
LIMITED INCOME SENIOR	CITY TAXES	0	0
OTHER	ALL TAXES	0	0

If you feel the market value of the property is inaccurate or does not reflect fair market value as of January 1, 2021 or if you are entitled to an exemption or classification that is not reflected, please contact the

## Lake County Property Appraiser's Office at: 320 W. Main St., Suite A Tavares, FL 32778-3831 (352) 253-2150

If the Property Appraiser's Office is unable to resolve the matter as to the market value, classification, or an exemption, you may file a petition for adjustment with the Value Adjustment Board. Petition forms are available from the County Property Appraiser at <a href="https://www.lcpafl.org">www.lcpafl.org</a> and must be filed on or before:

	TAXING AUTHORITY HEARING INFORMATION					
TAXING AUTHORITY	PUBLIC HEARING DATE, LOCATION AND TIME					
Lake County BCC General Fund Lake County MSTU Ambulance Public Schools City of Mount Dora St Johns Water Mgt Dist Lake County BCC Lake County Water Authority North Lake Hospital Dist	September 14, 2021 5:05 PM       BCC Chambers, 315 W Main St       Tavares, FL 32778         September 14, 2021 5:05 PM       BCC Chambers, 315 W Main St       Tavares, FL 32778         September 13, 2021 5:05 PM       Board Rm, 201 W Burleigh Blvd       Tavares, FL 32778         September 7, 2021 5:30 PM       City Hall, 510 N Baker St       Mount Dora, FL 32757         September 14, 2021 5:05 PM       Hwy 100 West, 4049 Reid St       Palatka, FL 32177         September 8, 2021 5:05 PM       BCC Chambers, 315 W Main St       Tavares, FL 32778         September 9, 2021 5:30 PM       BCC Chambers, 315 W Main St       Tavares, FL 32778         September 9, 2021 5:30 PM       BCC Chambers, 315 W Main St       Tavares, FL 32778					

YOUR FINAL TAX BILL MAY CONTAIN NON-AD VALOREM ASSESSMENTS WHICH MAY NOT BE REFLECTED ON THIS NOTICE SUCH AS ASSESSMENTS FOR ROADS, FIRE, GARBAGE, LIGHTING, DRAINAGE, WATER, SEWAGE, OR OTHER GOVERNMENTAL SERVICES AND FACILITIES WHICH MAY BE LEVIED BY YOUR COUNTY, CITY, SPECIAL DISTRICTS OR OTHER TAXING AUTHORITY.

NOTE: Non-ad valorem assessments are placed on this notice at the request of the respective local governing boards. Your tax collector will be including them on the November tax notice. For details on particular non-ad valorem assessments contact the levying local governing boards.

NOTE: Amounts shown on this form do not reflect early payment discounts you may have received or may be eligible to receive. (Discounts are a maximum of 4 percent of the amounts shown on this form).

	NON-AD VALOREM ASSESSMENTS			
LEVYING AUTHORITY	PURPOSE OF ASSESSMENT HEARING DATE, TIME, LOCATION, CONTACT	UNITS	RATE	ASSESSMENT
TOTAL ASSESSME	ENTS	<u> </u>	_	0.00

## **EXPLANATION OF 'TAXING AUTHORITY TAX INFORMATION' SECTION**

#### **COLUMN 1 - "PRIOR TAXABLE VALUE"**

This column shows the prior assessed value less all applicable exemptions used in the calculation of taxes for that specific taxing authority.

## COLUMNS 2 & 3 - "YOUR FINAL TAX RATE AND TAXES LAST YEAR"

These columns show the tax rate and taxes that applied last year to your property. These amounts were based on budgets adopted last year and your property's previous taxable value.

### COLUMN 4 - "CURRENT TAXABLE VALUE"

This column shows the current assessed value less all applicable exemptions used in the calculation of taxes for that specific taxing authority. Various taxable values in this column may indicate the impact of Limited Income Senior or the Additional Homestead Exemption. Current year taxable values are as of January 1, 2021.

### COLUMNS 5 & 6 - "YOUR TAX RATE AND TAXES IF NO BUDGET CHANGE IS MADE"

These columns show what your tax rate and taxes will be IF EACH TAXING AUTHORITY MAKES NO CHANGE TO ITS PROPERTY TAX LEVY. These amounts are based on last year's budgets and your current assessment.

## COLUMNS 7 & 8 - "YOUR TAX RATE AND TAXES IF PROPOSED BUDGET CHANGE IS MADE"

These columns show what your tax rate and taxes will be this year under the BUDGET ACTUALLY PROPOSED by each taxing authority. The proposal is NOT final and may be amended at the public hearings shown at the top of this notice. The difference between columns 6 and 8 is the tax change proposed by each local taxing authority and is NOT the result of higher assessments.

## EXPLANATION OF 'PROPERTY APPRAISER VALUE INFORMATION' SECTION

MARKET (JUST) VALUE: The most probable sale price for a property in a competitive, open market involving a willing buyer and a willing seller.

ASSESSED VALUE: The value of your property after any "assessment reductions" have been applied. This value may also reflect an agricultural classification. If "assessment reductions" are applied or an agricultural classification is granted, the assessed value may be different for School versus Non-School taxing authorities and for the purpose of calculating tax levies.

ASSESSMENT REDUCTION: Properties can receive an assessment reduction for a number of reasons including the Save Our Homes Benefit and the 10% non-homestead property assessment limitation. Agricultural Classification is not an assessment reduction. It is an assessment determined per Florida Statute 193.461.

EXEMPTIONS: Any exemption that impacts your property is listed in this section along with its corresponding exemption value. Specific dollar or percentage reductions in assessed value may be applicable to a property based upon certain qualifications of the property owner. In some cases, an exemption's value may vary depending on the taxing authority. The tax impact of an exemption value may also vary for the same taxing authority, depending on the levy (i.e. operating millage vs. debt service millage).

\*REAL ESTATE \*
PALM COURT DR
13 18 26 2400 00A 01500
UMATILLA, PALM COURT PB 5 PG 37 LOTS 15, 16 BLK A ORB
5552 PG 62

AK NUMBER 3921580 DAVID J HOME CREA

DAVID J HOME CREATIONS LLC 9518 MID SUMMER LN LEESBURG FL 34788-3698

## ենիկինըկցվինիիայլակՈկիկիցնվերհնդոկիայիկը



NOTICE OF PROPOSED PROPERTY TAXES AND PROPOSED OR ADOPTED NON-AD VALOREM ASSESSMENTS

# DO NOT PAY THIS IS NOT A BILL

\*SEE REVERSE SIDE FOR NON-AD VALOREM ASSESSMENTS AND EXPLANATIONS OF THE COLUMNS BELOW.

For more information concerning this notice, please visit our website at www.lcpafl.org.

	TAXING AUTHORITY TAX INFORMATION							
TAXING AUTHORITY 00U1	PRIOR 2020 TAXABLE VALUE		INAL TAX RATE XES LAST YEAR 00U1	CURRENT 2021 TAXABLE VALUE	TH IF N	RATE AND TAXES IIS YEAR O BUDGET GE IS MADE	TI IF PROP	RATE AND TAXES HIS YEAR OSED BUDGET IGE IS MADE
	COLUMN 1	COLUMN 2 RATE	COLUMN 3 TAXES	COLUMN 4	COLUMN 5 RATE	COLUMN 6 TAXES	COLUMN 7 RATE	COLUMN 8 TAXES
Lake County BCC General Fund	3,994	5.0327	20.10	15,000	4.8351	72.53	5.0529	75.79
Lake County MSTU Ambulance	3,994	0.4629	1.85	15,000	0.4447	6.67	0.4629	6.94
Public Schools								/
By State Law	5,400	3.7010	19.99	15,000	3.5371	53.06	3.5940	53.91
By Local Board	5,400	2.9980	16.19	15,000	2.8652	42.98	2.9980	44.97
City of Umatilla	3,994	7.1089	28.39	15,000	6.8976	103.46	7.1089	106.63
Water Management District								
St Johns Water Mgt Dist	3,994	0.2287	0.91	15,000	0.2189	3.28	0.2287	3.43
Voter Approved Debt Payments								
Lake County BCC	3,994	0.1100	0.44	15,000	0.0918	1.38	0.0918	1.38
Independent Special Districts								
Lake County Water Authority	3,994	0.3368	1.35	15,000	0.3229	4.84	0.3229	4.84
North Lake Hospital Dist	3,994	0.8950	3.57	15,000	0.8550	12.83	1.0000	15.00
TOTAL AD VALOR	EM PROPERT	Y TAXES	92.79			301.03		312.89

PROPERTY APPRAISER VALUE INFORMATION							
	MARKET VALUE  ASSESSED VALUE APPLIES TO SCHOOL MILLAGE  ASSESSED VALUE APPLIES TO NON-SCHOOL MILLAGE						
PRIOR YEAR 2020	5,400	5,400	3,994				
CURRENT YEAR 2021	15,000	15,000	15,000				

ASSESSMENT REDUCTIONS	APPLIES TO	PRIOR VALUE 2020	CURRENT VALUE 2021
SAVE OUR HOMES	ALL TAXES	0	0
NON-HOMESTEAD 10% CAP	NON-SCHOOL TAXES	1,406	0
AGRICULTURAL CLASSIFICATION	ALL TAXES	0	0
OTHER	ALL TAXES	0	0
EXEMPTIONS	APPLIES TO	PRIOR VALUE 2020	CURRENT VALUE 2021
FIRST HOMESTEAD	ALL TAXES	0	0
ADDITIONAL HOMESTEAD	NON-SCHOOL TAXES	0	0
LIMITED INCOME SENIOR	COUNTY TAXES	0	0
LIMITED INCOME SENIOR	CITY TAXES	0	0
OTHER	ALL TAXES	0	0

If you feel the market value of the property is inaccurate or does not reflect fair market value as of January 1, 2021 or if you are entitled to an exemption or classification that is not reflected, please contact the

# Lake County Property Appraiser's Office at: 320 W. Main St., Suite A Tavares, FL 32778-3831 (352) 253-2150

If the Property Appraiser's Office is unable to resolve the matter as to the market value, classification, or an exemption, you may file a petition for adjustment with the Value Adjustment Board. Petition forms are available from the County Property Appraiser at <a href="https://www.lcpafl.org">www.lcpafl.org</a> and must be filed on or before:

TAXING AUTHORITY HEARING INFORMATION					
TAXING AUTHORITY	PUBLIC HEARING DAT	E, LOCATION AND TIME	Ė		
Lake County BCC General Fund Lake County MSTU Ambulance Public Schools City of Umatilla St Johns Water Mgt Dist Lake County BCC Lake County Water Authority North Lake Hospital Dist	September 13, 2021 5:05 PM       Board Rm, 201         September 7, 2021 6:00 PM       City Hall, 1 September 14, 2021 5:05 PM         Hwy 100 West, September 14, 2021 5:05 PM       BCC Chambers,	315 W Main St Tav W Burleigh Blvd Tav Central Ave Uma 4049 Reid St Pal 315 W Main St Tav 315 W Main St Tav	rares, FL 32778 rares, FL 32778 rares, FL 32778 ratilla, FL 32784 ratka, FL 32177 rares, FL 32778 rares, FL 32778 rares, FL 32778		

YOUR FINAL TAX BILL MAY CONTAIN NON-AD VALOREM ASSESSMENTS WHICH MAY NOT BE REFLECTED ON THIS NOTICE SUCH AS ASSESSMENTS FOR ROADS, FIRE, GARBAGE, LIGHTING, DRAINAGE, WATER, SEWAGE, OR OTHER GOVERNMENTAL SERVICES AND FACILITIES WHICH MAY BE LEVIED BY YOUR COUNTY, CITY, SPECIAL DISTRICTS OR OTHER TAXING AUTHORITY.

NOTE: Non-ad valorem assessments are placed on this notice at the request of the respective local governing boards. Your tax collector will be including them on the November tax notice. For details on particular non-ad valorem assessments contact the levying local governing boards.

NOTE: Amounts shown on this form do not reflect early payment discounts you may have received or may be eligible to receive. (Discounts are a maximum of 4 percent of the amounts shown on this form).

	NON-AD VALOREM ASSESSMENTS			
LEVYING AUTHORITY	PURPOSE OF ASSESSMENT HEARING DATE, TIME, LOCATION, CONTACT	UNITS	RATE	ASSESSMENT
			_	
TOTAL ASSESSM	ENTS		_	0.00

## **EXPLANATION OF 'TAXING AUTHORITY TAX INFORMATION' SECTION**

#### **COLUMN 1 - "PRIOR TAXABLE VALUE"**

This column shows the prior assessed value less all applicable exemptions used in the calculation of taxes for that specific taxing authority.

## COLUMNS 2 & 3 - "YOUR FINAL TAX RATE AND TAXES LAST YEAR"

These columns show the tax rate and taxes that applied last year to your property. These amounts were based on budgets adopted last year and your property's previous taxable value.

### COLUMN 4 - "CURRENT TAXABLE VALUE"

This column shows the current assessed value less all applicable exemptions used in the calculation of taxes for that specific taxing authority. Various taxable values in this column may indicate the impact of Limited Income Senior or the Additional Homestead Exemption. Current year taxable values are as of January 1, 2021.

### COLUMNS 5 & 6 - "YOUR TAX RATE AND TAXES IF NO BUDGET CHANGE IS MADE"

These columns show what your tax rate and taxes will be IF EACH TAXING AUTHORITY MAKES NO CHANGE TO ITS PROPERTY TAX LEVY. These amounts are based on last year's budgets and your current assessment.

## COLUMNS 7 & 8 - "YOUR TAX RATE AND TAXES IF PROPOSED BUDGET CHANGE IS MADE"

These columns show what your tax rate and taxes will be this year under the BUDGET ACTUALLY PROPOSED by each taxing authority. The proposal is NOT final and may be amended at the public hearings shown at the top of this notice. The difference between columns 6 and 8 is the tax change proposed by each local taxing authority and is NOT the result of higher assessments.

## EXPLANATION OF 'PROPERTY APPRAISER VALUE INFORMATION' SECTION

MARKET (JUST) VALUE: The most probable sale price for a property in a competitive, open market involving a willing buyer and a willing seller.

ASSESSED VALUE: The value of your property after any "assessment reductions" have been applied. This value may also reflect an agricultural classification. If "assessment reductions" are applied or an agricultural classification is granted, the assessed value may be different for School versus Non-School taxing authorities and for the purpose of calculating tax levies.

ASSESSMENT REDUCTION: Properties can receive an assessment reduction for a number of reasons including the Save Our Homes Benefit and the 10% non-homestead property assessment limitation. Agricultural Classification is not an assessment reduction. It is an assessment determined per Florida Statute 193.461.

EXEMPTIONS: Any exemption that impacts your property is listed in this section along with its corresponding exemption value. Specific dollar or percentage reductions in assessed value may be applicable to a property based upon certain qualifications of the property owner. In some cases, an exemption's value may vary depending on the taxing authority. The tax impact of an exemption value may also vary for the same taxing authority, depending on the levy (i.e. operating millage vs. debt service millage).

\*REAL ESTATE \*
NORTH CENTRAL AVE
12 18 26 0600 023 00101
UMATILLA, NORTH UMATILLA LOTS 1 TO 6 BLK 23 PB 6 PGS
35-37 ORB 3048 PGS 64 69 O

NOTICE OF PROPOSED
PROPERTY TAXES
AND
PROPOSED OR ADOPTED

2021

PROPOSED OR ADOPTED NON-AD VALOREM ASSESSMENTS

# DO NOT PAY THIS IS NOT A BILL

\*SEE REVERSE SIDE FOR NON-AD VALOREM ASSESSMENTS AND EXPLANATIONS OF THE COLUMNS BELOW.

For more information concerning this notice, please visit our website at www.lcpafl.org.



		ΚΑΤ	(ING AUTHOR	ITY TAX INFO	RMATION	N		
TAXING AUTHORITY 0U-6	PRIOR 2020 TAXABLE VALUE		NAL TAX RATE XES LAST YEAR OU-6	CURRENT 2021 TAXABLE VALUE	TH IF N	RATE AND TAXES HIS YEAR O BUDGET IGE IS MADE	YOUR TAX RATE AND TAXES THIS YEAR IF PROPOSED BUDGET CHANGE IS MADE	
	COLUMN 1	COLUMN 2 RATE	COLUMN 3 TAXES	COLUMN 4	COLUMN 5 RATE	COLUMN 6 TAXES	COLUMN 7 RATE	COLUMN 8 TAXES
Lake County BCC General Fund Lake County MSTU Ambulance	26,685 26,685	5.0327 0.4629	134.30 12.35	26,685 26,685	4.8351 0.4447	129.02 11.87	5.0529 0.4629	134.84 12.35
Public Schools By State Law By Local Board	26,685 26,685	3.7010 2.9980	98.76 80.00	26,685 26,685	3.5371 2.8652	94.39 76.46	3.5940 2.9980	95.91 80.00
City of Umatilla	26,685	7.1089	189.70	26,685	6.8976	184.06	7.1089	189.70
Water Management District St Johns Water Mgt Dist	26,685	0.2287	6.10	26,685	0.2189	5.84	0.2287	6.10
Voter Approved Debt Payments Lake County BCC	26,685	0.1100	2.94	26,685	0.0918	2.45	0.0918	2.45
Independent Special Districts Lake County Water Authority North Lake Hospital Dist	26,685 26,685	0.3368 0.8950	8.99 23.88	26,685 26,685	0.3229 0.8550	8.62 22.82	0.3229 1.0000	8.62 26.69
TOTAL AD VALOR	EM PROPERT	Y TAXES	557.02			535.53		556.66

PROPERTY APPRAISER VALUE INFORMATION							
	MARKET VALUE  ASSESSED VALUE APPLIES TO SCHOOL MILLAGE  ASSESSED VALUE APPLIES TO NON-SCHOOL MILLAGE						
PRIOR YEAR 2020	26,685	26,685	26,685				
CURRENT YEAR 2021	26,685	26,685	26,685				

ASSESSMENT REDUCTIONS	APPLIES TO	PRIOR VALUE 2020	CURRENT VALUE 2021
SAVE OUR HOMES	ALL TAXES	0	0
NON-HOMESTEAD 10% CAP	NON-SCHOOL TAXES	0	0
AGRICULTURAL CLASSIFICATION	ALL TAXES	0	0
OTHER	ALL TAXES	0	0
EXEMPTIONS	APPLIES TO	PRIOR VALUE 2020	CURRENT VALUE 2021
FIRST HOMESTEAD	ALL TAXES	0	0
ADDITIONAL HOMESTEAD	NON-SCHOOL TAXES	0	0
LIMITED INCOME SENIOR	COUNTY TAXES	0	0
LIMITED INCOME SENIOR	CITY TAXES	0	0
OTHER	ALL TAXES	0	0

If you feel the market value of the property is inaccurate or does not reflect fair market value as of January 1, 2021 or if you are entitled to an exemption or classification that is not reflected, please contact the

# Lake County Property Appraiser's Office at: 320 W. Main St., Suite A Tavares, FL 32778-3831 (352) 253-2150

If the Property Appraiser's Office is unable to resolve the matter as to the market value, classification, or an exemption, you may file a petition for adjustment with the Value Adjustment Board. Petition forms are available from the County Property Appraiser at <a href="https://www.lcpafl.org">www.lcpafl.org</a> and must be filed on or before:

TAXING AUTHORITY HEARING INFORMATION					
TAXING AUTHORITY	PUBLIC HEARING DAT	E, LOCATION AND TIME	Ė		
Lake County BCC General Fund Lake County MSTU Ambulance Public Schools City of Umatilla St Johns Water Mgt Dist Lake County BCC Lake County Water Authority North Lake Hospital Dist	September 13, 2021 5:05 PM       Board Rm, 201         September 7, 2021 6:00 PM       City Hall, 1 September 14, 2021 5:05 PM         Hwy 100 West, September 14, 2021 5:05 PM       BCC Chambers,	315 W Main St Tav W Burleigh Blvd Tav Central Ave Uma 4049 Reid St Pal 315 W Main St Tav 315 W Main St Tav	rares, FL 32778 rares, FL 32778 rares, FL 32778 ratilla, FL 32784 ratka, FL 32177 rares, FL 32778 rares, FL 32778 rares, FL 32778		

YOUR FINAL TAX BILL MAY CONTAIN NON-AD VALOREM ASSESSMENTS WHICH MAY NOT BE REFLECTED ON THIS NOTICE SUCH AS ASSESSMENTS FOR ROADS, FIRE, GARBAGE, LIGHTING, DRAINAGE, WATER, SEWAGE, OR OTHER GOVERNMENTAL SERVICES AND FACILITIES WHICH MAY BE LEVIED BY YOUR COUNTY, CITY, SPECIAL DISTRICTS OR OTHER TAXING AUTHORITY.

NOTE: Non-ad valorem assessments are placed on this notice at the request of the respective local governing boards. Your tax collector will be including them on the November tax notice. For details on particular non-ad valorem assessments contact the levying local governing boards.

NOTE: Amounts shown on this form do not reflect early payment discounts you may have received or may be eligible to receive. (Discounts are a maximum of 4 percent of the amounts shown on this form).

	NON-AD VALOREM ASSESSMENTS			
LEVYING AUTHORITY	PURPOSE OF ASSESSMENT HEARING DATE, TIME, LOCATION, CONTACT	UNITS	RATE	ASSESSMENT
			_	
TOTAL ASSESSM	ENTS		_	0.00

## **EXPLANATION OF 'TAXING AUTHORITY TAX INFORMATION' SECTION**

#### **COLUMN 1 - "PRIOR TAXABLE VALUE"**

This column shows the prior assessed value less all applicable exemptions used in the calculation of taxes for that specific taxing authority.

## COLUMNS 2 & 3 - "YOUR FINAL TAX RATE AND TAXES LAST YEAR"

These columns show the tax rate and taxes that applied last year to your property. These amounts were based on budgets adopted last year and your property's previous taxable value.

### COLUMN 4 - "CURRENT TAXABLE VALUE"

This column shows the current assessed value less all applicable exemptions used in the calculation of taxes for that specific taxing authority. Various taxable values in this column may indicate the impact of Limited Income Senior or the Additional Homestead Exemption. Current year taxable values are as of January 1, 2021.

### COLUMNS 5 & 6 - "YOUR TAX RATE AND TAXES IF NO BUDGET CHANGE IS MADE"

These columns show what your tax rate and taxes will be IF EACH TAXING AUTHORITY MAKES NO CHANGE TO ITS PROPERTY TAX LEVY. These amounts are based on last year's budgets and your current assessment.

## COLUMNS 7 & 8 - "YOUR TAX RATE AND TAXES IF PROPOSED BUDGET CHANGE IS MADE"

These columns show what your tax rate and taxes will be this year under the BUDGET ACTUALLY PROPOSED by each taxing authority. The proposal is NOT final and may be amended at the public hearings shown at the top of this notice. The difference between columns 6 and 8 is the tax change proposed by each local taxing authority and is NOT the result of higher assessments.

## EXPLANATION OF 'PROPERTY APPRAISER VALUE INFORMATION' SECTION

MARKET (JUST) VALUE: The most probable sale price for a property in a competitive, open market involving a willing buyer and a willing seller.

ASSESSED VALUE: The value of your property after any "assessment reductions" have been applied. This value may also reflect an agricultural classification. If "assessment reductions" are applied or an agricultural classification is granted, the assessed value may be different for School versus Non-School taxing authorities and for the purpose of calculating tax levies.

ASSESSMENT REDUCTION: Properties can receive an assessment reduction for a number of reasons including the Save Our Homes Benefit and the 10% non-homestead property assessment limitation. Agricultural Classification is not an assessment reduction. It is an assessment determined per Florida Statute 193.461.

EXEMPTIONS: Any exemption that impacts your property is listed in this section along with its corresponding exemption value. Specific dollar or percentage reductions in assessed value may be applicable to a property based upon certain qualifications of the property owner. In some cases, an exemption's value may vary depending on the taxing authority. The tax impact of an exemption value may also vary for the same taxing authority, depending on the levy (i.e. operating millage vs. debt service millage).

\*REAL ESTATE \*
CASSADY ST
18 18 27 0010 000 00100
AIRPORT ESTATES SUB LOT 1 PB 44 PGS 52-5 3 ORB 4365
PGS 1409 1410



AK NUMBER 3794426 BRYAN PAUL W II ET AL PO BOX 643 UMATILLA FL 32784 0643

### 2021

NOTICE OF PROPOSED
PROPERTY TAXES
AND
PROPOSED OR ADOPTED
NON-AD VALOREM ASSESSMENTS

# DO NOT PAY THIS IS NOT A BILL

\*SEE REVERSE SIDE FOR NON-AD VALOREM ASSESSMENTS AND EXPLANATIONS OF THE COLUMNS BELOW.

For more information concerning this notice, please visit our website at www.lcpafl.org.

	TAXING AUTHORITY TAX INFORMATION							
TAXING AUTHORITY 0006	PRIOR 2020 TAXABLE VALUE		INAL TAX RATE XES LAST YEAR 0006	CURRENT 2021 TAXABLE VALUE	YOUR TAX RATE AND TAXES THIS YEAR IF NO BUDGET CHANGE IS MADE		YOUR TAX RATE AND TAXES THIS YEAR IF PROPOSED BUDGET CHANGE IS MADE	
	COLUMN 1	COLUMN 2 RATE	COLUMN 3 TAXES	COLUMN 4	COLUMN 5 RATE	COLUMN 6 TAXES	COLUMN 7 RATE	COLUMN 8 TAXES
Lake County BCC General Fund	2,485	5.0327	12.51	2,485	4.8351	12.02	5.0529	12.56
Lake County MSTU Ambulance	2,485	0.4629	1.15	2,485	0.4447	1.11	0.4629	1.15
Lake County MSTU Fire	2,485	0.4704	1.17	2,485	0.4326	1.08	0.5138	1.28
Public Schools								
By State Law	2,485	3.7010	9.20	2,485	3.5371	8.79	3.5940	8.93
By Local Board	2,485	2.9980	7.45	2,485	2.8652	7.12	2.9980	7.45
Lake County MSTU Stormwater	2,485	0.4957	1.23	2,485	0.4740	1.18	0.4957	1.23
Water Management District St Johns Water Mgt Dist	2,485	0.2287	0.57	2,485	0.2189	0.54	0.2287	0.57
Voter Approved Debt Payments Lake County BCC	2,485	0.1100	0.27	2,485	0.0918	0.23	0.0918	0.23
Independent Special Districts Lake County Water Authority North Lake Hospital Dist	2,485 2,485	0.3368 0.8950	0.84 2.22	2,485 2,485	0.3229 0.8550	0.80 2.12	0.3229 1.0000	0.80 2.49
TOTAL AD VALOR	EM PROPERT	TAXES	36.61			34.99		36.69

PROPERTY APPRAISER VALUE INFORMATION							
	MARKET VALUE  ASSESSED VALUE APPLIES TO SCHOOL MILLAGE  ASSESSED VALUE APPLIES TO NON-SCHOOL MILLAGE						
PRIOR YEAR 2020	71,000	2,485	2,485				
CURRENT YEAR 2021	71,000	2,485	2,485				

ASSESSMENT REDUCTIONS	APPLIES TO	PRIOR VALUE 2020	CURRENT VALUE 2021
SAVE OUR HOMES	ALL TAXES	0	0
NON-HOMESTEAD 10% CAP	NON-SCHOOL TAXES	0	0
AGRICULTURAL CLASSIFICATION	ALL TAXES	68,515	68,515
OTHER	ALL TAXES	0	0
EXEMPTIONS	APPLIES TO	PRIOR VALUE 2020	CURRENT VALUE 2021
FIRST HOMESTEAD	ALL TAXES	0	0
ADDITIONAL HOMESTEAD	NON-SCHOOL TAXES	0	0
LIMITED INCOME SENIOR	COUNTY TAXES	0	0
LIMITED INCOME SENIOR	CITY TAXES	0	0
OTHER	ALL TAXES	0	0

If you feel the market value of the property is inaccurate or does not reflect fair market value as of January 1, 2021 or if you are entitled to an exemption or classification that is not reflected, please contact the

# Lake County Property Appraiser's Office at: 320 W. Main St., Suite A Tavares, FL 32778-3831 (352) 253-2150

If the Property Appraiser's Office is unable to resolve the matter as to the market value, classification, or an exemption, you may file a petition for adjustment with the Value Adjustment Board. Petition forms are available from the County Property Appraiser at <a href="https://www.lcpafl.org">www.lcpafl.org</a> and must be filed on or before:

	TAXING AUTHORITY HEARING INFORMATION					
TAXING AUTHORITY	PUBLIC HEARING DATE, LOCATION AND TIME					
Lake County BCC General Fund Lake County MSTU Ambulance Lake County MSTU Fire Public Schools Lake County MSTU Stormwater St Johns Water Mgt Dist Lake County BCC Lake County Water Authority North Lake Hospital Dist	September 14, 2021 5:05 PM       BCC Chambers, 315 W Main St       Tavares, FL       32778         September 14, 2021 5:05 PM       BCC Chambers, 315 W Main St       Tavares, FL       32778         September 14, 2021 5:05 PM       BCC Chambers, 315 W Main St       Tavares, FL       32778         September 13, 2021 5:05 PM       Board Rm, 201 W Burleigh Blvd       Tavares, FL       32778         September 14, 2021 5:05 PM       BCC Chambers, 315 W Main St       Tavares, FL       32778         September 14, 2021 5:05 PM       Hwy 100 West, 4049 Reid St       Palatka, FL       32177         September 8, 2021 5:05 PM       BCC Chambers, 315 W Main St       Tavares, FL       32778         September 9, 2021 5:30 PM       BCC Chambers, 315 W Main St       Tavares, FL       32778         September 9, 2021 5:30 PM       BCC Chambers, 315 W Main St       Tavares, FL       32778					

YOUR FINAL TAX BILL MAY CONTAIN NON-AD VALOREM ASSESSMENTS WHICH MAY NOT BE REFLECTED ON THIS NOTICE SUCH AS ASSESSMENTS FOR ROADS, FIRE, GARBAGE, LIGHTING, DRAINAGE, WATER, SEWAGE, OR OTHER GOVERNMENTAL SERVICES AND FACILITIES WHICH MAY BE LEVIED BY YOUR COUNTY, CITY, SPECIAL DISTRICTS OR OTHER TAXING AUTHORITY.

NOTE: Non-ad valorem assessments are placed on this notice at the request of the respective local governing boards. Your tax collector will be including them on the November tax notice. For details on particular non-ad valorem assessments contact the levying local governing boards.

NOTE: Amounts shown on this form do not reflect early payment discounts you may have received or may be eligible to receive. (Discounts are a maximum of 4 percent of the amounts shown on this form).

	NON-AD VALOREM ASSESSMENTS			
LEVYING AUTHORITY	PURPOSE OF ASSESSMENT HEARING DATE, TIME, LOCATION, CONTACT	UNITS	RATE	ASSESSMENT
TOTAL ASSESSME	ENTS			0.00

## **EXPLANATION OF 'TAXING AUTHORITY TAX INFORMATION' SECTION**

#### **COLUMN 1 - "PRIOR TAXABLE VALUE"**

This column shows the prior assessed value less all applicable exemptions used in the calculation of taxes for that specific taxing authority.

## COLUMNS 2 & 3 - "YOUR FINAL TAX RATE AND TAXES LAST YEAR"

These columns show the tax rate and taxes that applied last year to your property. These amounts were based on budgets adopted last year and your property's previous taxable value.

### COLUMN 4 - "CURRENT TAXABLE VALUE"

This column shows the current assessed value less all applicable exemptions used in the calculation of taxes for that specific taxing authority. Various taxable values in this column may indicate the impact of Limited Income Senior or the Additional Homestead Exemption. Current year taxable values are as of January 1, 2021.

### COLUMNS 5 & 6 - "YOUR TAX RATE AND TAXES IF NO BUDGET CHANGE IS MADE"

These columns show what your tax rate and taxes will be IF EACH TAXING AUTHORITY MAKES NO CHANGE TO ITS PROPERTY TAX LEVY. These amounts are based on last year's budgets and your current assessment.

## COLUMNS 7 & 8 - "YOUR TAX RATE AND TAXES IF PROPOSED BUDGET CHANGE IS MADE"

These columns show what your tax rate and taxes will be this year under the BUDGET ACTUALLY PROPOSED by each taxing authority. The proposal is NOT final and may be amended at the public hearings shown at the top of this notice. The difference between columns 6 and 8 is the tax change proposed by each local taxing authority and is NOT the result of higher assessments.

## EXPLANATION OF 'PROPERTY APPRAISER VALUE INFORMATION' SECTION

MARKET (JUST) VALUE: The most probable sale price for a property in a competitive, open market involving a willing buyer and a willing seller.

ASSESSED VALUE: The value of your property after any "assessment reductions" have been applied. This value may also reflect an agricultural classification. If "assessment reductions" are applied or an agricultural classification is granted, the assessed value may be different for School versus Non-School taxing authorities and for the purpose of calculating tax levies.

ASSESSMENT REDUCTION: Properties can receive an assessment reduction for a number of reasons including the Save Our Homes Benefit and the 10% non-homestead property assessment limitation. Agricultural Classification is not an assessment reduction. It is an assessment determined per Florida Statute 193.461.

EXEMPTIONS: Any exemption that impacts your property is listed in this section along with its corresponding exemption value. Specific dollar or percentage reductions in assessed value may be applicable to a property based upon certain qualifications of the property owner. In some cases, an exemption's value may vary depending on the taxing authority. The tax impact of an exemption value may also vary for the same taxing authority, depending on the levy (i.e. operating millage vs. debt service millage).

\*REAL ESTATE \* **ROSE ST** 18 18 27 0200 000 02004 UMATILLA, WHITCOMB'S SUB FROM W 1/4 COR OF SEC

18-18-27 RUN E 567.60 FT TO CENTE



**AK NUMBER 1692661** LONG VIRGINIA DREW 598 ROSE ST UMATILLA FL 32784-8643

## ||Ագել||Ալեւ||եեՄիսիել||ալ||Ա||Ալ||||Ասո||Ալեւոլ|Ալ

### 2021

NOTICE OF PROPOSED PROPERTY TAXES AND PROPOSED OR ADOPTED NON-AD VALOREM ASSESSMENTS

## **DO NOT PAY** THIS IS NOT A BILL

\*SEE REVERSE SIDE FOR NON-AD VALOREM ASSESSMENTS AND EXPLANATIONS OF THE COLUMNS BELOW.

For more information concerning this notice, please visit our website at www.lcpafl.org.

TAXING AUTHORITY TAX INFORMATION								
TAXING AUTHORITY 000U	PRIOR 2020 TAXABLE VALUE		INAL TAX RATE XES LAST YEAR 000U	CURRENT 2021 TAXABLE VALUE	TH IF N	RATE AND TAXES IIS YEAR O BUDGET GE IS MADE	TI IF PROP	RATE AND TAXES HIS YEAR OSED BUDGET IGE IS MADE
	COLUMN 1	COLUMN 2 RATE	COLUMN 3 TAXES	COLUMN 4	COLUMN 5 RATE	COLUMN 6 TAXES	COLUMN 7 RATE	COLUMN 8 TAXES
Lake County BCC General Fund	35,360	5.0327	177.96	35,360	4.8351	170.97	5.0529	178.67
Lake County MSTU Ambulance	35,360	0.4629	16.37	35,360	0.4447	15.72	0.4629	16.37
Dublia Oabaala								
Public Schools  By State Law	35,360	3.7010	130.87	35,360	3.5371	125.07	3.5940	127.08
By Local Board	35,360	2.9980	106.01	35,360	2.8652	101.31	2.9980	106.01
City of Umatilla	35,360	7.1089	251.37	35,360	6.8976	243.90	7.1089	251.37
Water Management District St Johns Water Mgt Dist	35,360	0.2287	8.09	35,360	0.2189	7.74	0.2287	8.09
Voter Approved Debt Payments Lake County BCC	35,360	0.1100	3.89	35,360	0.0918	3.25	0.0918	3.25
Independent Special Districts								
Lake County Water Authority North Lake Hospital Dist	35,360 35,360	0.3368 0.8950	11.91 31.65	35,360 35,360	0.3229 0.8550	11.42 30.23	0.3229 1.0000	11.42 35.36
TOTAL AD VALOR	EM PROPERT	Y TAXES	738.12			709.61		737.62

PROPERTY APPRAISER VALUE INFORMATION						
	MARKET VALUE	ASSESSED VALUE APPLIES TO SCHOOL MILLAGE	ASSESSED VALUE APPLIES TO NON-SCHOOL MILLAGE			
PRIOR YEAR 2020	35,360	35,360	35,360			
CURRENT YEAR 2021	35,360	35,360	35,360			

ASSESSMENT REDUCTIONS	APPLIES TO	PRIOR VALUE 2020	CURRENT VALUE 2021
SAVE OUR HOMES	ALL TAXES	0	0
NON-HOMESTEAD 10% CAP	NON-SCHOOL TAXES	0	0
AGRICULTURAL CLASSIFICATION	ALL TAXES	0	0
OTHER	ALL TAXES	0	0
EXEMPTIONS	APPLIES TO	PRIOR VALUE 2020	CURRENT VALUE 2021
FIRST HOMESTEAD	ALL TAXES	0	0
ADDITIONAL HOMESTEAD	NON-SCHOOL TAXES	0	0
LIMITED INCOME SENIOR	COUNTY TAXES	0	0
LIMITED INCOME SENIOR	CITY TAXES	0	0
OTHER	ALL TAXES	0	0

If you feel the market value of the property is inaccurate or does not reflect fair market value as of January 1, 2021 or if you are entitled to an exemption or classification that is not reflected, please contact the

## Lake County Property Appraiser's Office at: 320 W. Main St., Suite A Tavares, FL 32778-3831 (352) 253-2150

If the Property Appraiser's Office is unable to resolve the matter as to the market value, classification, or an exemption, you may file a petition for adjustment with the Value Adjustment Board. Petition forms are available from the County Property Appraiser at www.lcpafl.org and must be filed on or before:

TAXING AUTHORITY HEARING INFORMATION							
TAXING AUTHORITY	PUBLIC HEARING DAT	PUBLIC HEARING DATE, LOCATION AND TIME					
Lake County BCC General Fund Lake County MSTU Ambulance Public Schools City of Umatilla St Johns Water Mgt Dist Lake County BCC Lake County Water Authority North Lake Hospital Dist	September 13, 2021 5:05 PM       Board Rm, 201         September 7, 2021 6:00 PM       City Hall, 1 September 14, 2021 5:05 PM         Hwy 100 West, September 14, 2021 5:05 PM       BCC Chambers,	315 W Main St Tav W Burleigh Blvd Tav Central Ave Uma 4049 Reid St Pal 315 W Main St Tav 315 W Main St Tav	rares, FL 32778 rares, FL 32778 rares, FL 32778 ratilla, FL 32784 ratka, FL 32177 rares, FL 32778 rares, FL 32778 rares, FL 32778				

YOUR FINAL TAX BILL MAY CONTAIN NON-AD VALOREM ASSESSMENTS WHICH MAY NOT BE REFLECTED ON THIS NOTICE SUCH AS ASSESSMENTS FOR ROADS, FIRE, GARBAGE, LIGHTING, DRAINAGE, WATER, SEWAGE, OR OTHER GOVERNMENTAL SERVICES AND FACILITIES WHICH MAY BE LEVIED BY YOUR COUNTY, CITY, SPECIAL DISTRICTS OR OTHER TAXING AUTHORITY.

NOTE: Non-ad valorem assessments are placed on this notice at the request of the respective local governing boards. Your tax collector will be including them on the November tax notice. For details on particular non-ad valorem assessments contact the levying local governing boards.

NOTE: Amounts shown on this form do not reflect early payment discounts you may have received or may be eligible to receive. (Discounts are a maximum of 4 percent of the amounts shown on this form).

NON-AD VALOREM ASSESSMENTS							
LEVYING AUTHORITY	PURPOSE OF ASSESSMENT HEARING DATE, TIME, LOCATION, CONTACT	UNITS	RATE	ASSESSMENT			
			_				
TOTAL ASSESSM	ENTS		_	0.00			

## **EXPLANATION OF 'TAXING AUTHORITY TAX INFORMATION' SECTION**

#### **COLUMN 1 - "PRIOR TAXABLE VALUE"**

This column shows the prior assessed value less all applicable exemptions used in the calculation of taxes for that specific taxing authority.

## COLUMNS 2 & 3 - "YOUR FINAL TAX RATE AND TAXES LAST YEAR"

These columns show the tax rate and taxes that applied last year to your property. These amounts were based on budgets adopted last year and your property's previous taxable value.

### COLUMN 4 - "CURRENT TAXABLE VALUE"

This column shows the current assessed value less all applicable exemptions used in the calculation of taxes for that specific taxing authority. Various taxable values in this column may indicate the impact of Limited Income Senior or the Additional Homestead Exemption. Current year taxable values are as of January 1, 2021.

### COLUMNS 5 & 6 - "YOUR TAX RATE AND TAXES IF NO BUDGET CHANGE IS MADE"

These columns show what your tax rate and taxes will be IF EACH TAXING AUTHORITY MAKES NO CHANGE TO ITS PROPERTY TAX LEVY. These amounts are based on last year's budgets and your current assessment.

## COLUMNS 7 & 8 - "YOUR TAX RATE AND TAXES IF PROPOSED BUDGET CHANGE IS MADE"

These columns show what your tax rate and taxes will be this year under the BUDGET ACTUALLY PROPOSED by each taxing authority. The proposal is NOT final and may be amended at the public hearings shown at the top of this notice. The difference between columns 6 and 8 is the tax change proposed by each local taxing authority and is NOT the result of higher assessments.

## EXPLANATION OF 'PROPERTY APPRAISER VALUE INFORMATION' SECTION

MARKET (JUST) VALUE: The most probable sale price for a property in a competitive, open market involving a willing buyer and a willing seller.

ASSESSED VALUE: The value of your property after any "assessment reductions" have been applied. This value may also reflect an agricultural classification. If "assessment reductions" are applied or an agricultural classification is granted, the assessed value may be different for School versus Non-School taxing authorities and for the purpose of calculating tax levies.

ASSESSMENT REDUCTION: Properties can receive an assessment reduction for a number of reasons including the Save Our Homes Benefit and the 10% non-homestead property assessment limitation. Agricultural Classification is not an assessment reduction. It is an assessment determined per Florida Statute 193.461.

EXEMPTIONS: Any exemption that impacts your property is listed in this section along with its corresponding exemption value. Specific dollar or percentage reductions in assessed value may be applicable to a property based upon certain qualifications of the property owner. In some cases, an exemption's value may vary depending on the taxing authority. The tax impact of an exemption value may also vary for the same taxing authority, depending on the levy (i.e. operating millage vs. debt service millage).

\*REAL ESTATE \*
EAST FOURTH AVE
08 18 27 0100 075 04300
EAST UMATILLA PB 6 PG 87-95 LOTS 43, 44, 45, 46 BLK 75
ORB 1067 PG 293

AK NUMBER 3920779 LONG VIRGINIA DREW 598 ROSE ST UMATILLA FL 32784 8634

### 2021

NOTICE OF PROPOSED
PROPERTY TAXES
AND
PROPOSED OR ADOPTED
NON-AD VALOREM ASSESSMENTS

# DO NOT PAY THIS IS NOT A BILL

\*SEE REVERSE SIDE FOR NON-AD VALOREM ASSESSMENTS AND EXPLANATIONS OF THE COLUMNS BELOW.

For more information concerning this notice, please visit our website at www.lcpafl.org.

	TAXING AUTHORITY TAX INFORMATION							
TAXING AUTHORITY 0006	PRIOR 2020 TAXABLE VALUE		INAL TAX RATE XES LAST YEAR 0006	CURRENT 2021 TAXABLE VALUE	TI IF N	RATE AND TAXES IIS YEAR O BUDGET GE IS MADE	TI IF PROP	RATE AND TAXES HIS YEAR OSED BUDGET IGE IS MADE
	COLUMN 1	COLUMN 2 RATE	COLUMN 3 TAXES	COLUMN 4	COLUMN 5 RATE	COLUMN 6 TAXES	COLUMN 7 RATE	COLUMN 8 TAXES
Lake County BCC General Fund	329	5.0327	1.66	362	4.8351	1.75	5.0529	1.83
Lake County MSTU Ambulance	329	0.4629	0.15	362	0.4447	0.16	0.4629	0.17
Lake County MSTU Fire	329	0.4704	0.15	362	0.4326	0.16	0.5138	0.19
Public Schools								
By State Law	14,643	3.7010	54.19	14,643	3.5371	51.79	3.5940	52.63
By Local Board	14,643	2.9980	43.90	14,643	2.8652	41.96	2.9980	43.90
Lake County MSTU Stormwater	329	0.4957	0.16	362	0.4740	0.17	0.4957	0.18
Water Management District St Johns Water Mgt Dist	329	0.2287	0.08	362	0.2189	0.08	0.2287	0.08
Voter Approved Debt Payments Lake County BCC	329	0.1100	0.04	362	0.0918	0.03	0.0918	0.03
Independent Special Districts Lake County Water Authority North Lake Hospital Dist	329 329	0.3368 0.8950	0.11 0.29	362 362	0.3229 0.8550	0.12 0.31	0.3229 1.0000	0.12 0.36
TOTAL AD VALOR	EM PROPERT	Y TAXES	100.73			96.53		99.49

PROPERTY APPRAISER VALUE INFORMATION						
	MARKET VALUE	ASSESSED VALUE APPLIES TO SCHOOL MILLAGE	ASSESSED VALUE APPLIES TO NON-SCHOOL MILLAGE			
PRIOR YEAR 2020	14,643	14,643	329			
CURRENT YEAR 2021	14,643	14,643	362			

ASSESSMENT REDUCTIONS	APPLIES TO	PRIOR VALUE 2020	CURRENT VALUE 2021
SAVE OUR HOMES	ALL TAXES	0	0
NON-HOMESTEAD 10% CAP	NON-SCHOOL TAXES	14,314	14,281
AGRICULTURAL CLASSIFICATION	ALL TAXES	0	0
OTHER	ALL TAXES	0	0
EXEMPTIONS	APPLIES TO	PRIOR VALUE 2020	CURRENT VALUE 2021
FIRST HOMESTEAD	ALL TAXES	0	0
ADDITIONAL HOMESTEAD	NON-SCHOOL TAXES	0	0
LIMITED INCOME SENIOR	COUNTY TAXES	0	0
LIMITED INCOME SENIOR	CITY TAXES	0	0
OTHER	ALL TAXES	0	0

If you feel the market value of the property is inaccurate or does not reflect fair market value as of January 1, 2021 or if you are entitled to an exemption or classification that is not reflected, please contact the

# Lake County Property Appraiser's Office at: 320 W. Main St., Suite A Tavares, FL 32778-3831 (352) 253-2150

If the Property Appraiser's Office is unable to resolve the matter as to the market value, classification, or an exemption, you may file a petition for adjustment with the Value Adjustment Board. Petition forms are available from the County Property Appraiser at <a href="https://www.lcpafl.org">www.lcpafl.org</a> and must be filed on or before:

TAXING AUTHORITY HEARING INFORMATION						
TAXING AUTHORITY	PUBLIC HEARING DATE, LOCATION AND TIME					
Lake County BCC General Fund Lake County MSTU Ambulance Lake County MSTU Fire Public Schools Lake County MSTU Stormwater St Johns Water Mgt Dist Lake County BCC Lake County Water Authority North Lake Hospital Dist	September 14, 2021 5:05 PM       BCC Chambers, 315 W Main St       Tavares, FL       32778         September 14, 2021 5:05 PM       BCC Chambers, 315 W Main St       Tavares, FL       32778         September 14, 2021 5:05 PM       BCC Chambers, 315 W Main St       Tavares, FL       32778         September 13, 2021 5:05 PM       Board Rm, 201 W Burleigh Blvd       Tavares, FL       32778         September 14, 2021 5:05 PM       BCC Chambers, 315 W Main St       Tavares, FL       32778         September 14, 2021 5:05 PM       Hwy 100 West, 4049 Reid St       Palatka, FL       32177         September 8, 2021 5:05 PM       BCC Chambers, 315 W Main St       Tavares, FL       32778         September 9, 2021 5:30 PM       BCC Chambers, 315 W Main St       Tavares, FL       32778         September 9, 2021 5:30 PM       BCC Chambers, 315 W Main St       Tavares, FL       32778					

YOUR FINAL TAX BILL MAY CONTAIN NON-AD VALOREM ASSESSMENTS WHICH MAY NOT BE REFLECTED ON THIS NOTICE SUCH AS ASSESSMENTS FOR ROADS, FIRE, GARBAGE, LIGHTING, DRAINAGE, WATER, SEWAGE, OR OTHER GOVERNMENTAL SERVICES AND FACILITIES WHICH MAY BE LEVIED BY YOUR COUNTY, CITY, SPECIAL DISTRICTS OR OTHER TAXING AUTHORITY.

NOTE: Non-ad valorem assessments are placed on this notice at the request of the respective local governing boards. Your tax collector will be including them on the November tax notice. For details on particular non-ad valorem assessments contact the levying local governing boards.

NOTE: Amounts shown on this form do not reflect early payment discounts you may have received or may be eligible to receive. (Discounts are a maximum of 4 percent of the amounts shown on this form).

NON-AD VALOREM ASSESSMENTS							
LEVYING AUTHORITY	PURPOSE OF ASSESSMENT HEARING DATE, TIME, LOCATION, CONTACT	UNITS	RATE	ASSESSMENT			
TOTAL ASSESSMENTS							

## **EXPLANATION OF 'TAXING AUTHORITY TAX INFORMATION' SECTION**

#### **COLUMN 1 - "PRIOR TAXABLE VALUE"**

This column shows the prior assessed value less all applicable exemptions used in the calculation of taxes for that specific taxing authority.

## COLUMNS 2 & 3 - "YOUR FINAL TAX RATE AND TAXES LAST YEAR"

These columns show the tax rate and taxes that applied last year to your property. These amounts were based on budgets adopted last year and your property's previous taxable value.

### COLUMN 4 - "CURRENT TAXABLE VALUE"

This column shows the current assessed value less all applicable exemptions used in the calculation of taxes for that specific taxing authority. Various taxable values in this column may indicate the impact of Limited Income Senior or the Additional Homestead Exemption. Current year taxable values are as of January 1, 2021.

### COLUMNS 5 & 6 - "YOUR TAX RATE AND TAXES IF NO BUDGET CHANGE IS MADE"

These columns show what your tax rate and taxes will be IF EACH TAXING AUTHORITY MAKES NO CHANGE TO ITS PROPERTY TAX LEVY. These amounts are based on last year's budgets and your current assessment.

## COLUMNS 7 & 8 - "YOUR TAX RATE AND TAXES IF PROPOSED BUDGET CHANGE IS MADE"

These columns show what your tax rate and taxes will be this year under the BUDGET ACTUALLY PROPOSED by each taxing authority. The proposal is NOT final and may be amended at the public hearings shown at the top of this notice. The difference between columns 6 and 8 is the tax change proposed by each local taxing authority and is NOT the result of higher assessments.

## EXPLANATION OF 'PROPERTY APPRAISER VALUE INFORMATION' SECTION

MARKET (JUST) VALUE: The most probable sale price for a property in a competitive, open market involving a willing buyer and a willing seller.

ASSESSED VALUE: The value of your property after any "assessment reductions" have been applied. This value may also reflect an agricultural classification. If "assessment reductions" are applied or an agricultural classification is granted, the assessed value may be different for School versus Non-School taxing authorities and for the purpose of calculating tax levies.

ASSESSMENT REDUCTION: Properties can receive an assessment reduction for a number of reasons including the Save Our Homes Benefit and the 10% non-homestead property assessment limitation. Agricultural Classification is not an assessment reduction. It is an assessment determined per Florida Statute 193.461.

EXEMPTIONS: Any exemption that impacts your property is listed in this section along with its corresponding exemption value. Specific dollar or percentage reductions in assessed value may be applicable to a property based upon certain qualifications of the property owner. In some cases, an exemption's value may vary depending on the taxing authority. The tax impact of an exemption value may also vary for the same taxing authority, depending on the levy (i.e. operating millage vs. debt service millage).

\*REAL ESTATE \*
15949 STATE ROAD 50
27 22 26 0001 000 01100
BEGIN AT THE NORTHEAST CORNER OF SECTION 27
TOWNSHIP 22 SOUTH RANGE 26 EAST RUN



AK NUMBER 2585013 CLERMONT MOTORS LLC 15859 STATE ROAD 50 CLERMONT FL 34711-9533

ուկիիկիկիկինութիմինինիկիկիկիկիկիկիկիկիկի

### 2021

NOTICE OF PROPOSED
PROPERTY TAXES
AND
PROPOSED OR ADOPTED
NON-AD VALOREM ASSESSMENTS

# DO NOT PAY THIS IS NOT A BILL

\*SEE REVERSE SIDE FOR NON-AD VALOREM ASSESSMENTS AND EXPLANATIONS OF THE COLUMNS BELOW.

For more information concerning this notice, please visit our website at www.lcpafl.org.

	TAXING AUTHORITY TAX INFORMATION							
TAXING AUTHORITY 000C	PRIOR 2020 TAXABLE VALUE		NAL TAX RATE XES LAST YEAR 000C	CURRENT 2021 TAXABLE VALUE	TI IF N	RATE AND TAXES HIS YEAR O BUDGET IGE IS MADE	IF PROP	RATE AND TAXES HIS YEAR OSED BUDGET IGE IS MADE
	COLUMN 1	COLUMN 2 RATE	COLUMN 3 TAXES	COLUMN 4	COLUMN 5 RATE	COLUMN 6 TAXES	COLUMN 7 RATE	COLUMN 8 TAXES
Lake County BCC General Fund Lake County MSTU Ambulance	1,939,479 1,939,479	5.0327 0.4629	9,760.82 897.78	2,133,427 2,133,427	4.8351 0.4447	10,315.33 948.73	5.0529 0.4629	10,779.99 987.56
Public Schools By State Law By Local Board	2,070,553 2,070,553	3.7010 2.9980	7,663.12 6,207.52	2,193,395 2,193,395	3.5371 2.8652	7,758.26 6,284.52	3.5940 2.9980	7,883.06 6,575.80
City of Clermont	1,939,479	4.2061	8,157.64	2,133,427	4.0456	8,630.99	4.2061	8,973.41
Water Management District St Johns Water Mgt Dist	1,939,479	0.2287	443.56	2,133,427	0.2189	467.01	0.2287	487.91
Voter Approved Debt Payments Lake County BCC	1,939,479	0.1100	213.34	2,133,427	0.0918	195.85	0.0918	195.85
Independent Special Districts Lake County Water Authority	1,939,479	0.3368	653.22	2,133,427	0.3229	688.88	0.3229	688.88
TOTAL AD VALOR	EM PROPERT	Y TAXES	33,997.00			35,289.57		36,572.46

PROPERTY APPRAISER VALUE INFORMATION							
	MARKET VALUE	ASSESSED VALUE APPLIES TO SCHOOL MILLAGE	ASSESSED VALUE APPLIES TO NON-SCHOOL MILLAGE				
PRIOR YEAR 2020	2,070,553	2,070,553	1,939,479				
CURRENT YEAR 2021	2,193,395	2,193,395	2,133,427				

ASSESSMENT REDUCTIONS	APPLIES TO	PRIOR VALUE 2020	CURRENT VALUE 2021
SAVE OUR HOMES	ALL TAXES	0	0
NON-HOMESTEAD 10% CAP	NON-SCHOOL TAXES	131,074	59,968
AGRICULTURAL CLASSIFICATION	ALL TAXES	0	0
OTHER	ALL TAXES	0	0
EXEMPTIONS	APPLIES TO	PRIOR VALUE 2020	CURRENT VALUE 2021
FIRST HOMESTEAD	ALL TAXES	0	0
ADDITIONAL HOMESTEAD	NON-SCHOOL TAXES	0	0
LIMITED INCOME SENIOR	COUNTY TAXES	0	0
LIMITED INCOME SENIOR	CITY TAXES	0	0
OTHER	ALL TAXES	0	0

If you feel the market value of the property is inaccurate or does not reflect fair market value as of January 1, 2021 or if you are entitled to an exemption or classification that is not reflected, please contact the

# Lake County Property Appraiser's Office at: 320 W. Main St., Suite A Tavares, FL 32778-3831 (352) 253-2150

If the Property Appraiser's Office is unable to resolve the matter as to the market value, classification, or an exemption, you may file a petition for adjustment with the Value Adjustment Board. Petition forms are available from the County Property Appraiser at <a href="https://www.lcpafl.org">www.lcpafl.org</a> and must be filed on or before:

	TAXING AUTHORITY HEARING INFORMATION		
TAXING AUTHORITY	PUBLIC HEARING DATE, LOCATION	ON AND TIME	
Lake County BCC General Fund Lake County MSTU Ambulance Public Schools City of Clermont St Johns Water Mgt Dist Lake County BCC Lake County Water Authority	September 14, 2021 5:05 PM       BCC Chambers, 315 W Mai         September 14, 2021 5:05 PM       BCC Chambers, 315 W Mai         September 13, 2021 5:05 PM       Board Rm, 201 W Burleig         September 8, 2021 6:30 PM       City Hall, 685 W Montro         September 14, 2021 5:05 PM       Hwy 100 West, 4049 Reid         September 8, 2021 5:05 PM       BCC Chambers, 315 W Mai         BCC Chambers, 315 W Mai       BCC Chambers, 315 W Mai	n St Tavares, FL 32778 th Blvd Tavares, FL 32778 tse St Clermont, FL 34711 l St Palatka, FL 32177 n St Tavares, FL 32778	

YOUR FINAL TAX BILL MAY CONTAIN NON-AD VALOREM ASSESSMENTS WHICH MAY NOT BE REFLECTED ON THIS NOTICE SUCH AS ASSESSMENTS FOR ROADS, FIRE, GARBAGE, LIGHTING, DRAINAGE, WATER, SEWAGE, OR OTHER GOVERNMENTAL SERVICES AND FACILITIES WHICH MAY BE LEVIED BY YOUR COUNTY, CITY, SPECIAL DISTRICTS OR OTHER TAXING AUTHORITY.

NOTE: Non-ad valorem assessments are placed on this notice at the request of the respective local governing boards. Your tax collector will be including them on the November tax notice. For details on particular non-ad valorem assessments contact the levying local governing boards.

NOTE: Amounts shown on this form do not reflect early payment discounts you may have received or may be eligible to receive. (Discounts are a maximum of 4 percent of the amounts shown on this form).

	NON-AD VALOREM ASSESSMENTS			
LEVYING AUTHORITY	PURPOSE OF ASSESSMENT HEARING DATE, TIME, LOCATION, CONTACT	UNITS	RATE	ASSESSMENT
TOTAL ASSESSMI	ENTS			0.00

## **EXPLANATION OF 'TAXING AUTHORITY TAX INFORMATION' SECTION**

#### **COLUMN 1 - "PRIOR TAXABLE VALUE"**

This column shows the prior assessed value less all applicable exemptions used in the calculation of taxes for that specific taxing authority.

## COLUMNS 2 & 3 - "YOUR FINAL TAX RATE AND TAXES LAST YEAR"

These columns show the tax rate and taxes that applied last year to your property. These amounts were based on budgets adopted last year and your property's previous taxable value.

### COLUMN 4 - "CURRENT TAXABLE VALUE"

This column shows the current assessed value less all applicable exemptions used in the calculation of taxes for that specific taxing authority. Various taxable values in this column may indicate the impact of Limited Income Senior or the Additional Homestead Exemption. Current year taxable values are as of January 1, 2021.

### COLUMNS 5 & 6 - "YOUR TAX RATE AND TAXES IF NO BUDGET CHANGE IS MADE"

These columns show what your tax rate and taxes will be IF EACH TAXING AUTHORITY MAKES NO CHANGE TO ITS PROPERTY TAX LEVY. These amounts are based on last year's budgets and your current assessment.

## COLUMNS 7 & 8 - "YOUR TAX RATE AND TAXES IF PROPOSED BUDGET CHANGE IS MADE"

These columns show what your tax rate and taxes will be this year under the BUDGET ACTUALLY PROPOSED by each taxing authority. The proposal is NOT final and may be amended at the public hearings shown at the top of this notice. The difference between columns 6 and 8 is the tax change proposed by each local taxing authority and is NOT the result of higher assessments.

## EXPLANATION OF 'PROPERTY APPRAISER VALUE INFORMATION' SECTION

MARKET (JUST) VALUE: The most probable sale price for a property in a competitive, open market involving a willing buyer and a willing seller.

ASSESSED VALUE: The value of your property after any "assessment reductions" have been applied. This value may also reflect an agricultural classification. If "assessment reductions" are applied or an agricultural classification is granted, the assessed value may be different for School versus Non-School taxing authorities and for the purpose of calculating tax levies.

ASSESSMENT REDUCTION: Properties can receive an assessment reduction for a number of reasons including the Save Our Homes Benefit and the 10% non-homestead property assessment limitation. Agricultural Classification is not an assessment reduction. It is an assessment determined per Florida Statute 193.461.

EXEMPTIONS: Any exemption that impacts your property is listed in this section along with its corresponding exemption value. Specific dollar or percentage reductions in assessed value may be applicable to a property based upon certain qualifications of the property owner. In some cases, an exemption's value may vary depending on the taxing authority. The tax impact of an exemption value may also vary for the same taxing authority, depending on the levy (i.e. operating millage vs. debt service millage).

\*REAL ESTATE \*
15859 STATE ROAD 50
27 22 26 0001 000 00101
FROM N 1/4 COR RUN S 89-13-47 E 1340.20 FT TO E LINE OF GREATER HILLS PHASE 1 PB



AK NUMBER 3329198 CLERMONT MOTORS LLC 15859 STATE ROAD 50 CLERMONT FL 34711

### 2021

NOTICE OF PROPOSED
PROPERTY TAXES
AND
PROPOSED OR ADOPTED
NON-AD VALOREM ASSESSMENTS

# DO NOT PAY THIS IS NOT A BILL

\*SEE REVERSE SIDE FOR NON-AD VALOREM ASSESSMENTS AND EXPLANATIONS OF THE COLUMNS BELOW.

For more information concerning this notice, please visit our website at www.lcpafl.org.

	TAXING AUTHORITY TAX INFORMATION							
TAXING AUTHORITY 000C	PRIOR 2020 TAXABLE VALUE		YOUR FINAL TAX RATE CU AND TAXES LAST YEAR 000C		YOUR TAX RATE AND TAXES THIS YEAR IF NO BUDGET CHANGE IS MADE		IF PROP	RATE AND TAXES HIS YEAR OSED BUDGET IGE IS MADE
	COLUMN 1	COLUMN 2 RATE	COLUMN 3 TAXES	COLUMN 4	COLUMN 5 RATE	COLUMN 6 TAXES	COLUMN 7 RATE	COLUMN 8 TAXES
Lake County BCC General Fund Lake County MSTU Ambulance	5,747,118 5,747,118	5.0327 0.4629	28,923.52 2,660.34	6,112,312 6,112,312	4.8351 0.4447	29,553.64 2,718.15	5.0529 0.4629	30,884.90 2,829.39
Public Schools By State Law By Local Board	5,747,118 5,747,118	3.7010 2.9980	21,270.08 17,229.86	6,112,312 6,112,312	3.5371 2.8652	21,619.86 17,513.00	3.5940 2.9980	21,967.65 18,324.71
City of Clermont	5,747,118	4.2061	24,172.95	6,112,312	4.0456	24,727.97	4.2061	25,709.00
Water Management District St Johns Water Mgt Dist	5,747,118	0.2287	1,314.37	6,112,312	0.2189	1,337.99	0.2287	1,397.89
Voter Approved Debt Payments Lake County BCC	5,747,118	0.1100	632.18	6,112,312	0.0918	561.11	0.0918	561.11
Independent Special Districts Lake County Water Authority	5,747,118	0.3368	1,935.63	6,112,312	0.3229	1,973.67	0.3229	1,973.67
TOTAL AD VALOR	EM PROPERT	Y TAXES	98,138.93			100,005.39		103,648.32

PROPERTY APPRAISER VALUE INFORMATION				
	MARKET ASSESSED VALUE APPLIES TO SCHOOL MILLAGE ASSESSED VALUE APPLIES TO NON-SCHOOL MILLAGE			
PRIOR YEAR 2020	5,747,118	5,747,118	5,747,118	
CURRENT YEAR 2021	6,112,312	6,112,312	6,112,312	

ASSESSMENT REDUCTIONS	APPLIES TO	PRIOR VALUE 2020	CURRENT VALUE 2021
SAVE OUR HOMES	ALL TAXES	0	0
NON-HOMESTEAD 10% CAP	NON-SCHOOL TAXES	0	0
AGRICULTURAL CLASSIFICATION	ALL TAXES	0	0
OTHER	ALL TAXES	0	0
EXEMPTIONS	APPLIES TO	PRIOR VALUE 2020	CURRENT VALUE 2021
FIRST HOMESTEAD	ALL TAXES	0	0
ADDITIONAL HOMESTEAD	NON-SCHOOL TAXES	0	0
LIMITED INCOME SENIOR	COUNTY TAXES	0	0
LIMITED INCOME SENIOR	CITY TAXES	0	0
OTHER	ALL TAXES	0	0

If you feel the market value of the property is inaccurate or does not reflect fair market value as of January 1, 2021 or if you are entitled to an exemption or classification that is not reflected, please contact the

# Lake County Property Appraiser's Office at: 320 W. Main St., Suite A Tavares, FL 32778-3831 (352) 253-2150

If the Property Appraiser's Office is unable to resolve the matter as to the market value, classification, or an exemption, you may file a petition for adjustment with the Value Adjustment Board. Petition forms are available from the County Property Appraiser at <a href="https://www.lcpafl.org">www.lcpafl.org</a> and must be filed on or before:

	TAXING AUTHORITY HEARING INFORMATION		
TAXING AUTHORITY	PUBLIC HEARING DATE, LOCATION	ON AND TIME	
Lake County BCC General Fund Lake County MSTU Ambulance Public Schools City of Clermont St Johns Water Mgt Dist Lake County BCC Lake County Water Authority	September 14, 2021 5:05 PM       BCC Chambers, 315 W Mai         September 14, 2021 5:05 PM       BCC Chambers, 315 W Mai         September 13, 2021 5:05 PM       Board Rm, 201 W Burleig         September 8, 2021 6:30 PM       City Hall, 685 W Montro         September 14, 2021 5:05 PM       Hwy 100 West, 4049 Reid         September 8, 2021 5:05 PM       BCC Chambers, 315 W Mai         BCC Chambers, 315 W Mai       BCC Chambers, 315 W Mai	n St Tavares, FL 32778 th Blvd Tavares, FL 32778 tse St Clermont, FL 34711 l St Palatka, FL 32177 n St Tavares, FL 32778	

YOUR FINAL TAX BILL MAY CONTAIN NON-AD VALOREM ASSESSMENTS WHICH MAY NOT BE REFLECTED ON THIS NOTICE SUCH AS ASSESSMENTS FOR ROADS, FIRE, GARBAGE, LIGHTING, DRAINAGE, WATER, SEWAGE, OR OTHER GOVERNMENTAL SERVICES AND FACILITIES WHICH MAY BE LEVIED BY YOUR COUNTY, CITY, SPECIAL DISTRICTS OR OTHER TAXING AUTHORITY.

NOTE: Non-ad valorem assessments are placed on this notice at the request of the respective local governing boards. Your tax collector will be including them on the November tax notice. For details on particular non-ad valorem assessments contact the levying local governing boards.

NOTE: Amounts shown on this form do not reflect early payment discounts you may have received or may be eligible to receive. (Discounts are a maximum of 4 percent of the amounts shown on this form).

	NON-AD VALOREM ASSESSMENTS			
LEVYING AUTHORITY	PURPOSE OF ASSESSMENT HEARING DATE, TIME, LOCATION, CONTACT	UNITS	RATE	ASSESSMENT
TOTAL ASSESSMI	ENTS			0.00

## **EXPLANATION OF 'TAXING AUTHORITY TAX INFORMATION' SECTION**

#### **COLUMN 1 - "PRIOR TAXABLE VALUE"**

This column shows the prior assessed value less all applicable exemptions used in the calculation of taxes for that specific taxing authority.

## COLUMNS 2 & 3 - "YOUR FINAL TAX RATE AND TAXES LAST YEAR"

These columns show the tax rate and taxes that applied last year to your property. These amounts were based on budgets adopted last year and your property's previous taxable value.

### COLUMN 4 - "CURRENT TAXABLE VALUE"

This column shows the current assessed value less all applicable exemptions used in the calculation of taxes for that specific taxing authority. Various taxable values in this column may indicate the impact of Limited Income Senior or the Additional Homestead Exemption. Current year taxable values are as of January 1, 2021.

### COLUMNS 5 & 6 - "YOUR TAX RATE AND TAXES IF NO BUDGET CHANGE IS MADE"

These columns show what your tax rate and taxes will be IF EACH TAXING AUTHORITY MAKES NO CHANGE TO ITS PROPERTY TAX LEVY. These amounts are based on last year's budgets and your current assessment.

## COLUMNS 7 & 8 - "YOUR TAX RATE AND TAXES IF PROPOSED BUDGET CHANGE IS MADE"

These columns show what your tax rate and taxes will be this year under the BUDGET ACTUALLY PROPOSED by each taxing authority. The proposal is NOT final and may be amended at the public hearings shown at the top of this notice. The difference between columns 6 and 8 is the tax change proposed by each local taxing authority and is NOT the result of higher assessments.

## EXPLANATION OF 'PROPERTY APPRAISER VALUE INFORMATION' SECTION

MARKET (JUST) VALUE: The most probable sale price for a property in a competitive, open market involving a willing buyer and a willing seller.

ASSESSED VALUE: The value of your property after any "assessment reductions" have been applied. This value may also reflect an agricultural classification. If "assessment reductions" are applied or an agricultural classification is granted, the assessed value may be different for School versus Non-School taxing authorities and for the purpose of calculating tax levies.

ASSESSMENT REDUCTION: Properties can receive an assessment reduction for a number of reasons including the Save Our Homes Benefit and the 10% non-homestead property assessment limitation. Agricultural Classification is not an assessment reduction. It is an assessment determined per Florida Statute 193.461.

EXEMPTIONS: Any exemption that impacts your property is listed in this section along with its corresponding exemption value. Specific dollar or percentage reductions in assessed value may be applicable to a property based upon certain qualifications of the property owner. In some cases, an exemption's value may vary depending on the taxing authority. The tax impact of an exemption value may also vary for the same taxing authority, depending on the levy (i.e. operating millage vs. debt service millage).

\*REAL ESTATE \*
33827 OVERTON DR
14 19 25 0100 000 02100
COUNTRY CLUB VIEW SUB, FIRST ADD LOT 21 PB 14 PG 37
ORB 5272 PG 258



AK NUMBER 1225451
DAVID J PROPERTIES LLC
9518 MID SUMMER LN
LEESBURG FL 34788-3698

## յրուկցիկոլիկովիկությին այդիկիկին բոլելուհինուի

### 2021

NOTICE OF PROPOSED
PROPERTY TAXES
AND
PROPOSED OR ADOPTED
NON-AD VALOREM ASSESSMENTS

# DO NOT PAY THIS IS NOT A BILL

\*SEE REVERSE SIDE FOR NON-AD VALOREM ASSESSMENTS AND EXPLANATIONS OF THE COLUMNS BELOW.

For more information concerning this notice, please visit our website at www.lcpafl.org.

	TAXING AUTHORITY TAX INFORMATION							
TAXING AUTHORITY 0001	PRIOR 2020 TAXABLE VALUE	YOUR FINAL TAX RATE E AND TAXES LAST YEAR 0001  CURRENT 2021 THIS YEAR IF NO BUDGET CHANGE IS MADE		IF PROP	RATE AND TAXES HIS YEAR OSED BUDGET GE IS MADE			
	COLUMN 1	COLUMN 2 RATE	COLUMN 3 TAXES	COLUMN 4	COLUMN 5 RATE	COLUMN 6 TAXES	COLUMN 7 RATE	COLUMN 8 TAXES
Lake County BCC General Fund	48,750	5.0327	245.34	48,750	4.8351	235.71	5.0529	246.33
Lake County MSTU Ambulance	48,750	0.4629	22.57	48,750	0.4447	21.68	0.4629	22.57
Lake County MSTU Fire	48,750	0.4704	22.93	48,750	0.4326	21.09	0.5138	25.05
Public Schools								
By State Law	48,750	3.7010	180.42	48,750	3.5371	172.43	3.5940	175.21
By Local Board	48,750	2.9980	146.15	48,750	2.8652	139.68	2.9980	146.15
Lake County MSTU Stormwater	48,750	0.4957	24.17	48,750	0.4740	23.11	0.4957	24.17
Water Management District St Johns Water Mgt Dist	48,750	0.2287	11.15	48,750	0.2189	10.67	0.2287	11.15
Voter Approved Debt Payments Lake County BCC	48,750	0.1100	5.36	48,750	0.0918	4.48	0.0918	4.48
Independent Special Districts								
Lake County Water Authority	48,750	0.3368	16.42	48,750	0.3229	15.74	0.3229	15.74
North Lake Hospital Dist	48,750	0.8950	43.63	48,750	0.8550	41.68	1.0000	48.75
TOTAL AD VALOR	EM PROPERT	Y TAXES	718.14			686.27		719.60

PROPERTY APPRAISER VALUE INFORMATION				
	MARKET VALUE  ASSESSED VALUE APPLIES TO SCHOOL MILLAGE  ASSESSED VALUE APPLIES TO NON-SCHOOL MILL			
PRIOR YEAR 2020	48,750	48,750	48,750	
CURRENT YEAR 2021	48,750	48,750	48,750	

ASSESSMENT REDUCTIONS	APPLIES TO	PRIOR VALUE 2020	CURRENT VALUE 2021
SAVE OUR HOMES	ALL TAXES	0	0
NON-HOMESTEAD 10% CAP	NON-SCHOOL TAXES	0	0
AGRICULTURAL CLASSIFICATION	ALL TAXES	0	0
OTHER	ALL TAXES	0	0
EXEMPTIONS	APPLIES TO	PRIOR VALUE 2020	CURRENT VALUE 2021
FIRST HOMESTEAD	ALL TAXES	0	0
ADDITIONAL HOMESTEAD	NON-SCHOOL TAXES	0	0
LIMITED INCOME SENIOR	COUNTY TAXES	0	0
LIMITED INCOME SENIOR	CITY TAXES	0	0
OTHER	ALL TAXES	0	0

If you feel the market value of the property is inaccurate or does not reflect fair market value as of January 1, 2021 or if you are entitled to an exemption or classification that is not reflected, please contact the

# Lake County Property Appraiser's Office at: 320 W. Main St., Suite A Tavares, FL 32778-3831 (352) 253-2150

If the Property Appraiser's Office is unable to resolve the matter as to the market value, classification, or an exemption, you may file a petition for adjustment with the Value Adjustment Board. Petition forms are available from the County Property Appraiser at <a href="https://www.lcpafl.org">www.lcpafl.org</a> and must be filed on or before:

	TAXING AUTHORITY HEARING INFORMATION		
TAXING AUTHORITY	PUBLIC HEARING DATE, LOCATION AND TIME		
Lake County BCC General Fund Lake County MSTU Ambulance Lake County MSTU Fire Public Schools Lake County MSTU Stormwater St Johns Water Mgt Dist Lake County BCC Lake County Water Authority North Lake Hospital Dist	September 14, 2021 5:05 PM       BCC Chambers, 315 W Main St       Tavares, FL       32778         September 14, 2021 5:05 PM       BCC Chambers, 315 W Main St       Tavares, FL       32778         September 14, 2021 5:05 PM       BCC Chambers, 315 W Main St       Tavares, FL       32778         September 13, 2021 5:05 PM       Board Rm, 201 W Burleigh Blvd       Tavares, FL       32778         September 14, 2021 5:05 PM       BCC Chambers, 315 W Main St       Tavares, FL       32778         September 14, 2021 5:05 PM       Hwy 100 West, 4049 Reid St       Palatka, FL       32177         September 8, 2021 5:05 PM       BCC Chambers, 315 W Main St       Tavares, FL       32778         September 9, 2021 5:30 PM       BCC Chambers, 315 W Main St       Tavares, FL       32778         September 9, 2021 5:30 PM       BCC Chambers, 315 W Main St       Tavares, FL       32778		

YOUR FINAL TAX BILL MAY CONTAIN NON-AD VALOREM ASSESSMENTS WHICH MAY NOT BE REFLECTED ON THIS NOTICE SUCH AS ASSESSMENTS FOR ROADS, FIRE, GARBAGE, LIGHTING, DRAINAGE, WATER, SEWAGE, OR OTHER GOVERNMENTAL SERVICES AND FACILITIES WHICH MAY BE LEVIED BY YOUR COUNTY, CITY, SPECIAL DISTRICTS OR OTHER TAXING AUTHORITY.

NOTE: Non-ad valorem assessments are placed on this notice at the request of the respective local governing boards. Your tax collector will be including them on the November tax notice. For details on particular non-ad valorem assessments contact the levying local governing boards.

NOTE: Amounts shown on this form do not reflect early payment discounts you may have received or may be eligible to receive. (Discounts are a maximum of 4 percent of the amounts shown on this form).

	NON-AD VALOREM ASSESSMENTS			
LEVYING AUTHORITY	PURPOSE OF ASSESSMENT HEARING DATE, TIME, LOCATION, CONTACT	UNITS	RATE	ASSESSMENT
TOTAL ASSESSMENTS				0.00

## **EXPLANATION OF 'TAXING AUTHORITY TAX INFORMATION' SECTION**

#### **COLUMN 1 - "PRIOR TAXABLE VALUE"**

This column shows the prior assessed value less all applicable exemptions used in the calculation of taxes for that specific taxing authority.

## COLUMNS 2 & 3 - "YOUR FINAL TAX RATE AND TAXES LAST YEAR"

These columns show the tax rate and taxes that applied last year to your property. These amounts were based on budgets adopted last year and your property's previous taxable value.

### COLUMN 4 - "CURRENT TAXABLE VALUE"

This column shows the current assessed value less all applicable exemptions used in the calculation of taxes for that specific taxing authority. Various taxable values in this column may indicate the impact of Limited Income Senior or the Additional Homestead Exemption. Current year taxable values are as of January 1, 2021.

### COLUMNS 5 & 6 - "YOUR TAX RATE AND TAXES IF NO BUDGET CHANGE IS MADE"

These columns show what your tax rate and taxes will be IF EACH TAXING AUTHORITY MAKES NO CHANGE TO ITS PROPERTY TAX LEVY. These amounts are based on last year's budgets and your current assessment.

## COLUMNS 7 & 8 - "YOUR TAX RATE AND TAXES IF PROPOSED BUDGET CHANGE IS MADE"

These columns show what your tax rate and taxes will be this year under the BUDGET ACTUALLY PROPOSED by each taxing authority. The proposal is NOT final and may be amended at the public hearings shown at the top of this notice. The difference between columns 6 and 8 is the tax change proposed by each local taxing authority and is NOT the result of higher assessments.

## EXPLANATION OF 'PROPERTY APPRAISER VALUE INFORMATION' SECTION

MARKET (JUST) VALUE: The most probable sale price for a property in a competitive, open market involving a willing buyer and a willing seller.

ASSESSED VALUE: The value of your property after any "assessment reductions" have been applied. This value may also reflect an agricultural classification. If "assessment reductions" are applied or an agricultural classification is granted, the assessed value may be different for School versus Non-School taxing authorities and for the purpose of calculating tax levies.

ASSESSMENT REDUCTION: Properties can receive an assessment reduction for a number of reasons including the Save Our Homes Benefit and the 10% non-homestead property assessment limitation. Agricultural Classification is not an assessment reduction. It is an assessment determined per Florida Statute 193.461.

EXEMPTIONS: Any exemption that impacts your property is listed in this section along with its corresponding exemption value. Specific dollar or percentage reductions in assessed value may be applicable to a property based upon certain qualifications of the property owner. In some cases, an exemption's value may vary depending on the taxing authority. The tax impact of an exemption value may also vary for the same taxing authority, depending on the levy (i.e. operating millage vs. debt service millage).

\*REAL ESTATE \*
PALM COURT DR
13 18 26 2400 00A 01100
UMATILLA, PALM COURT PB 5 PG 37 LOTS 11, 12 BLK A ORB
5552 PG 42



AK NUMBER 3921578 DAVID J PROPERTIES LLC 9518 MID SUMMER LN LEESBURG FL 34788

### 2021

NOTICE OF PROPOSED
PROPERTY TAXES
AND
PROPOSED OR ADOPTED
NON-AD VALOREM ASSESSMENTS

# DO NOT PAY THIS IS NOT A BILL

\*SEE REVERSE SIDE FOR NON-AD VALOREM ASSESSMENTS AND EXPLANATIONS OF THE COLUMNS BELOW.

For more information concerning this notice, please visit our website at www.lcpafl.org.

TAXING AUTHORITY TAX INFORMATION								
TAXING AUTHORITY 00U1	PRIOR 2020 TAXABLE VALUE		INAL TAX RATE XES LAST YEAR 00U1	CURRENT 2021 TAXABLE VALUE	YOUR TAX RATE AND TAXES THIS YEAR IF NO BUDGET CHANGE IS MADE		YOUR TAX RATE AND TAXES THIS YEAR IF PROPOSED BUDGET CHANGE IS MADE	
	COLUMN 1	COLUMN 2 RATE	COLUMN 3 TAXES	COLUMN 4	COLUMN 5 RATE	COLUMN 6 TAXES	COLUMN 7 RATE	COLUMN 8 TAXES
Lake County BCC General Fund	3,994	5.0327	20.10	15,000	4.8351	72.53	5.0529	75.79
Lake County MSTU Ambulance	3,994	0.4629	1.85	15,000	0.4447	6.67	0.4629	6.94
Public Schools								
By State Law	5,400	3.7010	19.99	15,000	3.5371	53.06	3.5940	53.91
By Local Board	5,400	2.9980	16.19	15,000	2.8652	42.98	2.9980	44.97
City of Umatilla	3,994	7.1089	28.39	15,000	6.8976	103.46	7.1089	106.63
Water Management District								
St Johns Water Mgt Dist	3,994	0.2287	0.91	15,000	0.2189	3.28	0.2287	3.43
Voter Approved Debt Payments								
Lake County BCC	3,994	0.1100	0.44	15,000	0.0918	1.38	0.0918	1.38
Independent Special Districts								
Lake County Water Authority	3,994	0.3368	1.35	15,000	0.3229	4.84	0.3229	4.84
North Lake Hospital Dist	3,994	0.8950	3.57	15,000	0.8550	12.83	1.0000	15.00
TOTAL AD VALOREM PROPERTY TAXES		92.79			301.03		312.89	

PROPERTY APPRAISER VALUE INFORMATION					
	MARKET VALUE	ASSESSED VALUE APPLIES TO SCHOOL MILLAGE  ASSESSED VALUE APPLIES TO NON-SCHOOL MILLAGE			
PRIOR YEAR 2020	5,400	5,400	3,994		
CURRENT YEAR 2021	15,000	15,000	15,000		

ASSESSMENT REDUCTIONS	APPLIES TO	PRIOR VALUE 2020	CURRENT VALUE 2021
SAVE OUR HOMES	ALL TAXES	0	0
NON-HOMESTEAD 10% CAP	NON-SCHOOL TAXES	1,406	0
AGRICULTURAL CLASSIFICATION	ALL TAXES	0	0
OTHER	ALL TAXES	0	0
EXEMPTIONS	APPLIES TO	PRIOR VALUE 2020	CURRENT VALUE 2021
FIRST HOMESTEAD	ALL TAXES	0	0
ADDITIONAL HOMESTEAD	NON-SCHOOL TAXES	0	0
LIMITED INCOME SENIOR	COUNTY TAXES	0	0
LIMITED INCOME SENIOR	CITY TAXES	0	0
OTHER	ALL TAXES	0	0

If you feel the market value of the property is inaccurate or does not reflect fair market value as of January 1, 2021 or if you are entitled to an exemption or classification that is not reflected, please contact the

# Lake County Property Appraiser's Office at: 320 W. Main St., Suite A Tavares, FL 32778-3831 (352) 253-2150

If the Property Appraiser's Office is unable to resolve the matter as to the market value, classification, or an exemption, you may file a petition for adjustment with the Value Adjustment Board. Petition forms are available from the County Property Appraiser at <a href="https://www.lcpafl.org">www.lcpafl.org</a> and must be filed on or before:

TAXING AUTHORITY HEARING INFORMATION						
TAXING AUTHORITY	PUBLIC HEARING DATE, LOCATION AND TIME					
Lake County BCC General Fund Lake County MSTU Ambulance Public Schools City of Umatilla St Johns Water Mgt Dist Lake County BCC Lake County Water Authority North Lake Hospital Dist	September 14, 2021 5:05 PM       BCC Chambers, 315 N         September 14, 2021 5:05 PM       BCC Chambers, 315 N         September 13, 2021 5:05 PM       Board Rm, 201 W BU         September 7, 2021 6:00 PM       City Hall, 1 s Cen         September 14, 2021 5:05 PM       Hwy 100 West, 4049         September 8, 2021 5:05 PM       BCC Chambers, 315 N         September 9, 2021 5:30 PM       BCC Chambers, 315 N         BCC Chambers, 315 N       BCC Chambers, 315 N	w Main St Tavares, FL 32778 rleigh Blvd Tavares, FL 32778 tral Ave Umatilla, FL 32784 Reid St Palatka, FL 32177 W Main St Tavares, FL 32778 W Main St Tavares, FL 32778				

YOUR FINAL TAX BILL MAY CONTAIN NON-AD VALOREM ASSESSMENTS WHICH MAY NOT BE REFLECTED ON THIS NOTICE SUCH AS ASSESSMENTS FOR ROADS, FIRE, GARBAGE, LIGHTING, DRAINAGE, WATER, SEWAGE, OR OTHER GOVERNMENTAL SERVICES AND FACILITIES WHICH MAY BE LEVIED BY YOUR COUNTY, CITY, SPECIAL DISTRICTS OR OTHER TAXING AUTHORITY.

NOTE: Non-ad valorem assessments are placed on this notice at the request of the respective local governing boards. Your tax collector will be including them on the November tax notice. For details on particular non-ad valorem assessments contact the levying local governing boards.

NOTE: Amounts shown on this form do not reflect early payment discounts you may have received or may be eligible to receive. (Discounts are a maximum of 4 percent of the amounts shown on this form).

	NON-AD VALOREM ASSESSMENTS			
LEVYING AUTHORITY	PURPOSE OF ASSESSMENT HEARING DATE, TIME, LOCATION, CONTACT	UNITS	RATE	ASSESSMENT
			_	
TOTAL ASSESSMENTS				0.00

## **EXPLANATION OF 'TAXING AUTHORITY TAX INFORMATION' SECTION**

#### **COLUMN 1 - "PRIOR TAXABLE VALUE"**

This column shows the prior assessed value less all applicable exemptions used in the calculation of taxes for that specific taxing authority.

## COLUMNS 2 & 3 - "YOUR FINAL TAX RATE AND TAXES LAST YEAR"

These columns show the tax rate and taxes that applied last year to your property. These amounts were based on budgets adopted last year and your property's previous taxable value.

### COLUMN 4 - "CURRENT TAXABLE VALUE"

This column shows the current assessed value less all applicable exemptions used in the calculation of taxes for that specific taxing authority. Various taxable values in this column may indicate the impact of Limited Income Senior or the Additional Homestead Exemption. Current year taxable values are as of January 1, 2021.

### COLUMNS 5 & 6 - "YOUR TAX RATE AND TAXES IF NO BUDGET CHANGE IS MADE"

These columns show what your tax rate and taxes will be IF EACH TAXING AUTHORITY MAKES NO CHANGE TO ITS PROPERTY TAX LEVY. These amounts are based on last year's budgets and your current assessment.

## COLUMNS 7 & 8 - "YOUR TAX RATE AND TAXES IF PROPOSED BUDGET CHANGE IS MADE"

These columns show what your tax rate and taxes will be this year under the BUDGET ACTUALLY PROPOSED by each taxing authority. The proposal is NOT final and may be amended at the public hearings shown at the top of this notice. The difference between columns 6 and 8 is the tax change proposed by each local taxing authority and is NOT the result of higher assessments.

## EXPLANATION OF 'PROPERTY APPRAISER VALUE INFORMATION' SECTION

MARKET (JUST) VALUE: The most probable sale price for a property in a competitive, open market involving a willing buyer and a willing seller.

ASSESSED VALUE: The value of your property after any "assessment reductions" have been applied. This value may also reflect an agricultural classification. If "assessment reductions" are applied or an agricultural classification is granted, the assessed value may be different for School versus Non-School taxing authorities and for the purpose of calculating tax levies.

ASSESSMENT REDUCTION: Properties can receive an assessment reduction for a number of reasons including the Save Our Homes Benefit and the 10% non-homestead property assessment limitation. Agricultural Classification is not an assessment reduction. It is an assessment determined per Florida Statute 193.461.

EXEMPTIONS: Any exemption that impacts your property is listed in this section along with its corresponding exemption value. Specific dollar or percentage reductions in assessed value may be applicable to a property based upon certain qualifications of the property owner. In some cases, an exemption's value may vary depending on the taxing authority. The tax impact of an exemption value may also vary for the same taxing authority, depending on the levy (i.e. operating millage vs. debt service millage).

\*REAL ESTATE \*
1928 SUNSET LN
30 22 26 0800 00B 00400
CLERMONT, LAKE MINN CHAIN O' LAKES LOT 4, BLK B,
1/119TH INT IN LOT 7, BLK C PB



SPANISH MOSS PROPERTIES INC 6701 LAKE KIRKLAND DR CLERMONT FL 34714-8489

մվՈնվՈկոլՈվՈւթիկըուՄթիլնիկըմթիկիկիկիկի

#### 2021

NOTICE OF PROPOSED
PROPERTY TAXES
AND
PROPOSED OR ADOPTED
NON-AD VALOREM ASSESSMENTS

# DO NOT PAY THIS IS NOT A BILL

\*SEE REVERSE SIDE FOR NON-AD VALOREM ASSESSMENTS AND EXPLANATIONS OF THE COLUMNS BELOW.

For more information concerning this notice, please visit our website at www.lcpafl.org.

	TAXING AUTHORITY TAX INFORMATION							
TAXING AUTHORITY 000C	PRIOR 2020 TAXABLE VALUE		INAL TAX RATE XES LAST YEAR 000C	CURRENT 2021 TAXABLE VALUE	YOUR TAX RATE AND TAXES THIS YEAR IF NO BUDGET CHANGE IS MADE		YOUR TAX RATE AND TAXES THIS YEAR IF PROPOSED BUDGET CHANGE IS MADE	
	COLUMN 1	COLUMN 2 RATE	COLUMN 3 TAXES	COLUMN 4	COLUMN 5 RATE	COLUMN 6 TAXES	COLUMN 7 RATE	COLUMN 8 TAXES
Lake County BCC General Fund Lake County MSTU Ambulance	88,559 88,559	5.0327 0.4629	445.69 40.99	97,415 97,415	4.8351 0.4447	471.01 43.32	5.0529 0.4629	492.23 45.09
Public Schools By State Law By Local Board	101,746 101,746	3.7010 2.9980	376.56 305.03	101,746 101,746	3.5371 2.8652 4.0456	359.89 291.52	3.5940 2.9980	365.68 305.03
City of Clermont  Water Management District St Johns Water Mgt Dist	88,559 88,559	4.2061 0.2287	372.49 20.25	97,415 97,415	0.2189	394.10 21.32	4.2061 0.2287	409.74 22.28
Voter Approved Debt Payments Lake County BCC	88,559	0.1100	9.74	97,415	0.0918	8.94	0.0918	8.94
Independent Special Districts  Lake County Water Authority	88,559	0.3368	29.83	97,415	0.3229	31.46	0.3229	31.46
TOTAL AD VALOR	EM PROPERT	Y TAXES	1,600.58			1,621.56		1,680.45

PROPERTY APPRAISER VALUE INFORMATION							
	MARKET VALUE  ASSESSED VALUE APPLIES TO SCHOOL MILLAGE  ASSESSED VALUE APPLIES TO NON-SCHOOL MILLAGE						
PRIOR YEAR 2020	101,746	101,746	88,559				
CURRENT YEAR 2021	101,746	101,746	97,415				

ASSESSMENT REDUCTIONS	APPLIES TO	PRIOR VALUE 2020	CURRENT VALUE 2021
SAVE OUR HOMES	ALL TAXES	0	0
NON-HOMESTEAD 10% CAP	NON-SCHOOL TAXES	13,187	4,331
AGRICULTURAL CLASSIFICATION	ALL TAXES	0	0
OTHER	ALL TAXES	0	0
EXEMPTIONS	APPLIES TO	PRIOR VALUE 2020	CURRENT VALUE 2021
FIRST HOMESTEAD	ALL TAXES	0	0
ADDITIONAL HOMESTEAD	NON-SCHOOL TAXES	0	0
LIMITED INCOME SENIOR	COUNTY TAXES	0	0
LIMITED INCOME SENIOR	CITY TAXES	0	0
OTHER	ALL TAXES	0	0

If you feel the market value of the property is inaccurate or does not reflect fair market value as of January 1, 2021 or if you are entitled to an exemption or classification that is not reflected, please contact the

# Lake County Property Appraiser's Office at: 320 W. Main St., Suite A Tavares, FL 32778-3831 (352) 253-2150

If the Property Appraiser's Office is unable to resolve the matter as to the market value, classification, or an exemption, you may file a petition for adjustment with the Value Adjustment Board. Petition forms are available from the County Property Appraiser at <a href="https://www.lcpafl.org">www.lcpafl.org</a> and must be filed on or before:

	TAXING AUTHORITY HEARING INFORMATION						
TAXING AUTHORITY	PUBLIC HEARING DATE, LOCATION	PUBLIC HEARING DATE, LOCATION AND TIME					
Lake County BCC General Fund Lake County MSTU Ambulance Public Schools City of Clermont St Johns Water Mgt Dist Lake County BCC Lake County Water Authority	September 14, 2021 5:05 PM       BCC Chambers, 315 W Mai         September 14, 2021 5:05 PM       BCC Chambers, 315 W Mai         September 13, 2021 5:05 PM       Board Rm, 201 W Burleig         September 8, 2021 6:30 PM       City Hall, 685 W Montro         September 14, 2021 5:05 PM       Hwy 100 West, 4049 Reid         September 8, 2021 5:05 PM       BCC Chambers, 315 W Mai         BCC Chambers, 315 W Mai       BCC Chambers, 315 W Mai	n St Tavares, FL 32778 th Blvd Tavares, FL 32778 tse St Clermont, FL 34711 l St Palatka, FL 32177 n St Tavares, FL 32778					

YOUR FINAL TAX BILL MAY CONTAIN NON-AD VALOREM ASSESSMENTS WHICH MAY NOT BE REFLECTED ON THIS NOTICE SUCH AS ASSESSMENTS FOR ROADS, FIRE, GARBAGE, LIGHTING, DRAINAGE, WATER, SEWAGE, OR OTHER GOVERNMENTAL SERVICES AND FACILITIES WHICH MAY BE LEVIED BY YOUR COUNTY, CITY, SPECIAL DISTRICTS OR OTHER TAXING AUTHORITY.

NOTE: Non-ad valorem assessments are placed on this notice at the request of the respective local governing boards. Your tax collector will be including them on the November tax notice. For details on particular non-ad valorem assessments contact the levying local governing boards.

NOTE: Amounts shown on this form do not reflect early payment discounts you may have received or may be eligible to receive. (Discounts are a maximum of 4 percent of the amounts shown on this form).

	NON-AD VALOREM ASSESSMENTS				
LEVYING AUTHORITY	PURPOSE OF ASSESSMENT HEARING DATE, TIME, LOCATION, CONTACT	UNITS	RATE	ASSESSMENT	
TOTAL ASSESSMENTS					

## **EXPLANATION OF 'TAXING AUTHORITY TAX INFORMATION' SECTION**

#### **COLUMN 1 - "PRIOR TAXABLE VALUE"**

This column shows the prior assessed value less all applicable exemptions used in the calculation of taxes for that specific taxing authority.

#### COLUMNS 2 & 3 - "YOUR FINAL TAX RATE AND TAXES LAST YEAR"

These columns show the tax rate and taxes that applied last year to your property. These amounts were based on budgets adopted last year and your property's previous taxable value.

#### COLUMN 4 - "CURRENT TAXABLE VALUE"

This column shows the current assessed value less all applicable exemptions used in the calculation of taxes for that specific taxing authority. Various taxable values in this column may indicate the impact of Limited Income Senior or the Additional Homestead Exemption. Current year taxable values are as of January 1, 2021.

#### COLUMNS 5 & 6 - "YOUR TAX RATE AND TAXES IF NO BUDGET CHANGE IS MADE"

These columns show what your tax rate and taxes will be IF EACH TAXING AUTHORITY MAKES NO CHANGE TO ITS PROPERTY TAX LEVY. These amounts are based on last year's budgets and your current assessment.

#### COLUMNS 7 & 8 - "YOUR TAX RATE AND TAXES IF PROPOSED BUDGET CHANGE IS MADE"

These columns show what your tax rate and taxes will be this year under the BUDGET ACTUALLY PROPOSED by each taxing authority. The proposal is NOT final and may be amended at the public hearings shown at the top of this notice. The difference between columns 6 and 8 is the tax change proposed by each local taxing authority and is NOT the result of higher assessments.

## EXPLANATION OF 'PROPERTY APPRAISER VALUE INFORMATION' SECTION

MARKET (JUST) VALUE: The most probable sale price for a property in a competitive, open market involving a willing buyer and a willing seller.

ASSESSED VALUE: The value of your property after any "assessment reductions" have been applied. This value may also reflect an agricultural classification. If "assessment reductions" are applied or an agricultural classification is granted, the assessed value may be different for School versus Non-School taxing authorities and for the purpose of calculating tax levies.

ASSESSMENT REDUCTION: Properties can receive an assessment reduction for a number of reasons including the Save Our Homes Benefit and the 10% non-homestead property assessment limitation. Agricultural Classification is not an assessment reduction. It is an assessment determined per Florida Statute 193.461.

EXEMPTIONS: Any exemption that impacts your property is listed in this section along with its corresponding exemption value. Specific dollar or percentage reductions in assessed value may be applicable to a property based upon certain qualifications of the property owner. In some cases, an exemption's value may vary depending on the taxing authority. The tax impact of an exemption value may also vary for the same taxing authority, depending on the levy (i.e. operating millage vs. debt service millage).

\*REAL ESTATE \*
1936 SUNSET LN
30 22 26 0800 00B 00500
CLERMONT, LAKE MINN CHAIN O' LAKES LOT 5 BLK B,
2/119TH INT IN LOT 7 BLK C PB 13



AK NUMBER 1623081 SPANISH MOSS PROPERTIES INC 6701 LAKE KIRKLAND DR CLERMONT FL 34714

#### 2021

NOTICE OF PROPOSED
PROPERTY TAXES
AND
PROPOSED OR ADOPTED
NON-AD VALOREM ASSESSMENTS

# DO NOT PAY THIS IS NOT A BILL

\*SEE REVERSE SIDE FOR NON-AD VALOREM ASSESSMENTS AND EXPLANATIONS OF THE COLUMNS BELOW.

For more information concerning this notice, please visit our website at www.lcpafl.org.

	TAXING AUTHORITY TAX INFORMATION								
TAXING AUTHORITY 000C	PRIOR 2020 TAXABLE VALUE		INAL TAX RATE XES LAST YEAR 000C	CURRENT 2021 TAXABLE VALUE	TI IF N	YOUR TAX RATE AND TAXES THIS YEAR IF NO BUDGET CHANGE IS MADE		YOUR TAX RATE AND TAXES THIS YEAR IF PROPOSED BUDGET CHANGE IS MADE	
	COLUMN 1	COLUMN 2 RATE	COLUMN 3 TAXES	COLUMN 4	COLUMN 5 RATE	COLUMN 6 TAXES	COLUMN 7 RATE	COLUMN 8 TAXES	
Lake County BCC General Fund Lake County MSTU Ambulance	84,865 84,865	5.0327 0.4629	427.10 39.28	93,352 93,352	4.8351 0.4447	451.37 41.51	5.0529 0.4629	471.70 43.21	
Public Schools By State Law By Local Board	95,433 95,433	3.7010 2.9980	353.20 286.11	95,433 95,433	3.5371 2.8652	337.56 273.43	3.5940 2.9980	342.99 286.11	
City of Clermont	84,865	4.2061	356.95	93,352	4.0456	377.66	4.2061	392.65	
Water Management District St Johns Water Mgt Dist	84,865	0.2287	19.41	93,352	0.2189	20.43	0.2287	21.35	
Voter Approved Debt Payments Lake County BCC	84,865	0.1100	9.34	93,352	0.0918	8.57	0.0918	8.57	
Independent Special Districts  Lake County Water Authority	84,865	0.3368	28.58	93,352	0.3229	30.14	0.3229	30.14	
TOTAL AD VALOREM PROPERTY TAXES			1,519.97			1,540.67		1,596.72	

PROPERTY APPRAISER VALUE INFORMATION							
	MARKET VALUE  ASSESSED VALUE APPLIES TO SCHOOL MILLAGE  ASSESSED VALUE APPLIES TO NON-SCHOOL MILLAGE						
PRIOR YEAR 2020	95,433	95,433	84,865				
CURRENT YEAR 2021	95,433	95,433	93,352				

ASSESSMENT REDUCTIONS	APPLIES TO	PRIOR VALUE 2020	CURRENT VALUE 2021
SAVE OUR HOMES	ALL TAXES	0	0
NON-HOMESTEAD 10% CAP	NON-SCHOOL TAXES	10,568	2,081
AGRICULTURAL CLASSIFICATION	ALL TAXES	0	0
OTHER	ALL TAXES	0	0
EXEMPTIONS	APPLIES TO	PRIOR VALUE 2020	CURRENT VALUE 2021
FIRST HOMESTEAD	ALL TAXES	0	0
ADDITIONAL HOMESTEAD	NON-SCHOOL TAXES	0	0
LIMITED INCOME SENIOR	COUNTY TAXES	0	0
LIMITED INCOME SENIOR	CITY TAXES	0	0
OTHER	ALL TAXES	0	0

If you feel the market value of the property is inaccurate or does not reflect fair market value as of January 1, 2021 or if you are entitled to an exemption or classification that is not reflected, please contact the

# Lake County Property Appraiser's Office at: 320 W. Main St., Suite A Tavares, FL 32778-3831 (352) 253-2150

If the Property Appraiser's Office is unable to resolve the matter as to the market value, classification, or an exemption, you may file a petition for adjustment with the Value Adjustment Board. Petition forms are available from the County Property Appraiser at <a href="https://www.lcpafl.org">www.lcpafl.org</a> and must be filed on or before:

	TAXING AUTHORITY HEARING INFORMATION						
TAXING AUTHORITY	PUBLIC HEARING DATE, LOCATION	PUBLIC HEARING DATE, LOCATION AND TIME					
Lake County BCC General Fund Lake County MSTU Ambulance Public Schools City of Clermont St Johns Water Mgt Dist Lake County BCC Lake County Water Authority	September 14, 2021 5:05 PM       BCC Chambers, 315 W Mai         September 14, 2021 5:05 PM       BCC Chambers, 315 W Mai         September 13, 2021 5:05 PM       Board Rm, 201 W Burleig         September 8, 2021 6:30 PM       City Hall, 685 W Montro         September 14, 2021 5:05 PM       Hwy 100 West, 4049 Reid         September 8, 2021 5:05 PM       BCC Chambers, 315 W Mai         BCC Chambers, 315 W Mai       BCC Chambers, 315 W Mai	n St Tavares, FL 32778 th Blvd Tavares, FL 32778 tse St Clermont, FL 34711 l St Palatka, FL 32177 n St Tavares, FL 32778					

YOUR FINAL TAX BILL MAY CONTAIN NON-AD VALOREM ASSESSMENTS WHICH MAY NOT BE REFLECTED ON THIS NOTICE SUCH AS ASSESSMENTS FOR ROADS, FIRE, GARBAGE, LIGHTING, DRAINAGE, WATER, SEWAGE, OR OTHER GOVERNMENTAL SERVICES AND FACILITIES WHICH MAY BE LEVIED BY YOUR COUNTY, CITY, SPECIAL DISTRICTS OR OTHER TAXING AUTHORITY.

NOTE: Non-ad valorem assessments are placed on this notice at the request of the respective local governing boards. Your tax collector will be including them on the November tax notice. For details on particular non-ad valorem assessments contact the levying local governing boards.

NOTE: Amounts shown on this form do not reflect early payment discounts you may have received or may be eligible to receive. (Discounts are a maximum of 4 percent of the amounts shown on this form).

	NON-AD VALOREM ASSESSMENTS				
LEVYING AUTHORITY	PURPOSE OF ASSESSMENT HEARING DATE, TIME, LOCATION, CONTACT	UNITS	RATE	ASSESSMENT	
TOTAL ASSESSMENTS					

## **EXPLANATION OF 'TAXING AUTHORITY TAX INFORMATION' SECTION**

#### **COLUMN 1 - "PRIOR TAXABLE VALUE"**

This column shows the prior assessed value less all applicable exemptions used in the calculation of taxes for that specific taxing authority.

#### COLUMNS 2 & 3 - "YOUR FINAL TAX RATE AND TAXES LAST YEAR"

These columns show the tax rate and taxes that applied last year to your property. These amounts were based on budgets adopted last year and your property's previous taxable value.

#### COLUMN 4 - "CURRENT TAXABLE VALUE"

This column shows the current assessed value less all applicable exemptions used in the calculation of taxes for that specific taxing authority. Various taxable values in this column may indicate the impact of Limited Income Senior or the Additional Homestead Exemption. Current year taxable values are as of January 1, 2021.

#### COLUMNS 5 & 6 - "YOUR TAX RATE AND TAXES IF NO BUDGET CHANGE IS MADE"

These columns show what your tax rate and taxes will be IF EACH TAXING AUTHORITY MAKES NO CHANGE TO ITS PROPERTY TAX LEVY. These amounts are based on last year's budgets and your current assessment.

#### COLUMNS 7 & 8 - "YOUR TAX RATE AND TAXES IF PROPOSED BUDGET CHANGE IS MADE"

These columns show what your tax rate and taxes will be this year under the BUDGET ACTUALLY PROPOSED by each taxing authority. The proposal is NOT final and may be amended at the public hearings shown at the top of this notice. The difference between columns 6 and 8 is the tax change proposed by each local taxing authority and is NOT the result of higher assessments.

## EXPLANATION OF 'PROPERTY APPRAISER VALUE INFORMATION' SECTION

MARKET (JUST) VALUE: The most probable sale price for a property in a competitive, open market involving a willing buyer and a willing seller.

ASSESSED VALUE: The value of your property after any "assessment reductions" have been applied. This value may also reflect an agricultural classification. If "assessment reductions" are applied or an agricultural classification is granted, the assessed value may be different for School versus Non-School taxing authorities and for the purpose of calculating tax levies.

ASSESSMENT REDUCTION: Properties can receive an assessment reduction for a number of reasons including the Save Our Homes Benefit and the 10% non-homestead property assessment limitation. Agricultural Classification is not an assessment reduction. It is an assessment determined per Florida Statute 193.461.

EXEMPTIONS: Any exemption that impacts your property is listed in this section along with its corresponding exemption value. Specific dollar or percentage reductions in assessed value may be applicable to a property based upon certain qualifications of the property owner. In some cases, an exemption's value may vary depending on the taxing authority. The tax impact of an exemption value may also vary for the same taxing authority, depending on the levy (i.e. operating millage vs. debt service millage).

\*REAL ESTATE \* 305 NORTH NEW HAMPSHIRE AVE 29 19 26 0100 023 00M00 TAVARES LOTS M, N, BLK 23 PB 1 PG 64 OR B 5536 PG 614

2021

NOTICE OF PROPOSED

PROPERTY TAXES

AND
PROPOSED OR ADOPTED
NON-AD VALOREM ASSESSMENTS



\*SEE REVERSE SIDE FOR NON-AD VALOREM ASSESSMENTS AND EXPLANATIONS OF THE COLUMNS BELOW.

For more information concerning this notice, please visit our website at www.lcpafl.org.



AK NUMBER 1685796 SPANISH MOSS PROPERTIES INC 6701 LAKE KIRKLAND DR CLERMONT FL 34714

	TAXING AUTHORITY TAX INFORMATION							
TAXING AUTHORITY 00T1	PRIOR 2020 TAXABLE VALUE		INAL TAX RATE XES LAST YEAR 00T1	CURRENT 2021 TAXABLE VALUE	TH IF N	RATE AND TAXES IIS YEAR O BUDGET GE IS MADE	IF PROP	RATE AND TAXES HIS YEAR OSED BUDGET GE IS MADE
	COLUMN 1	COLUMN 2 RATE	COLUMN 3 TAXES	COLUMN 4	COLUMN 5 RATE	COLUMN 6 TAXES	COLUMN 7 RATE	COLUMN 8 TAXES
Lake County BCC General Fund	76,558	5.0327	385.29	102,433	4.8351	495.27	5.0529	517.58
Lake County MSTU Ambulance	76,558	0.4629	35.44	102,433	0.4447	45.55	0.4629	47.42
Public Schools								
By State Law	80,906	3.7010	299.43	102,433	3.5371	362.32	3.5940	368.14
By Local Board	80,906	2.9980	242.56	102,433	2.8652	293.49	2.9980	307.09
City of Tavares	76,558	6.9000	528.25	102,433	6.4948	665.28	6.8500	701.67
Water Management District St Johns Water Mgt Dist	76,558	0.2287	17.51	102,433	0.2189	22.42	0.2287	23.43
	70,000	0.2201	17.01	102,100	0.2100		0.2201	20.10
Voter Approved Debt Payments	70.550	0.4400	0.40	400 400	0.0040	0.40	0.0040	0.40
Lake County BCC City of Tavares	76,558 76,558	0.1100 0.2623	8.42 20.08	102,433 102,433	0.0918 0.2391	9.40 24.49	0.0918 0.2391	9.40 24.49
Independent Special Districts								
Lake County Water Authority	76,558	0.3368	25.78	102,433	0.3229	33.08	0.3229	33.08
North Lake Hospital Dist	76,558	0.8950	68.52	102,433	0.8550	87.58	1.0000	102.43
TOTAL AD VALOR	EM PROPERT	Y TAXES	1,631.28			2,038.88		2,134.73

PROPERTY APPRAISER VALUE INFORMATION							
	MARKET VALUE  ASSESSED VALUE APPLIES TO SCHOOL MILLAGE APPLIES TO NON-SCHOOL MILLAGE						
PRIOR YEAR 2020	80,906	80,906	76,558				
CURRENT YEAR 2021	102,433	102,433	102,433				

ASSESSMENT REDUCTIONS	APPLIES TO	PRIOR VALUE 2020	CURRENT VALUE 2021
SAVE OUR HOMES	ALL TAXES	0	0
NON-HOMESTEAD 10% CAP	NON-SCHOOL TAXES	4,348	0
AGRICULTURAL CLASSIFICATION	ALL TAXES	0	0
OTHER	ALL TAXES	0	0
EXEMPTIONS	APPLIES TO	PRIOR VALUE 2020	CURRENT VALUE 2021
FIRST HOMESTEAD	ALL TAXES	0	0
ADDITIONAL HOMESTEAD	NON-SCHOOL TAXES	0	0
LIMITED INCOME SENIOR	COUNTY TAXES	0	0
LIMITED INCOME SENIOR	CITY TAXES	0	0
OTHER	ALL TAXES	0	0

If you feel the market value of the property is inaccurate or does not reflect fair market value as of January 1, 2021 or if you are entitled to an exemption or classification that is not reflected, please contact the

# Lake County Property Appraiser's Office at: 320 W. Main St., Suite A Tavares, FL 32778-3831 (352) 253-2150

If the Property Appraiser's Office is unable to resolve the matter as to the market value, classification, or an exemption, you may file a petition for adjustment with the Value Adjustment Board. Petition forms are available from the County Property Appraiser at <a href="https://www.lcpafl.org">www.lcpafl.org</a> and must be filed on or before:

	TAXING AUTHORITY HEARING INFORMATION			
TAXING AUTHORITY	PUBLIC HEARING DATE, LOCATION AND TIME			
Lake County BCC General Fund Lake County MSTU Ambulance Public Schools City of Tavares St Johns Water Mgt Dist Lake County BCC City of Tavares Lake County Water Authority North Lake Hospital Dist	September 14, 2021 5:05 PM BCC Chambers, 315 W Main St Tavares Board Rm, 201 W Burleigh Blvd Tavares September 8, 2021 5:05 PM City Hall, 201 E Main St Tavares September 14, 2021 5:05 PM BCC Chambers, 315 W Main St Tavares September 8, 2021 5:05 PM City Hall, 201 E Main St Tavares September 8, 2021 5:05 PM City Hall, 201 E Main St Tavares September 8, 2021 5:05 PM BCC Chambers, 315 W Main St Tavares September 8, 2021 5:05 PM BCC Chambers, 315 W Main St Tavares	5, FL 32778 5, FL 32778 5, FL 32778 6, FL 32778 8, FL 32177 7, FL 32778 8, FL 32778 8, FL 32778 8, FL 32778 8, FL 32778		

YOUR FINAL TAX BILL MAY CONTAIN NON-AD VALOREM ASSESSMENTS WHICH MAY NOT BE REFLECTED ON THIS NOTICE SUCH AS ASSESSMENTS FOR ROADS, FIRE, GARBAGE, LIGHTING, DRAINAGE, WATER, SEWAGE, OR OTHER GOVERNMENTAL SERVICES AND FACILITIES WHICH MAY BE LEVIED BY YOUR COUNTY, CITY, SPECIAL DISTRICTS OR OTHER TAXING AUTHORITY.

NOTE: Non-ad valorem assessments are placed on this notice at the request of the respective local governing boards. Your tax collector will be including them on the November tax notice. For details on particular non-ad valorem assessments contact the levying local governing boards.

NOTE: Amounts shown on this form do not reflect early payment discounts you may have received or may be eligible to receive. (Discounts are a maximum of 4 percent of the amounts shown on this form).

	NON-AD VALOREM ASSESSMENTS			
LEVYING AUTHORITY	PURPOSE OF ASSESSMENT HEARING DATE, TIME, LOCATION, CONTACT	UNITS	RATE	ASSESSMENT
TOTAL ASSESSME	ENTS	<u> </u>	_	0.00

## **EXPLANATION OF 'TAXING AUTHORITY TAX INFORMATION' SECTION**

#### **COLUMN 1 - "PRIOR TAXABLE VALUE"**

This column shows the prior assessed value less all applicable exemptions used in the calculation of taxes for that specific taxing authority.

#### COLUMNS 2 & 3 - "YOUR FINAL TAX RATE AND TAXES LAST YEAR"

These columns show the tax rate and taxes that applied last year to your property. These amounts were based on budgets adopted last year and your property's previous taxable value.

#### COLUMN 4 - "CURRENT TAXABLE VALUE"

This column shows the current assessed value less all applicable exemptions used in the calculation of taxes for that specific taxing authority. Various taxable values in this column may indicate the impact of Limited Income Senior or the Additional Homestead Exemption. Current year taxable values are as of January 1, 2021.

#### COLUMNS 5 & 6 - "YOUR TAX RATE AND TAXES IF NO BUDGET CHANGE IS MADE"

These columns show what your tax rate and taxes will be IF EACH TAXING AUTHORITY MAKES NO CHANGE TO ITS PROPERTY TAX LEVY. These amounts are based on last year's budgets and your current assessment.

#### COLUMNS 7 & 8 - "YOUR TAX RATE AND TAXES IF PROPOSED BUDGET CHANGE IS MADE"

These columns show what your tax rate and taxes will be this year under the BUDGET ACTUALLY PROPOSED by each taxing authority. The proposal is NOT final and may be amended at the public hearings shown at the top of this notice. The difference between columns 6 and 8 is the tax change proposed by each local taxing authority and is NOT the result of higher assessments.

## EXPLANATION OF 'PROPERTY APPRAISER VALUE INFORMATION' SECTION

MARKET (JUST) VALUE: The most probable sale price for a property in a competitive, open market involving a willing buyer and a willing seller.

ASSESSED VALUE: The value of your property after any "assessment reductions" have been applied. This value may also reflect an agricultural classification. If "assessment reductions" are applied or an agricultural classification is granted, the assessed value may be different for School versus Non-School taxing authorities and for the purpose of calculating tax levies.

ASSESSMENT REDUCTION: Properties can receive an assessment reduction for a number of reasons including the Save Our Homes Benefit and the 10% non-homestead property assessment limitation. Agricultural Classification is not an assessment reduction. It is an assessment determined per Florida Statute 193.461.

EXEMPTIONS: Any exemption that impacts your property is listed in this section along with its corresponding exemption value. Specific dollar or percentage reductions in assessed value may be applicable to a property based upon certain qualifications of the property owner. In some cases, an exemption's value may vary depending on the taxing authority. The tax impact of an exemption value may also vary for the same taxing authority, depending on the levy (i.e. operating millage vs. debt service millage).

\*REAL ESTATE \*
778 WISTERIA AVE
12 18 26 0600 005 01500
UMATILLA, NORTH UMATILLA LOTS 15, 16 BLK 5 PB 6 PGS
35-37 ORB 5701 PG 2296



MAK NUMBER 1129591
MAK NUMBER 1129591
MAK PUNDING LLC
MAKE CT
MAKE CT
CLERMONT FL 34711-5018

## հոլեթԱլ|Ավել||թյուներ|թյո||Ալլ|||Ալենթի||Արոնե

#### 2021

NOTICE OF PROPOSED
PROPERTY TAXES
AND
PROPOSED OR ADOPTED
NON-AD VALOREM ASSESSMENTS

# DO NOT PAY THIS IS NOT A BILL

\*SEE REVERSE SIDE FOR NON-AD VALOREM ASSESSMENTS AND EXPLANATIONS OF THE COLUMNS BELOW.

For more information concerning this notice, please visit our website at www.lcpafl.org.

	TAXING AUTHORITY TAX INFORMATION							
TAXING AUTHORITY 00U1	PRIOR 2020 TAXABLE VALUE		NAL TAX RATE XES LAST YEAR 00U1	CURRENT 2021 TAXABLE VALUE	TI IF N	RATE AND TAXES IIS YEAR O BUDGET GE IS MADE	TI IF PROP	RATE AND TAXES HIS YEAR OSED BUDGET IGE IS MADE
	COLUMN 1	COLUMN 2 RATE	COLUMN 3 TAXES	COLUMN 4	COLUMN 5 RATE	COLUMN 6 TAXES	COLUMN 7 RATE	COLUMN 8 TAXES
Lake County BCC General Fund	10,249	5.0327	51.58	11,274	4.8351	54.51	5.0529	56.97
Lake County MSTU Ambulance	10,249	0.4629	4.74	11,274	0.4447	5.01	0.4629	5.22
Public Schools								
By State Law	16,000	3.7010	59.22	16,000	3.5371	56.59	3.5940	57.50
By Local Board	16,000	2.9980	47.97	16,000	2.8652	45.84	2.9980	47.97
City of Umatilla	10,249	7.1089	72.86	11,274	6.8976	77.76	7.1089	80.15
Water Management District St Johns Water Mgt Dist	10,249	0.2287	2.34	11,274	0.2189	2.47	0.2287	2.58
Voter Approved Debt Payments Lake County BCC	10,249	0.1100	1.13	11,274	0.0918	1.03	0.0918	1.03
Independent Special Districts								
Lake County Water Authority North Lake Hospital Dist	10,249 10,249	0.3368 0.8950	3.45 9.17	11,274 11,274	0.3229 0.8550	3.64 9.64	0.3229 1.0000	3.64 11.27
TOTAL AD VALOR	EM PROPERT	Y TAXES	252.46		,	256.49		266.33

PROPERTY APPRAISER VALUE INFORMATION				
	MARKET ASSESSED VALUE ASSESSED VALUE VALUE APPLIES TO SCHOOL MILLAGE APPLIES TO NON-SCHOOL MILLAGE			
PRIOR YEAR 2020	16,000	16,000	10,249	
CURRENT YEAR 2021	16,000	16,000	11,274	

ASSESSMENT REDUCTIONS	APPLIES TO	PRIOR VALUE 2020	CURRENT VALUE 2021
SAVE OUR HOMES	ALL TAXES	0	0
NON-HOMESTEAD 10% CAP	NON-SCHOOL TAXES	5,751	4,726
AGRICULTURAL CLASSIFICATION	ALL TAXES	0	0
OTHER	ALL TAXES	0	0
EXEMPTIONS	APPLIES TO	PRIOR VALUE 2020	CURRENT VALUE 2021
FIRST HOMESTEAD	ALL TAXES	0	0
ADDITIONAL HOMESTEAD	NON-SCHOOL TAXES	0	0
LIMITED INCOME SENIOR	COUNTY TAXES	0	0
LIMITED INCOME SENIOR	CITY TAXES	0	0
OTHER	ALL TAXES	0	0

If you feel the market value of the property is inaccurate or does not reflect fair market value as of January 1, 2021 or if you are entitled to an exemption or classification that is not reflected, please contact the

# Lake County Property Appraiser's Office at: 320 W. Main St., Suite A Tavares, FL 32778-3831 (352) 253-2150

If the Property Appraiser's Office is unable to resolve the matter as to the market value, classification, or an exemption, you may file a petition for adjustment with the Value Adjustment Board. Petition forms are available from the County Property Appraiser at <a href="https://www.lcpafl.org">www.lcpafl.org</a> and must be filed on or before:

	TAXING AUTHORITY HEARING INFORMATION			
TAXING AUTHORITY	PUBLIC HEARING DAT	E, LOCATION AND TIME	Ė	
Lake County BCC General Fund Lake County MSTU Ambulance Public Schools City of Umatilla St Johns Water Mgt Dist Lake County BCC Lake County Water Authority North Lake Hospital Dist	September 13, 2021 5:05 PM       Board Rm, 201         September 7, 2021 6:00 PM       City Hall, 1 September 14, 2021 5:05 PM         Hwy 100 West, September 14, 2021 5:05 PM       BCC Chambers,	315 W Main St Tav W Burleigh Blvd Tav Central Ave Uma 4049 Reid St Pal 315 W Main St Tav 315 W Main St Tav	rares, FL 32778 rares, FL 32778 rares, FL 32778 ratilla, FL 32784 ratka, FL 32177 rares, FL 32778 rares, FL 32778 rares, FL 32778	

YOUR FINAL TAX BILL MAY CONTAIN NON-AD VALOREM ASSESSMENTS WHICH MAY NOT BE REFLECTED ON THIS NOTICE SUCH AS ASSESSMENTS FOR ROADS, FIRE, GARBAGE, LIGHTING, DRAINAGE, WATER, SEWAGE, OR OTHER GOVERNMENTAL SERVICES AND FACILITIES WHICH MAY BE LEVIED BY YOUR COUNTY, CITY, SPECIAL DISTRICTS OR OTHER TAXING AUTHORITY.

NOTE: Non-ad valorem assessments are placed on this notice at the request of the respective local governing boards. Your tax collector will be including them on the November tax notice. For details on particular non-ad valorem assessments contact the levying local governing boards.

NOTE: Amounts shown on this form do not reflect early payment discounts you may have received or may be eligible to receive. (Discounts are a maximum of 4 percent of the amounts shown on this form).

	NON-AD VALOREM ASSESSMENTS			
LEVYING AUTHORITY	PURPOSE OF ASSESSMENT HEARING DATE, TIME, LOCATION, CONTACT	UNITS	RATE	ASSESSMENT
			_	
TOTAL ASSESSM	ENTS		_	0.00

## **EXPLANATION OF 'TAXING AUTHORITY TAX INFORMATION' SECTION**

#### **COLUMN 1 - "PRIOR TAXABLE VALUE"**

This column shows the prior assessed value less all applicable exemptions used in the calculation of taxes for that specific taxing authority.

#### COLUMNS 2 & 3 - "YOUR FINAL TAX RATE AND TAXES LAST YEAR"

These columns show the tax rate and taxes that applied last year to your property. These amounts were based on budgets adopted last year and your property's previous taxable value.

#### COLUMN 4 - "CURRENT TAXABLE VALUE"

This column shows the current assessed value less all applicable exemptions used in the calculation of taxes for that specific taxing authority. Various taxable values in this column may indicate the impact of Limited Income Senior or the Additional Homestead Exemption. Current year taxable values are as of January 1, 2021.

#### COLUMNS 5 & 6 - "YOUR TAX RATE AND TAXES IF NO BUDGET CHANGE IS MADE"

These columns show what your tax rate and taxes will be IF EACH TAXING AUTHORITY MAKES NO CHANGE TO ITS PROPERTY TAX LEVY. These amounts are based on last year's budgets and your current assessment.

#### COLUMNS 7 & 8 - "YOUR TAX RATE AND TAXES IF PROPOSED BUDGET CHANGE IS MADE"

These columns show what your tax rate and taxes will be this year under the BUDGET ACTUALLY PROPOSED by each taxing authority. The proposal is NOT final and may be amended at the public hearings shown at the top of this notice. The difference between columns 6 and 8 is the tax change proposed by each local taxing authority and is NOT the result of higher assessments.

## EXPLANATION OF 'PROPERTY APPRAISER VALUE INFORMATION' SECTION

MARKET (JUST) VALUE: The most probable sale price for a property in a competitive, open market involving a willing buyer and a willing seller.

ASSESSED VALUE: The value of your property after any "assessment reductions" have been applied. This value may also reflect an agricultural classification. If "assessment reductions" are applied or an agricultural classification is granted, the assessed value may be different for School versus Non-School taxing authorities and for the purpose of calculating tax levies.

ASSESSMENT REDUCTION: Properties can receive an assessment reduction for a number of reasons including the Save Our Homes Benefit and the 10% non-homestead property assessment limitation. Agricultural Classification is not an assessment reduction. It is an assessment determined per Florida Statute 193.461.

EXEMPTIONS: Any exemption that impacts your property is listed in this section along with its corresponding exemption value. Specific dollar or percentage reductions in assessed value may be applicable to a property based upon certain qualifications of the property owner. In some cases, an exemption's value may vary depending on the taxing authority. The tax impact of an exemption value may also vary for the same taxing authority, depending on the levy (i.e. operating millage vs. debt service millage).

AK NUMBER 1228573 FMG FUNDING LLC 10604 CRESCENT LAKE CT CLERMONT FL 34711

#### 2021

NOTICE OF PROPOSED
PROPERTY TAXES
AND
PROPOSED OR ADOPTED
NON-AD VALOREM ASSESSMENTS

# DO NOT PAY THIS IS NOT A BILL

\*SEE REVERSE SIDE FOR NON-AD VALOREM ASSESSMENTS AND EXPLANATIONS OF THE COLUMNS BELOW.

For more information concerning this notice, please visit our website at www.lcpafl.org.

	TAXING AUTHORITY TAX INFORMATION							
TAXING AUTHORITY 0006	PRIOR 2020 TAXABLE VALUE		INAL TAX RATE XES LAST YEAR 0006	CURRENT 2021 TAXABLE VALUE	TI IF N	RATE AND TAXES HIS YEAR O BUDGET IGE IS MADE	TI IF PROP	RATE AND TAXES HIS YEAR OSED BUDGET IGE IS MADE
	COLUMN 1	COLUMN 2 RATE	COLUMN 3 TAXES	COLUMN 4	COLUMN 5 RATE	COLUMN 6 TAXES	COLUMN 7 RATE	COLUMN 8 TAXES
Lake County BCC General Fund	15,836	5.0327	79.70	15,836	4.8351	76.57	5.0529	80.02
Lake County MSTU Ambulance	15,836	0.4629	7.33	15,836	0.4447	7.04	0.4629	7.33
Lake County MSTU Fire	15,836	0.4704	7.45	15,836	0.4326	6.85	0.5138	8.14
Public Schools								
By State Law	15,836	3.7010	58.61	15,836	3.5371	56.01	3.5940	56.91
By Local Board	15,836	2.9980	47.48	15,836	2.8652	45.37	2.9980	47.48
Lake County MSTU Stormwater	15,836	0.4957	7.85	15,836	0.4740	7.51	0.4957	7.85
Water Management District								
St Johns Water Mgt Dist	15,836	0.2287	3.62	15,836	0.2189	3.47	0.2287	3.62
Voter Approved Debt Payments								
Lake County BCC	15,836	0.1100	1.74	15,836	0.0918	1.45	0.0918	1.45
Independent Special Districts								
Lake County Water Authority	15,836	0.3368	5.33	15,836	0.3229	5.11	0.3229	5.11
North Lake Hospital Dist	15,836	0.8950	14.17	15,836	0.8550	13.54	1.0000	15.84
TOTAL AD VALOR	EM PROPERT	Y TAXES	233.28			222.92		233.75

PROPERTY APPRAISER VALUE INFORMATION				
	MARKET ASSESSED VALUE ASSESSED VALUE VALUE APPLIES TO SCHOOL MILLAGE APPLIES TO NON-SCHOOL MILLAGE			
PRIOR YEAR 2020	15,836	15,836	15,836	
CURRENT YEAR 2021	15,836	15,836	15,836	

ASSESSMENT REDUCTIONS	APPLIES TO	PRIOR VALUE 2020	CURRENT VALUE 2021
SAVE OUR HOMES	ALL TAXES	0	0
NON-HOMESTEAD 10% CAP	NON-SCHOOL TAXES	0	0
AGRICULTURAL CLASSIFICATION	ALL TAXES	0	0
OTHER	ALL TAXES	0	0
EXEMPTIONS	APPLIES TO	PRIOR VALUE 2020	CURRENT VALUE 2021
FIRST HOMESTEAD	ALL TAXES	0	0
ADDITIONAL HOMESTEAD	NON-SCHOOL TAXES	0	0
LIMITED INCOME SENIOR	COUNTY TAXES	0	0
LIMITED INCOME SENIOR	CITY TAXES	0	0
OTHER	ALL TAXES	0	0

If you feel the market value of the property is inaccurate or does not reflect fair market value as of January 1, 2021 or if you are entitled to an exemption or classification that is not reflected, please contact the

# Lake County Property Appraiser's Office at: 320 W. Main St., Suite A Tavares, FL 32778-3831 (352) 253-2150

If the Property Appraiser's Office is unable to resolve the matter as to the market value, classification, or an exemption, you may file a petition for adjustment with the Value Adjustment Board. Petition forms are available from the County Property Appraiser at <a href="https://www.lcpafl.org">www.lcpafl.org</a> and must be filed on or before:

	TAXING AUTHORITY HEARING INFORMATION		
TAXING AUTHORITY	PUBLIC HEARING DATE, LOCATION AND TIME		
Lake County BCC General Fund Lake County MSTU Ambulance Lake County MSTU Fire Public Schools Lake County MSTU Stormwater St Johns Water Mgt Dist Lake County BCC Lake County Water Authority North Lake Hospital Dist	September 14, 2021 5:05 PM       BCC Chambers, 315 W Main St       Tavares, FL       32778         September 14, 2021 5:05 PM       BCC Chambers, 315 W Main St       Tavares, FL       32778         September 14, 2021 5:05 PM       BCC Chambers, 315 W Main St       Tavares, FL       32778         September 13, 2021 5:05 PM       Board Rm, 201 W Burleigh Blvd       Tavares, FL       32778         September 14, 2021 5:05 PM       BCC Chambers, 315 W Main St       Tavares, FL       32778         September 14, 2021 5:05 PM       Hwy 100 West, 4049 Reid St       Palatka, FL       32177         September 8, 2021 5:05 PM       BCC Chambers, 315 W Main St       Tavares, FL       32778         September 9, 2021 5:30 PM       BCC Chambers, 315 W Main St       Tavares, FL       32778         September 9, 2021 5:30 PM       BCC Chambers, 315 W Main St       Tavares, FL       32778		

YOUR FINAL TAX BILL MAY CONTAIN NON-AD VALOREM ASSESSMENTS WHICH MAY NOT BE REFLECTED ON THIS NOTICE SUCH AS ASSESSMENTS FOR ROADS, FIRE, GARBAGE, LIGHTING, DRAINAGE, WATER, SEWAGE, OR OTHER GOVERNMENTAL SERVICES AND FACILITIES WHICH MAY BE LEVIED BY YOUR COUNTY, CITY, SPECIAL DISTRICTS OR OTHER TAXING AUTHORITY.

NOTE: Non-ad valorem assessments are placed on this notice at the request of the respective local governing boards. Your tax collector will be including them on the November tax notice. For details on particular non-ad valorem assessments contact the levying local governing boards.

NOTE: Amounts shown on this form do not reflect early payment discounts you may have received or may be eligible to receive. (Discounts are a maximum of 4 percent of the amounts shown on this form).

	NON-AD VALOREM ASSESSMENTS			
LEVYING AUTHORITY	PURPOSE OF ASSESSMENT HEARING DATE, TIME, LOCATION, CONTACT	UNITS	RATE	ASSESSMENT
TOTAL ASSESSME	ENTS	l		0.00

## **EXPLANATION OF 'TAXING AUTHORITY TAX INFORMATION' SECTION**

#### **COLUMN 1 - "PRIOR TAXABLE VALUE"**

This column shows the prior assessed value less all applicable exemptions used in the calculation of taxes for that specific taxing authority.

#### COLUMNS 2 & 3 - "YOUR FINAL TAX RATE AND TAXES LAST YEAR"

These columns show the tax rate and taxes that applied last year to your property. These amounts were based on budgets adopted last year and your property's previous taxable value.

#### COLUMN 4 - "CURRENT TAXABLE VALUE"

This column shows the current assessed value less all applicable exemptions used in the calculation of taxes for that specific taxing authority. Various taxable values in this column may indicate the impact of Limited Income Senior or the Additional Homestead Exemption. Current year taxable values are as of January 1, 2021.

#### COLUMNS 5 & 6 - "YOUR TAX RATE AND TAXES IF NO BUDGET CHANGE IS MADE"

These columns show what your tax rate and taxes will be IF EACH TAXING AUTHORITY MAKES NO CHANGE TO ITS PROPERTY TAX LEVY. These amounts are based on last year's budgets and your current assessment.

#### COLUMNS 7 & 8 - "YOUR TAX RATE AND TAXES IF PROPOSED BUDGET CHANGE IS MADE"

These columns show what your tax rate and taxes will be this year under the BUDGET ACTUALLY PROPOSED by each taxing authority. The proposal is NOT final and may be amended at the public hearings shown at the top of this notice. The difference between columns 6 and 8 is the tax change proposed by each local taxing authority and is NOT the result of higher assessments.

## EXPLANATION OF 'PROPERTY APPRAISER VALUE INFORMATION' SECTION

MARKET (JUST) VALUE: The most probable sale price for a property in a competitive, open market involving a willing buyer and a willing seller.

ASSESSED VALUE: The value of your property after any "assessment reductions" have been applied. This value may also reflect an agricultural classification. If "assessment reductions" are applied or an agricultural classification is granted, the assessed value may be different for School versus Non-School taxing authorities and for the purpose of calculating tax levies.

ASSESSMENT REDUCTION: Properties can receive an assessment reduction for a number of reasons including the Save Our Homes Benefit and the 10% non-homestead property assessment limitation. Agricultural Classification is not an assessment reduction. It is an assessment determined per Florida Statute 193.461.

EXEMPTIONS: Any exemption that impacts your property is listed in this section along with its corresponding exemption value. Specific dollar or percentage reductions in assessed value may be applicable to a property based upon certain qualifications of the property owner. In some cases, an exemption's value may vary depending on the taxing authority. The tax impact of an exemption value may also vary for the same taxing authority, depending on the levy (i.e. operating millage vs. debt service millage).

\*REAL ESTATE \* 40579 EAST FIRST AVE 08 18 27 0100 071 00500 EAST UMATILLA PB 6 PG 87-95 LOTS 5, 6, 7, 8, 9, 10 BLK 71, ORB 5654 PG 594

AK NUMBER 3275977 FMG FUNDING LLC 10604 CRESCENT LAKE CT CLERMONT FL 34711

#### 2021

NOTICE OF PROPOSED
PROPERTY TAXES
AND
PROPOSED OR ADOPTED
NON-AD VALOREM ASSESSMENTS

# DO NOT PAY THIS IS NOT A BILL

\*SEE REVERSE SIDE FOR NON-AD VALOREM ASSESSMENTS AND EXPLANATIONS OF THE COLUMNS BELOW.

For more information concerning this notice, please visit our website at www.lcpafl.org.

	TAXING AUTHORITY TAX INFORMATION								
TAXING AUTHORITY 0006	PRIOR 2020 TAXABLE VALUE		INAL TAX RATE XES LAST YEAR 0006	CURRENT 2021 TAXABLE VALUE	I I I I I I I I I I I I I I I I I I I		TI IF PROP	YOUR TAX RATE AND TAXES THIS YEAR IF PROPOSED BUDGET CHANGE IS MADE	
	COLUMN 1	COLUMN 2 RATE	COLUMN 3 TAXES	COLUMN 4	COLUMN 5 RATE	COLUMN 6 TAXES	COLUMN 7 RATE	COLUMN 8 TAXES	
Lake County BCC General Fund	8,639	5.0327	43.48	9,503	4.8351	45.95	5.0529	48.02	
Lake County MSTU Ambulance	8,639	0.4629	4.00	9,503	0.4447	4.23	0.4629	4.40	
Lake County MSTU Fire	8,639	0.4704	4.06	9,503	0.4326	4.11	0.5138	4.88	
Public Schools									
By State Law	20,528	3.7010	75.97	20,528	3.5371	72.61	3.5940	73.78	
By Local Board	20,528	2.9980	61.54	20,528	2.8652	58.82	2.9980	61.54	
Lake County MSTU Stormwater	8,639	0.4957	4.28	9,503	0.4740	4.50	0.4957	4.71	
Water Management District St Johns Water Mgt Dist	8,639	0.2287	1.98	9,503	0.2189	2.08	0.2287	2.17	
Voter Approved Debt Payments Lake County BCC	8,639	0.1100	0.95	9,503	0.0918	0.87	0.0918	0.87	
Independent Special Districts									
Lake County Water Authority	8,639	0.3368	2.91	9,503	0.3229	3.07	0.3229	3.07	
North Lake Hospital Dist	8,639	0.8950	7.73	9,503	0.8550	8.13	1.0000	9.50	
TOTAL AD VALOR	EM PROPERT	Y TAXES	206.90			204.37		212.94	

PROPERTY APPRAISER VALUE INFORMATION							
	MARKET VALUE  ASSESSED VALUE APPLIES TO SCHOOL MILLAGE  ASSESSED VALUE APPLIES TO NON-SCHOOL MILLAGE						
PRIOR YEAR 2020	20,528	20,528	8,639				
CURRENT YEAR 2021	20,528	20,528	9,503				

ASSESSMENT REDUCTIONS	APPLIES TO	PRIOR VALUE 2020	CURRENT VALUE 2021
SAVE OUR HOMES	ALL TAXES	0	0
NON-HOMESTEAD 10% CAP	NON-SCHOOL TAXES	11,889	11,025
AGRICULTURAL CLASSIFICATION	ALL TAXES	0	0
OTHER	ALL TAXES	0	0
EXEMPTIONS	APPLIES TO	PRIOR VALUE 2020	CURRENT VALUE 2021
FIRST HOMESTEAD	ALL TAXES	0	0
ADDITIONAL HOMESTEAD	NON-SCHOOL TAXES	0	0
LIMITED INCOME SENIOR	COUNTY TAXES	0	0
LIMITED INCOME SENIOR	CITY TAXES	0	0
OTHER	ALL TAXES	0	0

If you feel the market value of the property is inaccurate or does not reflect fair market value as of January 1, 2021 or if you are entitled to an exemption or classification that is not reflected, please contact the

# Lake County Property Appraiser's Office at: 320 W. Main St., Suite A Tavares, FL 32778-3831 (352) 253-2150

If the Property Appraiser's Office is unable to resolve the matter as to the market value, classification, or an exemption, you may file a petition for adjustment with the Value Adjustment Board. Petition forms are available from the County Property Appraiser at <a href="https://www.lcpafl.org">www.lcpafl.org</a> and must be filed on or before:

TAXING AUTHORITY HEARING INFORMATION								
TAXING AUTHORITY	PUBLIC HEARING DATE, LOCATION AND TIME							
Lake County BCC General Fund Lake County MSTU Ambulance Lake County MSTU Fire Public Schools Lake County MSTU Stormwater St Johns Water Mgt Dist Lake County BCC Lake County Water Authority North Lake Hospital Dist	September 14, 2021 5:05 PM       BCC Chambers, 315 W Main St       Tavares, FL       32778         September 14, 2021 5:05 PM       BCC Chambers, 315 W Main St       Tavares, FL       32778         September 14, 2021 5:05 PM       BCC Chambers, 315 W Main St       Tavares, FL       32778         September 13, 2021 5:05 PM       Board Rm, 201 W Burleigh Blvd       Tavares, FL       32778         September 14, 2021 5:05 PM       BCC Chambers, 315 W Main St       Tavares, FL       32778         September 14, 2021 5:05 PM       Hwy 100 West, 4049 Reid St       Palatka, FL       32177         September 14, 2021 5:05 PM       BCC Chambers, 315 W Main St       Tavares, FL       32778         September 8, 2021 5:05 PM       BCC Chambers, 315 W Main St       Tavares, FL       32778         September 9, 2021 5:30 PM       BCC Chambers, 315 W Main St       Tavares, FL       32778							

YOUR FINAL TAX BILL MAY CONTAIN NON-AD VALOREM ASSESSMENTS WHICH MAY NOT BE REFLECTED ON THIS NOTICE SUCH AS ASSESSMENTS FOR ROADS, FIRE, GARBAGE, LIGHTING, DRAINAGE, WATER, SEWAGE, OR OTHER GOVERNMENTAL SERVICES AND FACILITIES WHICH MAY BE LEVIED BY YOUR COUNTY, CITY, SPECIAL DISTRICTS OR OTHER TAXING AUTHORITY.

NOTE: Non-ad valorem assessments are placed on this notice at the request of the respective local governing boards. Your tax collector will be including them on the November tax notice. For details on particular non-ad valorem assessments contact the levying local governing boards.

NOTE: Amounts shown on this form do not reflect early payment discounts you may have received or may be eligible to receive. (Discounts are a maximum of 4 percent of the amounts shown on this form).

	NON-AD VALOREM ASSESSMENTS			
LEVYING AUTHORITY	PURPOSE OF ASSESSMENT HEARING DATE, TIME, LOCATION, CONTACT	UNITS	RATE	ASSESSMENT
TOTAL ASSESSME	ENTS	l		0.00

## **EXPLANATION OF 'TAXING AUTHORITY TAX INFORMATION' SECTION**

#### **COLUMN 1 - "PRIOR TAXABLE VALUE"**

This column shows the prior assessed value less all applicable exemptions used in the calculation of taxes for that specific taxing authority.

#### COLUMNS 2 & 3 - "YOUR FINAL TAX RATE AND TAXES LAST YEAR"

These columns show the tax rate and taxes that applied last year to your property. These amounts were based on budgets adopted last year and your property's previous taxable value.

#### COLUMN 4 - "CURRENT TAXABLE VALUE"

This column shows the current assessed value less all applicable exemptions used in the calculation of taxes for that specific taxing authority. Various taxable values in this column may indicate the impact of Limited Income Senior or the Additional Homestead Exemption. Current year taxable values are as of January 1, 2021.

#### COLUMNS 5 & 6 - "YOUR TAX RATE AND TAXES IF NO BUDGET CHANGE IS MADE"

These columns show what your tax rate and taxes will be IF EACH TAXING AUTHORITY MAKES NO CHANGE TO ITS PROPERTY TAX LEVY. These amounts are based on last year's budgets and your current assessment.

#### COLUMNS 7 & 8 - "YOUR TAX RATE AND TAXES IF PROPOSED BUDGET CHANGE IS MADE"

These columns show what your tax rate and taxes will be this year under the BUDGET ACTUALLY PROPOSED by each taxing authority. The proposal is NOT final and may be amended at the public hearings shown at the top of this notice. The difference between columns 6 and 8 is the tax change proposed by each local taxing authority and is NOT the result of higher assessments.

## EXPLANATION OF 'PROPERTY APPRAISER VALUE INFORMATION' SECTION

MARKET (JUST) VALUE: The most probable sale price for a property in a competitive, open market involving a willing buyer and a willing seller.

ASSESSED VALUE: The value of your property after any "assessment reductions" have been applied. This value may also reflect an agricultural classification. If "assessment reductions" are applied or an agricultural classification is granted, the assessed value may be different for School versus Non-School taxing authorities and for the purpose of calculating tax levies.

ASSESSMENT REDUCTION: Properties can receive an assessment reduction for a number of reasons including the Save Our Homes Benefit and the 10% non-homestead property assessment limitation. Agricultural Classification is not an assessment reduction. It is an assessment determined per Florida Statute 193.461.

EXEMPTIONS: Any exemption that impacts your property is listed in this section along with its corresponding exemption value. Specific dollar or percentage reductions in assessed value may be applicable to a property based upon certain qualifications of the property owner. In some cases, an exemption's value may vary depending on the taxing authority. The tax impact of an exemption value may also vary for the same taxing authority, depending on the levy (i.e. operating millage vs. debt service millage).

\*REAL ESTATE \*
13302 DAFFODIL WAY
32 20 26 1505 000 00600
ASTATULA, ROSE HOLLOW PHASE II SUB LOT 6 PB 39 PG
80 ORB 5709 PG 1577

AK NUMBER 3781390 FMG FUNDING LLC 10604 CRESCENT LAKE CT CLERMONT FL 34711

#### 2021

NOTICE OF PROPOSED
PROPERTY TAXES
AND
PROPOSED OR ADOPTED
NON-AD VALOREM ASSESSMENTS

# DO NOT PAY THIS IS NOT A BILL

\*SEE REVERSE SIDE FOR NON-AD VALOREM ASSESSMENTS AND EXPLANATIONS OF THE COLUMNS BELOW.

For more information concerning this notice, please visit our website at www.lcpafl.org.

	TAXING AUTHORITY TAX INFORMATION							
TAXING AUTHORITY 000A	PRIOR 2020 TAXABLE VALUE		INAL TAX RATE XES LAST YEAR 000A	CURRENT 2021 TAXABLE VALUE	YOUR TAX RATE AND TAXES THIS YEAR IF NO BUDGET CHANGE IS MADE		YOUR TAX RATE AND TAXES THIS YEAR IF PROPOSED BUDGET CHANGE IS MADE	
	COLUMN 1	COLUMN 2 RATE	COLUMN 3 TAXES	COLUMN 4	COLUMN 5 RATE	COLUMN 6 TAXES	COLUMN 7 RATE	COLUMN 8 TAXES
Lake County BCC General Fund	19,166	5.0327	96.46	21,083	4.8351	101.94	5.0529	106.53
Lake County MSTU Ambulance	19,166	0.4629	8.87	21,083	0.4447	9.38	0.4629	9.76
Lake County MSTU Fire	19,166	0.4704	9.02	21,083	0.4326	9.12	0.5138	10.83
Public Schools								
By State Law	22,800	3.7010	84.38	37,080	3.5371	131.16	3.5940	133.27
By Local Board	22,800	2.9980	68.35	37,080	2.8652	106.24	2.9980	111.17
Town of Astatula	19,166	7.5000	143.75	21,083	7.1113	149.93	7.5000	158.12
Water Management District St Johns Water Mgt Dist	19,166	0.2287	4.38	21,083	0.2189	4.62	0.2287	4.82
Voter Approved Debt Payments Lake County BCC	19,166	0.1100	2.11	21,083	0.0918	1.94	0.0918	1.94
Independent Special Districts								
Lake County Water Authority	19,166	0.3368	6.46	21,083	0.3229	6.81	0.3229	6.81
North Lake Hospital Dist	19,166	0.8950	17.15	21,083	0.8550	18.03	1.0000	21.08
TOTAL AD VALOREM PROPERTY TAXES		Y TAXES	440.93			539.17		564.33

PROPERTY APPRAISER VALUE INFORMATION							
	MARKET VALUE  ASSESSED VALUE APPLIES TO SCHOOL MILLAGE  ASSESSED VALUE APPLIES TO NON-SCHOOL MILLAGE						
PRIOR YEAR 2020	22,800	22,800	19,166				
CURRENT YEAR 2021	37,080	37,080	21,083				

ASSESSMENT REDUCTIONS	APPLIES TO	PRIOR VALUE 2020	CURRENT VALUE 2021
SAVE OUR HOMES	ALL TAXES	0	0
NON-HOMESTEAD 10% CAP	NON-SCHOOL TAXES	3,634	15,997
AGRICULTURAL CLASSIFICATION	ALL TAXES	0	0
OTHER	ALL TAXES	0	0
EXEMPTIONS	APPLIES TO	PRIOR VALUE 2020	CURRENT VALUE 2021
FIRST HOMESTEAD	ALL TAXES	0	0
ADDITIONAL HOMESTEAD	NON-SCHOOL TAXES	0	0
LIMITED INCOME SENIOR	COUNTY TAXES	0	0
LIMITED INCOME SENIOR	CITY TAXES	0	0
OTHER	ALL TAXES	0	0

If you feel the market value of the property is inaccurate or does not reflect fair market value as of January 1, 2021 or if you are entitled to an exemption or classification that is not reflected, please contact the

# Lake County Property Appraiser's Office at: 320 W. Main St., Suite A Tavares, FL 32778-3831 (352) 253-2150

If the Property Appraiser's Office is unable to resolve the matter as to the market value, classification, or an exemption, you may file a petition for adjustment with the Value Adjustment Board. Petition forms are available from the County Property Appraiser at <a href="https://www.lcpafl.org">www.lcpafl.org</a> and must be filed on or before:

TAXING AUTHORITY HEARING INFORMATION								
TAXING AUTHORITY	PUBLIC HEARING DATE, LOCATION AND TIME							
Lake County BCC General Fund Lake County MSTU Ambulance Lake County MSTU Fire Public Schools Town of Astatula St Johns Water Mgt Dist Lake County BCC Lake County Water Authority North Lake Hospital Dist	September 14, 2021 5:05 PM SCC Chambers, 315 W Main St Tavares, FL September 14, 2021 5:05 PM SCC Chambers, 315 W Main St Tavares, FL September 14, 2021 5:05 PM Scot Chambers, 315 W Main St Tavares, FL September 13, 2021 5:05 PM Soard Rm, 201 W Burleigh Blvd Tavares, FL September 14, 2021 7:00 PM Town Hall, 25009 CR 561 Astatula, FL September 14, 2021 5:05 PM September 14, 2021 5:05 PM September 14, 2021 5:05 PM September 8, 2021 5:05 PM September 8, 2021 5:05 PM September 9, 2021 5:30 PM SCC Chambers, 315 W Main St Tavares, FL September 9, 2021 5:30 PM SCC Chambers, 315 W Main St Tavares, FL September 9, 2021 5:30 PM SCC Chambers, 315 W Main St Tavares, FL September 9, 2021 5:30 PM SCC Chambers, 315 W Main St Tavares, FL September 9, 2021 5:30 PM SCC Chambers, 315 W Main St Tavares, FL September 9, 2021 5:30 PM SCC Chambers, 315 W Main St Tavares, FL September 9, 2021 5:30 PM SCC Chambers, 315 W Main St Tavares, FL September 9, 2021 5:30 PM SCC Chambers, 315 W Main St Tavares, FL September 9, 2021 5:30 PM SCC Chambers, 315 W Main St Tavares, FL September 9, 2021 5:30 PM SCC Chambers, 315 W Main St Tavares, FL September 9, 2021 5:30 PM SCC Chambers, 315 W Main St Tavares, FL September 9, 2021 5:30 PM SCC Chambers, 315 W Main St Tavares, FL September 9, 2021 5:30 PM SCC Chambers, 315 W Main St Tavares, FL September 9, 2021 5:30 PM SCC Chambers, 315 W Main St Tavares, FL September 9, 2021 5:30 PM SCC Chambers, 315 W Main St Tavares, FL September 9, 2021 5:30 PM SCC Chambers, 315 W Main St Tavares, FL September 9, 2021 5:30 PM SCC Chambers, 315 W Main St Tavares, FL September 9, 2021 5:30 PM SCC Chambers, 315 W Main St Tavares, FL September 9, 2021 5:30 PM SCC Chambers, 315 W Main St Tavares, FL September 9, 2021 5:30 PM SCC Chambers, 315 W Main St Tavares, FL September 9, 2021 5:30 PM SCC Chambers, 315 W Main St Tavares, FL September 9, 2021 5:30 PM SCC Chambers, 315 W Main St Tavares, FL September 9, 2021 5:30 PM SCC Chambers, 315 W Main St Tavares, FL September 9, 2021 5:30 PM SCC Chambers, 315 W Main St Tavare	32778 32778 32778 34705 32177 32778 32778						

YOUR FINAL TAX BILL MAY CONTAIN NON-AD VALOREM ASSESSMENTS WHICH MAY NOT BE REFLECTED ON THIS NOTICE SUCH AS ASSESSMENTS FOR ROADS, FIRE, GARBAGE, LIGHTING, DRAINAGE, WATER, SEWAGE, OR OTHER GOVERNMENTAL SERVICES AND FACILITIES WHICH MAY BE LEVIED BY YOUR COUNTY, CITY, SPECIAL DISTRICTS OR OTHER TAXING AUTHORITY.

NOTE: Non-ad valorem assessments are placed on this notice at the request of the respective local governing boards. Your tax collector will be including them on the November tax notice. For details on particular non-ad valorem assessments contact the levying local governing boards.

NOTE: Amounts shown on this form do not reflect early payment discounts you may have received or may be eligible to receive. (Discounts are a maximum of 4 percent of the amounts shown on this form).

	NON-AD VALOREM ASSESSMENTS			
LEVYING AUTHORITY	PURPOSE OF ASSESSMENT HEARING DATE, TIME, LOCATION, CONTACT	UNITS	RATE	ASSESSMENT
TOTAL ASSESSMI	I Ents		_	0.00

## **EXPLANATION OF 'TAXING AUTHORITY TAX INFORMATION' SECTION**

#### **COLUMN 1 - "PRIOR TAXABLE VALUE"**

This column shows the prior assessed value less all applicable exemptions used in the calculation of taxes for that specific taxing authority.

#### COLUMNS 2 & 3 - "YOUR FINAL TAX RATE AND TAXES LAST YEAR"

These columns show the tax rate and taxes that applied last year to your property. These amounts were based on budgets adopted last year and your property's previous taxable value.

#### COLUMN 4 - "CURRENT TAXABLE VALUE"

This column shows the current assessed value less all applicable exemptions used in the calculation of taxes for that specific taxing authority. Various taxable values in this column may indicate the impact of Limited Income Senior or the Additional Homestead Exemption. Current year taxable values are as of January 1, 2021.

#### COLUMNS 5 & 6 - "YOUR TAX RATE AND TAXES IF NO BUDGET CHANGE IS MADE"

These columns show what your tax rate and taxes will be IF EACH TAXING AUTHORITY MAKES NO CHANGE TO ITS PROPERTY TAX LEVY. These amounts are based on last year's budgets and your current assessment.

#### COLUMNS 7 & 8 - "YOUR TAX RATE AND TAXES IF PROPOSED BUDGET CHANGE IS MADE"

These columns show what your tax rate and taxes will be this year under the BUDGET ACTUALLY PROPOSED by each taxing authority. The proposal is NOT final and may be amended at the public hearings shown at the top of this notice. The difference between columns 6 and 8 is the tax change proposed by each local taxing authority and is NOT the result of higher assessments.

## EXPLANATION OF 'PROPERTY APPRAISER VALUE INFORMATION' SECTION

MARKET (JUST) VALUE: The most probable sale price for a property in a competitive, open market involving a willing buyer and a willing seller.

ASSESSED VALUE: The value of your property after any "assessment reductions" have been applied. This value may also reflect an agricultural classification. If "assessment reductions" are applied or an agricultural classification is granted, the assessed value may be different for School versus Non-School taxing authorities and for the purpose of calculating tax levies.

ASSESSMENT REDUCTION: Properties can receive an assessment reduction for a number of reasons including the Save Our Homes Benefit and the 10% non-homestead property assessment limitation. Agricultural Classification is not an assessment reduction. It is an assessment determined per Florida Statute 193.461.

EXEMPTIONS: Any exemption that impacts your property is listed in this section along with its corresponding exemption value. Specific dollar or percentage reductions in assessed value may be applicable to a property based upon certain qualifications of the property owner. In some cases, an exemption's value may vary depending on the taxing authority. The tax impact of an exemption value may also vary for the same taxing authority, depending on the levy (i.e. operating millage vs. debt service millage).