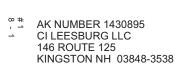
*REAL ESTATE * 3230 US HIGHWAY 441/27 10 19 24 0200 000 02500 FRUITLAND PARK, CASA LOMA BEG AT SW COR OF LOT 25, RUN N 89 DEG 58MIN E 165.65 F



Որինի Ոսորի Որոի Որոի Որոնի Ունանի հանդի Ունա

2020

NOTICE OF PROPOSED
PROPERTY TAXES
AND
PROPOSED OR ADOPTED
NON-AD VALOREM ASSESSMENTS

DO NOT PAY THIS IS NOT A BILL

*SEE REVERSE SIDE FOR NON-AD VALOREM ASSESSMENTS AND EXPLANATIONS OF THE COLUMNS BELOW.

For more information concerning this notice, please visit our website at www.lcpafl.org.

	TAXING AUTHORITY TAX INFORMATION							
TAXING AUTHORITY 00F1	PRIOR 2019 TAXABLE VALUE		INAL TAX RATE XES LAST YEAR 00F1	CURRENT 2020 TAXABLE VALUE	TI IF N	RATE AND TAXES HIS YEAR O BUDGET GE IS MADE	IF PROP	RATE AND TAXES HIS YEAR OSED BUDGET GE IS MADE
	COLUMN 1	COLUMN 2 RATE	COLUMN 3 TAXES	COLUMN 4	COLUMN 5 RATE	COLUMN 6 TAXES	COLUMN 7 RATE	COLUMN 8 TAXES
Lake County BCC General Fund Lake County MSTU Ambulance	1,011,375 1,011,375	5.0734 0.4629	5,131.11 468.17	1,076,708 1,076,708	4.8002 0.4380	5,168.41 471.60	5.0327 0.4629	5,418.75 498.41
Public Schools By State Law By Local Board	1,011,375 1,011,375	3.8850 2.9980	3,929.19 3,032.10	1,076,708 1,076,708	3.6600 2.8243	3,940.75 3,040.95	3.7010 2.9980	3,984.90 3,227.97
City of Fruitland Park	1,011,375	3.9134	3,957.91	1,076,708	3.7760	4,065.65	3.9134	4,213.59
Water Management District St Johns Water Mgt Dist	1,011,375	0.2414	244.15	1,076,708	0.2287	246.24	0.2287	246.24
Voter Approved Debt Payments Lake County BCC	1,011,375	0.1100	111.25	1,076,708	0.1100	118.44	0.1100	118.44
Independent Special Districts Lake County Water Authority North Lake Hospital Dist	1,011,375 1,011,375	0.3557 0.9500	359.75 960.81	1,076,708 1,076,708	0.3368 0.8950	362.64 963.65	0.3557 1.0000	382.99 1,076.71
TOTAL AD VALOR	EM PROPERT	Y TAXES	18,194.44			18,378.33		19,168.00

PROPERTY APPRAISER VALUE INFORMATION								
MARKET ASSESSED VALUE ASSESSED VALUE VALUE APPLIES TO SCHOOL MILLAGE APPLIES TO NON-SCHOOL MILLAGE								
PRIOR YEAR 2019	1,011,375	1,011,375	1,011,375					
CURRENT YEAR 2020	1,076,708	1,076,708	1,076,708					

ASSESSMENT REDUCTIONS	APPLIES TO	PRIOR VALUE 2019	CURRENT VALUE 2020
SAVE OUR HOMES	ALL TAXES	0	0
NON-HOMESTEAD 10% CAP	NON-SCHOOL TAXES	0	0
AGRICULTURAL CLASSIFICATION	ALL TAXES	0	0
OTHER	ALL TAXES	0	0
EXEMPTIONS	APPLIES TO	PRIOR VALUE 2019	CURRENT VALUE 2020
FIRST HOMESTEAD	ALL TAXES	0	0
ADDITIONAL HOMESTEAD	NON-SCHOOL TAXES	0	0
LIMITED INCOME SENIOR	COUNTY TAXES	0	0
LIMITED INCOME SENIOR	CITY TAXES	0	0
OTHER	ALL TAXES	0	0

If you feel the market value of the property is inaccurate or does not reflect fair market value as of January 1, 2020 or if you are entitled to an exemption or classification that is not reflected, please contact the

Lake County Property Appraiser's Office at: 320 W. Main St., Suite A Tavares, FL 32778-3831 (352) 253-2150

If the Property Appraiser's Office is unable to resolve the matter as to the market value, classification, or an exemption, you may file a petition for adjustment with the Value Adjustment Board. Petition forms are available from the County Property Appraiser at www.lcpafl.org and must be filed on or before:

	TAXING AUTHORITY HEARING INFORMATION							
TAXING AUTHORITY	PUBLIC HEARING DATE, LOCATION AND TIME							
Lake County BCC General Fund Lake County MSTU Ambulance Public Schools City of Fruitland Park St Johns Water Mgt Dist Lake County BCC Lake County Water Authority North Lake Hospital Dist	September 15, 2020 5:05 PM BC September 14, 2020 5:05 PM BO September 10, 2020 6:00 PM Ci September 8, 2020 5:05 PM Vi September 15, 2020 5:05 PM BC September 9, 2020 5:05 PM BC	C Chambers, 315 W Main St C Chambers, 315 W Main St ard Rm, 201 W Burleigh Blvd ty Hall, 506 W Berckman St sit www.sjrwmd.com C Chambers, 315 W Main St C Chambers, 315 W Main St C Chambers, 315 W Main St	Tavares, FL 32778 Tavares, FL 32778 Tavares, FL 32778 Fruitland Park, FL (386)312-2332 Tavares, FL 32778 Tavares, FL 32778 Tavares, FL 32778	34731				

YOUR FINAL TAX BILL MAY CONTAIN NON-AD VALOREM ASSESSMENTS WHICH MAY NOT BE REFLECTED ON THIS NOTICE SUCH AS ASSESSMENTS FOR ROADS, FIRE, GARBAGE, LIGHTING, DRAINAGE, WATER, SEWAGE, OR OTHER GOVERNMENTAL SERVICES AND FACILITIES WHICH MAY BE LEVIED BY YOUR COUNTY, CITY, SPECIAL DISTRICTS OR OTHER TAXING AUTHORITY.

NOTE: Non-ad valorem assessments are placed on this notice at the request of the respective local governing boards. Your tax collector will be including them on the November tax notice. For details on particular non-ad valorem assessments contact the levying local governing boards.

NOTE: Amounts shown on this form do not reflect early payment discounts you may have received or may be eligible to receive. (Discounts are a maximum of 4 percent of the amounts shown on this form).

	NON-AD VALOREM ASSESSMENTS								
LEVYING AUTHORITY		PURPOSE OF ASSESSMENT HEARING DATE, TIME, LOCATION, CONTACT							
Fruitland Park	Fire Rescue Non-Residential Units	Sept 10, 6:00 PM	506 W Berckman St (352)360-6727	23411.00	0.103	2411.33			
TOTAL ASSESSM	MENTS				_	2411.33			

EXPLANATION OF 'TAXING AUTHORITY TAX INFORMATION' SECTION

COLUMN 1 - "PRIOR TAXABLE VALUE"

This column shows the prior assessed value less all applicable exemptions used in the calculation of taxes for that specific taxing authority.

COLUMNS 2 & 3 - "YOUR FINAL TAX RATE AND TAXES LAST YEAR"

These columns show the tax rate and taxes that applied last year to your property. These amounts were based on budgets adopted last year and your property's previous taxable value.

COLUMN 4 - "CURRENT TAXABLE VALUE"

This column shows the current assessed value less all applicable exemptions used in the calculation of taxes for that specific taxing authority. Various taxable values in this column may indicate the impact of Limited Income Senior or the Additional Homestead Exemption. Current year taxable values are as of January 1, 2020.

COLUMNS 5 & 6 - "YOUR TAX RATE AND TAXES IF NO BUDGET CHANGE IS MADE"

These columns show what your tax rate and taxes will be IF EACH TAXING AUTHORITY MAKES NO CHANGE TO ITS PROPERTY TAX LEVY. These amounts are based on last year's budgets and your current assessment.

COLUMNS 7 & 8 - "YOUR TAX RATE AND TAXES IF PROPOSED BUDGET CHANGE IS MADE"

These columns show what your tax rate and taxes will be this year under the BUDGET ACTUALLY PROPOSED by each taxing authority. The proposal is NOT final and may be amended at the public hearings shown at the top of this notice. The difference between columns 6 and 8 is the tax change proposed by each local taxing authority and is NOT the result of higher assessments.

EXPLANATION OF 'PROPERTY APPRAISER VALUE INFORMATION' SECTION

MARKET (JUST) VALUE: The most probable sale price for a property in a competitive, open market involving a willing buyer and a willing seller.

ASSESSED VALUE: The value of your property after any "assessment reductions" have been applied. This value may also reflect an agricultural classification. If "assessment reductions" are applied or an agricultural classification is granted, the assessed value may be different for School versus Non-School taxing authorities and for the purpose of calculating tax levies.

ASSESSMENT REDUCTION: Properties can receive an assessment reduction for a number of reasons including the Save Our Homes Benefit and the 10% non-homestead property assessment limitation. Agricultural Classification is not an assessment reduction. It is an assessment determined per Florida Statute 193.461.

EXEMPTIONS: Any exemption that impacts your property is listed in this section along with its corresponding exemption value. Specific dollar or percentage reductions in assessed value may be applicable to a property based upon certain qualifications of the property owner. In some cases, an exemption's value may vary depending on the taxing authority. The tax impact of an exemption value may also vary for the same taxing authority, depending on the levy (i.e. operating millage vs. debt service millage).

*REAL ESTATE *
110 RUSER-URY WAY
09 19 24 0400 024 00008
FRUITLAND PARK N 144.22 FT OF S 238.22 F T OF E 117.73
FT OF W 240 FT OF BLK 24 P



NOTICE OF PROPOSED
PROPERTY TAXES
AND
PROPOSED OR ADOPTED
NON-AD VALOREM ASSESSMENTS

DO NOT PAY THIS IS NOT A BILL

*SEE REVERSE SIDE FOR NON-AD VALOREM ASSESSMENTS AND EXPLANATIONS OF THE COLUMNS BELOW.

For more information concerning this notice, please visit our website at www.lcpafl.org.



AK NUMBER 2619066 DODGE FREEMAN WILL PO BOX 11 FAIR HAVEN VT 05743-0011

Պեդիդ-իեկիյլելՈԱլիլիգիիիիիրակըգիիդեկիգիհեկ

TAXING AUTHORITY TAX INFORMATION								
TAXING AUTHORITY 00F1	PRIOR 2019 TAXABLE VALUE		NAL TAX RATE XES LAST YEAR 00F1	CURRENT 2020 TAXABLE VALUE	TI IF N	RATE AND TAXES HIS YEAR O BUDGET GE IS MADE	IF PROP	RATE AND TAXES HIS YEAR OSED BUDGET IGE IS MADE
	COLUMN 1	COLUMN 2 RATE	COLUMN 3 TAXES	COLUMN 4	COLUMN 5 RATE	COLUMN 6 TAXES	COLUMN 7 RATE	COLUMN 8 TAXES
Lake County BCC General Fund	,	5.0734	647.98	140,494	4.8002	674.40	5.0327	707.06
Lake County MSTU Ambulance	127,722	0.4629	59.12	140,494	0.4380	61.54	0.4629	65.03
Public Schools								
By State Law	127,722	3.8850	496.20	172,399	3.6600	630.98	3.7010	638.05
By Local Board	127,722	2.9980	382.91	172,399	2.8243	486.91	2.9980	516.85
City of Fruitland Park	127,722	3.9134	499.83	140,494	3.7760	530.51	3.9134	549.81
Water Management District								
St Johns Water Mgt Dist	127,722	0.2414	30.83	140,494	0.2287	32.13	0.2287	32.13
Voter Approved Debt Payments								
Lake County BCC	127,722	0.1100	14.05	140,494	0.1100	15.45	0.1100	15.45
Independent Special Districts								
Lake County Water Authority	127,722	0.3557	45.43	140,494	0.3368	47.32	0.3557	49.97
North Lake Hospital Dist	127,722	0.9500	121.34	140,494	0.8950	125.74	1.0000	140.49
TOTAL AD VALOR	EM PROPERT	Y TAXES	2,297.69			2,604.98		2,714.84

PROPERTY APPRAISER VALUE INFORMATION								
	MARKET VALUE	ASSESSED VALUE APPLIES TO SCHOOL MILLAGE	ASSESSED VALUE APPLIES TO NON-SCHOOL MILLAGE					
PRIOR YEAR 2019	127,722	127,722	127,722					
CURRENT YEAR 2020	172,399	172,399	140,494					

ASSESSMENT REDUCTIONS	APPLIES TO	PRIOR VALUE 2019	CURRENT VALUE 2020
SAVE OUR HOMES	ALL TAXES	0	0
NON-HOMESTEAD 10% CAP	NON-SCHOOL TAXES	0	31,905
AGRICULTURAL CLASSIFICATION	ALL TAXES	0	0
OTHER	ALL TAXES	0	0
EXEMPTIONS	APPLIES TO	PRIOR VALUE 2019	CURRENT VALUE 2020
FIRST HOMESTEAD	ALL TAXES	0	0
ADDITIONAL HOMESTEAD	NON-SCHOOL TAXES	0	0
LIMITED INCOME SENIOR	COUNTY TAXES	0	0
LIMITED INCOME SENIOR	CITY TAXES	0	0
OTHER	ALL TAXES	0	0

If you feel the market value of the property is inaccurate or does not reflect fair market value as of January 1, 2020 or if you are entitled to an exemption or classification that is not reflected, please contact the

Lake County Property Appraiser's Office at: 320 W. Main St., Suite A Tavares, FL 32778-3831 (352) 253-2150

If the Property Appraiser's Office is unable to resolve the matter as to the market value, classification, or an exemption, you may file a petition for adjustment with the Value Adjustment Board. Petition forms are available from the County Property Appraiser at www.lcpafl.org and must be filed on or before:

	TAXING AUTHORITY HEARING INFORMATION							
TAXING AUTHORITY	PUBLIC HEARING DATE, LOCATION AND TIME							
Lake County BCC General Fund Lake County MSTU Ambulance Public Schools City of Fruitland Park St Johns Water Mgt Dist Lake County BCC Lake County Water Authority North Lake Hospital Dist	September 15, 2020 5:05 PM BC September 14, 2020 5:05 PM BO September 10, 2020 6:00 PM Ci September 8, 2020 5:05 PM Vi September 15, 2020 5:05 PM BC September 9, 2020 5:05 PM BC	C Chambers, 315 W Main St C Chambers, 315 W Main St ard Rm, 201 W Burleigh Blvd ty Hall, 506 W Berckman St sit www.sjrwmd.com C Chambers, 315 W Main St C Chambers, 315 W Main St C Chambers, 315 W Main St	Tavares, FL 32778 Tavares, FL 32778 Tavares, FL 32778 Fruitland Park, FL (386)312-2332 Tavares, FL 32778 Tavares, FL 32778 Tavares, FL 32778	34731				

YOUR FINAL TAX BILL MAY CONTAIN NON-AD VALOREM ASSESSMENTS WHICH MAY NOT BE REFLECTED ON THIS NOTICE SUCH AS ASSESSMENTS FOR ROADS, FIRE, GARBAGE, LIGHTING, DRAINAGE, WATER, SEWAGE, OR OTHER GOVERNMENTAL SERVICES AND FACILITIES WHICH MAY BE LEVIED BY YOUR COUNTY, CITY, SPECIAL DISTRICTS OR OTHER TAXING AUTHORITY.

NOTE: Non-ad valorem assessments are placed on this notice at the request of the respective local governing boards. Your tax collector will be including them on the November tax notice. For details on particular non-ad valorem assessments contact the levying local governing boards.

NOTE: Amounts shown on this form do not reflect early payment discounts you may have received or may be eligible to receive. (Discounts are a maximum of 4 percent of the amounts shown on this form).

	NON-AD VALOREM ASSESSMENTS								
LEVYING AUTHORITY	HEAR	PURPOSE OF ASSESSMENT HEARING DATE, TIME, LOCATION, CONTACT							
Fruitland Park	Fire Rescue Residential Units	Sept 10, 6:00 PM	506 W Berckman St (352)360-6727	4.00	273.00	1092.00			
TOTAL ASSESSM	MENTS					1092.00			

EXPLANATION OF 'TAXING AUTHORITY TAX INFORMATION' SECTION

COLUMN 1 - "PRIOR TAXABLE VALUE"

This column shows the prior assessed value less all applicable exemptions used in the calculation of taxes for that specific taxing authority.

COLUMNS 2 & 3 - "YOUR FINAL TAX RATE AND TAXES LAST YEAR"

These columns show the tax rate and taxes that applied last year to your property. These amounts were based on budgets adopted last year and your property's previous taxable value.

COLUMN 4 - "CURRENT TAXABLE VALUE"

This column shows the current assessed value less all applicable exemptions used in the calculation of taxes for that specific taxing authority. Various taxable values in this column may indicate the impact of Limited Income Senior or the Additional Homestead Exemption. Current year taxable values are as of January 1, 2020.

COLUMNS 5 & 6 - "YOUR TAX RATE AND TAXES IF NO BUDGET CHANGE IS MADE"

These columns show what your tax rate and taxes will be IF EACH TAXING AUTHORITY MAKES NO CHANGE TO ITS PROPERTY TAX LEVY. These amounts are based on last year's budgets and your current assessment.

COLUMNS 7 & 8 - "YOUR TAX RATE AND TAXES IF PROPOSED BUDGET CHANGE IS MADE"

These columns show what your tax rate and taxes will be this year under the BUDGET ACTUALLY PROPOSED by each taxing authority. The proposal is NOT final and may be amended at the public hearings shown at the top of this notice. The difference between columns 6 and 8 is the tax change proposed by each local taxing authority and is NOT the result of higher assessments.

EXPLANATION OF 'PROPERTY APPRAISER VALUE INFORMATION' SECTION

MARKET (JUST) VALUE: The most probable sale price for a property in a competitive, open market involving a willing buyer and a willing seller.

ASSESSED VALUE: The value of your property after any "assessment reductions" have been applied. This value may also reflect an agricultural classification. If "assessment reductions" are applied or an agricultural classification is granted, the assessed value may be different for School versus Non-School taxing authorities and for the purpose of calculating tax levies.

ASSESSMENT REDUCTION: Properties can receive an assessment reduction for a number of reasons including the Save Our Homes Benefit and the 10% non-homestead property assessment limitation. Agricultural Classification is not an assessment reduction. It is an assessment determined per Florida Statute 193.461.

EXEMPTIONS: Any exemption that impacts your property is listed in this section along with its corresponding exemption value. Specific dollar or percentage reductions in assessed value may be applicable to a property based upon certain qualifications of the property owner. In some cases, an exemption's value may vary depending on the taxing authority. The tax impact of an exemption value may also vary for the same taxing authority, depending on the levy (i.e. operating millage vs. debt service millage).

*REAL ESTATE *
3323 US HIGHWAY 441/27
10 19 24 0003 000 07800
FROM INTERSECTION OF S'LY R/W LINE OF PI CCIOLA
CUTOFF & E'LY R/W LINE OF US HWY



AK NUMBER 3022963
FRUITLAND PARK PLAZA LLC
625 STATE ROAD 100
PALATKA FL 32177-2566

ոնժիվակալ_{ան}ինը վիվեկակարկան անդելի և անհերանական ա

2020

NOTICE OF PROPOSED
PROPERTY TAXES
AND
PROPOSED OR ADOPTED
NON-AD VALOREM ASSESSMENTS

DO NOT PAY THIS IS NOT A BILL

*SEE REVERSE SIDE FOR NON-AD VALOREM ASSESSMENTS AND EXPLANATIONS OF THE COLUMNS BELOW.

For more information concerning this notice, please visit our website at www.lcpafl.org.

	TAXING AUTHORITY TAX INFORMATION							
TAXING AUTHORITY 00F1	PRIOR 2019 TAXABLE VALUE		INAL TAX RATE XES LAST YEAR 00F1	CURRENT 2020 TAXABLE VALUE	TH IF N	RATE AND TAXES IIS YEAR O BUDGET GE IS MADE	IF PROP	RATE AND TAXES HIS YEAR OSED BUDGET IGE IS MADE
	COLUMN 1	COLUMN 2 RATE	COLUMN 3 TAXES	COLUMN 4	COLUMN 5 RATE	COLUMN 6 TAXES	COLUMN 7 RATE	COLUMN 8 TAXES
Lake County BCC General Fund Lake County MSTU Ambulance	1,330,228 1,330,228	5.0734 0.4629	6,748.78 615.76	1,405,533 1,405,533	4.8002 0.4380	6,746.84 615.62	5.0327 0.4629	7,073.63 650.62
Public Schools By State Law By Local Board City of Fruitland Park	1,330,228 1,330,228 1,330,228	3.8850 2.9980 3.9134	5,167.94 3,988.02 5,205.71	1,405,533 1,405,533 1,405,533	3.6600 2.8243 3.7760	5,144.25 3,969.65 5.307.29	3.7010 2.9980 3.9134	5,201.88 4,213.79 5.500.41
Water Management District St Johns Water Mgt Dist	1,330,228	0.2414	321.12	1,405,533	0.2287	321.45	0.2287	321.45
Voter Approved Debt Payments Lake County BCC	1,330,228	0.1100	146.33	1,405,533	0.1100	154.61	0.1100	154.61
Independent Special Districts Lake County Water Authority North Lake Hospital Dist	1,330,228 1,330,228	0.3557 0.9500	473.16 1,263.72	1,405,533 1,405,533	0.3368 0.8950	473.38 1,257.95	0.3557 1.0000	499.95 1,405.53
TOTAL AD VALOR	EM PROPERT	Y TAXES	23,930.54			23,991.04		25,021.87

PROPERTY APPRAISER VALUE INFORMATION								
MARKET ASSESSED VALUE ASSESSED VALUE VALUE APPLIES TO SCHOOL MILLAGE APPLIES TO NON-SCHOOL MILLAGE								
PRIOR YEAR 2019	1,330,228	1,330,228	1,330,228					
CURRENT YEAR 2020	1,405,533	1,405,533	1,405,533					

ASSESSMENT REDUCTIONS	APPLIES TO	PRIOR VALUE 2019	CURRENT VALUE 2020
SAVE OUR HOMES	ALL TAXES	0	0
NON-HOMESTEAD 10% CAP	NON-SCHOOL TAXES	0	0
AGRICULTURAL CLASSIFICATION	ALL TAXES	0	0
OTHER	ALL TAXES	0	0
EXEMPTIONS	APPLIES TO	PRIOR VALUE 2019	CURRENT VALUE 2020
FIRST HOMESTEAD	ALL TAXES	0	0
ADDITIONAL HOMESTEAD	NON-SCHOOL TAXES	0	0
LIMITED INCOME SENIOR	COUNTY TAXES	0	0
LIMITED INCOME SENIOR	CITY TAXES	0	0
OTHER	ALL TAXES	0	0

If you feel the market value of the property is inaccurate or does not reflect fair market value as of January 1, 2020 or if you are entitled to an exemption or classification that is not reflected, please contact the

Lake County Property Appraiser's Office at: 320 W. Main St., Suite A Tavares, FL 32778-3831 (352) 253-2150

If the Property Appraiser's Office is unable to resolve the matter as to the market value, classification, or an exemption, you may file a petition for adjustment with the Value Adjustment Board. Petition forms are available from the County Property Appraiser at www.lcpafl.org and must be filed on or before:

TAXING AUTHORITY HEARING INFORMATION				
TAXING AUTHORITY	PUBLIC F	HEARING DATE, LOCATION AND	TIME	
Lake County BCC General Fund Lake County MSTU Ambulance Public Schools City of Fruitland Park St Johns Water Mgt Dist Lake County BCC Lake County Water Authority North Lake Hospital Dist	September 15, 2020 5:05 PM BC September 14, 2020 5:05 PM BO September 10, 2020 6:00 PM Ci September 8, 2020 5:05 PM Vi September 15, 2020 5:05 PM BC September 9, 2020 5:05 PM BC	C Chambers, 315 W Main St C Chambers, 315 W Main St ard Rm, 201 W Burleigh Blvd ty Hall, 506 W Berckman St sit www.sjrwmd.com C Chambers, 315 W Main St C Chambers, 315 W Main St C Chambers, 315 W Main St	Tavares, FL 32778 Tavares, FL 32778 Tavares, FL 32778 Fruitland Park, FL (386)312-2332 Tavares, FL 32778 Tavares, FL 32778 Tavares, FL 32778	34731

YOUR FINAL TAX BILL MAY CONTAIN NON-AD VALOREM ASSESSMENTS WHICH MAY NOT BE REFLECTED ON THIS NOTICE SUCH AS ASSESSMENTS FOR ROADS, FIRE, GARBAGE, LIGHTING, DRAINAGE, WATER, SEWAGE, OR OTHER GOVERNMENTAL SERVICES AND FACILITIES WHICH MAY BE LEVIED BY YOUR COUNTY, CITY, SPECIAL DISTRICTS OR OTHER TAXING AUTHORITY.

NOTE: Non-ad valorem assessments are placed on this notice at the request of the respective local governing boards. Your tax collector will be including them on the November tax notice. For details on particular non-ad valorem assessments contact the levying local governing boards.

NOTE: Amounts shown on this form do not reflect early payment discounts you may have received or may be eligible to receive. (Discounts are a maximum of 4 percent of the amounts shown on this form).

	N	ON-AD VALOREN	M ASSESSMENTS			
LEVYING AUTHORITY		PURPOSE OF ASSESSM G DATE, TIME, LOCATIO		UNITS	RATE	ASSESSMENT
Fruitland Park	Fire Rescue Non-Residential Units	Sept 10, 6:00 PM	506 W Berckman St (352)360-6727	17400.00	0.103	1792.20
TOTAL ASSESSM	IENTS					1792.20

EXPLANATION OF 'TAXING AUTHORITY TAX INFORMATION' SECTION

COLUMN 1 - "PRIOR TAXABLE VALUE"

This column shows the prior assessed value less all applicable exemptions used in the calculation of taxes for that specific taxing authority.

COLUMNS 2 & 3 - "YOUR FINAL TAX RATE AND TAXES LAST YEAR"

These columns show the tax rate and taxes that applied last year to your property. These amounts were based on budgets adopted last year and your property's previous taxable value.

COLUMN 4 - "CURRENT TAXABLE VALUE"

This column shows the current assessed value less all applicable exemptions used in the calculation of taxes for that specific taxing authority. Various taxable values in this column may indicate the impact of Limited Income Senior or the Additional Homestead Exemption. Current year taxable values are as of January 1, 2020.

COLUMNS 5 & 6 - "YOUR TAX RATE AND TAXES IF NO BUDGET CHANGE IS MADE"

These columns show what your tax rate and taxes will be IF EACH TAXING AUTHORITY MAKES NO CHANGE TO ITS PROPERTY TAX LEVY. These amounts are based on last year's budgets and your current assessment.

COLUMNS 7 & 8 - "YOUR TAX RATE AND TAXES IF PROPOSED BUDGET CHANGE IS MADE"

These columns show what your tax rate and taxes will be this year under the BUDGET ACTUALLY PROPOSED by each taxing authority. The proposal is NOT final and may be amended at the public hearings shown at the top of this notice. The difference between columns 6 and 8 is the tax change proposed by each local taxing authority and is NOT the result of higher assessments.

EXPLANATION OF 'PROPERTY APPRAISER VALUE INFORMATION' SECTION

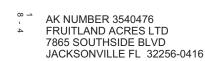
MARKET (JUST) VALUE: The most probable sale price for a property in a competitive, open market involving a willing buyer and a willing seller.

ASSESSED VALUE: The value of your property after any "assessment reductions" have been applied. This value may also reflect an agricultural classification. If "assessment reductions" are applied or an agricultural classification is granted, the assessed value may be different for School versus Non-School taxing authorities and for the purpose of calculating tax levies.

ASSESSMENT REDUCTION: Properties can receive an assessment reduction for a number of reasons including the Save Our Homes Benefit and the 10% non-homestead property assessment limitation. Agricultural Classification is not an assessment reduction. It is an assessment determined per Florida Statute 193.461.

EXEMPTIONS: Any exemption that impacts your property is listed in this section along with its corresponding exemption value. Specific dollar or percentage reductions in assessed value may be applicable to a property based upon certain qualifications of the property owner. In some cases, an exemption's value may vary depending on the taxing authority. The tax impact of an exemption value may also vary for the same taxing authority, depending on the levy (i.e. operating millage vs. debt service millage).

*REAL ESTATE *
303 URICK ST
09 19 24 0400 046 00200
FRUITLAND PARK FROM SW COR OF BLK 46 RUN S 89-43-16
E 400 FT, N 0-26-56 E 342.53



Որոլբիկասնիցիկելիկանցիցինկիկաներ

2020

NOTICE OF PROPOSED
PROPERTY TAXES
AND
PROPOSED OR ADOPTED
NON-AD VALOREM ASSESSMENTS

DO NOT PAY THIS IS NOT A BILL

*SEE REVERSE SIDE FOR NON-AD VALOREM ASSESSMENTS AND EXPLANATIONS OF THE COLUMNS BELOW.

For more information concerning this notice, please visit our website at www.lcpafl.org.

	TAXING AUTHORITY TAX INFORMATION							
TAXING AUTHORITY 00F2	PRIOR 2019 TAXABLE VALUE			YOUR TAX RATE AND TAXES THIS YEAR IF PROPOSED BUDGET CHANGE IS MADE				
	COLUMN 1	COLUMN 2 RATE	COLUMN 3 TAXES	COLUMN 4	COLUMN 5 RATE	COLUMN 6 TAXES	COLUMN 7 RATE	COLUMN 8 TAXES
Lake County BCC General Fund	635,208	5.0734	3,222.66	698,729	4.8002	3,354.04	5.0327	3,516.49
Lake County MSTU Ambulance	635,208	0.4629	294.04	698,729	0.4380	306.04	0.4629	323.44
Public Schools								
By State Law	635,208	3.8850	2,467.78	756,390	3.6600	2,768.39	3.7010	2,799.40
By Local Board	635,208	2.9980	1,904.35	756,390	2.8243	2,136.27	2.9980	2,267.66
City of Fruitland Park	635,208	3.9134	2,485.82	698,729	3.7760	2,638.40	3.9134	2,734.41
Water Management District St Johns Water Mgt Dist	635,208	0.2414	153.34	698,729	0.2287	159.80	0.2287	159.80
Voter Approved Debt Payments Lake County BCC	635,208	0.1100	69.87	698,729	0.1100	76.86	0.1100	76.86
	·			·				
Independent Special Districts								
Lake County Water Authority	635,208	0.3557	225.94	698,729	0.3368	235.33	0.3557	248.54
North Lake Hospital Dist	635,208	0.9500	603.45	698,729	0.8950	625.36	1.0000	698.73
TOTAL AD VALOR	EM PROPERT	Y TAXES	11,427.25			12,300.49		12,825.33

PROPERTY APPRAISER VALUE INFORMATION				
	MARKET VALUE	ASSESSED VALUE APPLIES TO SCHOOL MILLAGE	ASSESSED VALUE APPLIES TO NON-SCHOOL MILLAGE	
PRIOR YEAR 2019	635,208	635,208	635,208	
CURRENT YEAR 2020	756,390	756,390	698,729	

ASSESSMENT REDUCTIONS	APPLIES TO	PRIOR VALUE 2019	CURRENT VALUE 2020
SAVE OUR HOMES	ALL TAXES	0	0
NON-HOMESTEAD 10% CAP	NON-SCHOOL TAXES	0	57,661
AGRICULTURAL CLASSIFICATION	ALL TAXES	0	0
OTHER	ALL TAXES	0	0
EXEMPTIONS	APPLIES TO	PRIOR VALUE 2019	CURRENT VALUE 2020
FIRST HOMESTEAD	ALL TAXES	0	0
ADDITIONAL HOMESTEAD	NON-SCHOOL TAXES	0	0
LIMITED INCOME SENIOR	COUNTY TAXES	0	0
LIMITED INCOME SENIOR	CITY TAXES	0	0
OTHER	ALL TAXES	0	0

If you feel the market value of the property is inaccurate or does not reflect fair market value as of January 1, 2020 or if you are entitled to an exemption or classification that is not reflected, please contact the

Lake County Property Appraiser's Office at: 320 W. Main St., Suite A Tavares, FL 32778-3831 (352) 253-2150

If the Property Appraiser's Office is unable to resolve the matter as to the market value, classification, or an exemption, you may file a petition for adjustment with the Value Adjustment Board. Petition forms are available from the County Property Appraiser at www.lcpafl.org and must be filed on or before:

	TAXING AUTHORITY HEARING INFORMATION			
TAXING AUTHORITY	PUBLIC HEARING DATE, LOCATION AND TIME			
Lake County BCC General Fund Lake County MSTU Ambulance Public Schools City of Fruitland Park St Johns Water Mgt Dist Lake County BCC Lake County Water Authority North Lake Hospital Dist	September 15, 2020 5:05 PM BCC Chambers, 315 W Main St Tavares, FL 32778 September 15, 2020 5:05 PM BCC Chambers, 315 W Main St Tavares, FL 32778 September 14, 2020 5:05 PM Board Rm, 201 W Burleigh Blvd Tavares, FL 32778 September 10, 2020 6:00 PM City Hall, 506 W Berckman St Fruitland Park, FL 34731 September 8, 2020 5:05 PM Visit www.sjrwmd.com (386)312-2332 September 9, 2020 5:05 PM BCC Chambers, 315 W Main St Tavares, FL 32778 September 10, 2020 5:05 PM BCC Chambers, 315 W Main St Tavares, FL 32778 September 10, 2020 5:30 PM BCC Chambers, 315 W Main St Tavares, FL 32778			

YOUR FINAL TAX BILL MAY CONTAIN NON-AD VALOREM ASSESSMENTS WHICH MAY NOT BE REFLECTED ON THIS NOTICE SUCH AS ASSESSMENTS FOR ROADS, FIRE, GARBAGE, LIGHTING, DRAINAGE, WATER, SEWAGE, OR OTHER GOVERNMENTAL SERVICES AND FACILITIES WHICH MAY BE LEVIED BY YOUR COUNTY, CITY, SPECIAL DISTRICTS OR OTHER TAXING AUTHORITY.

NOTE: Non-ad valorem assessments are placed on this notice at the request of the respective local governing boards. Your tax collector will be including them on the November tax notice. For details on particular non-ad valorem assessments contact the levying local governing boards.

NOTE: Amounts shown on this form do not reflect early payment discounts you may have received or may be eligible to receive. (Discounts are a maximum of 4 percent of the amounts shown on this form).

		NON-AD VALOREM	ASSESSMENTS			
LEVYING AUTHORITY	HEAR	PURPOSE OF ASSESSM ING DATE, TIME, LOCATION		UNITS	RATE	ASSESSMENT
Fruitland Park	Fire Rescue Residential Units	Sept 10, 6:00 PM	506 W Berckman St (352)360-6727	37.00	273.00	10101.00
TOTAL ASSESSM	MENTS					10101.00

EXPLANATION OF 'TAXING AUTHORITY TAX INFORMATION' SECTION

COLUMN 1 - "PRIOR TAXABLE VALUE"

This column shows the prior assessed value less all applicable exemptions used in the calculation of taxes for that specific taxing authority.

COLUMNS 2 & 3 - "YOUR FINAL TAX RATE AND TAXES LAST YEAR"

These columns show the tax rate and taxes that applied last year to your property. These amounts were based on budgets adopted last year and your property's previous taxable value.

COLUMN 4 - "CURRENT TAXABLE VALUE"

This column shows the current assessed value less all applicable exemptions used in the calculation of taxes for that specific taxing authority. Various taxable values in this column may indicate the impact of Limited Income Senior or the Additional Homestead Exemption. Current year taxable values are as of January 1, 2020.

COLUMNS 5 & 6 - "YOUR TAX RATE AND TAXES IF NO BUDGET CHANGE IS MADE"

These columns show what your tax rate and taxes will be IF EACH TAXING AUTHORITY MAKES NO CHANGE TO ITS PROPERTY TAX LEVY. These amounts are based on last year's budgets and your current assessment.

COLUMNS 7 & 8 - "YOUR TAX RATE AND TAXES IF PROPOSED BUDGET CHANGE IS MADE"

These columns show what your tax rate and taxes will be this year under the BUDGET ACTUALLY PROPOSED by each taxing authority. The proposal is NOT final and may be amended at the public hearings shown at the top of this notice. The difference between columns 6 and 8 is the tax change proposed by each local taxing authority and is NOT the result of higher assessments.

EXPLANATION OF 'PROPERTY APPRAISER VALUE INFORMATION' SECTION

MARKET (JUST) VALUE: The most probable sale price for a property in a competitive, open market involving a willing buyer and a willing seller.

ASSESSED VALUE: The value of your property after any "assessment reductions" have been applied. This value may also reflect an agricultural classification. If "assessment reductions" are applied or an agricultural classification is granted, the assessed value may be different for School versus Non-School taxing authorities and for the purpose of calculating tax levies.

ASSESSMENT REDUCTION: Properties can receive an assessment reduction for a number of reasons including the Save Our Homes Benefit and the 10% non-homestead property assessment limitation. Agricultural Classification is not an assessment reduction. It is an assessment determined per Florida Statute 193.461.

EXEMPTIONS: Any exemption that impacts your property is listed in this section along with its corresponding exemption value. Specific dollar or percentage reductions in assessed value may be applicable to a property based upon certain qualifications of the property owner. In some cases, an exemption's value may vary depending on the taxing authority. The tax impact of an exemption value may also vary for the same taxing authority, depending on the levy (i.e. operating millage vs. debt service millage).

*REAL ESTATE *
2628 US HWY 441
04 19 24 0001 000 01500
SW 1/4 OF NE 1/4 E OF ZEPHYR LAKE ESTATE S SE 1/4 OF
NE 1/4 W OF OLD DIXIE HWY--L



AK NUMBER 1699509
BAUGH DANIEL L ET AL
506 S CENTER ST
EUSTIS FL 32726-4807

ՈւՈւգըվ||Ուվ||լ||եներգլ|թիրիկիրիորգ|հղաննգլիկ

2020

NOTICE OF PROPOSED
PROPERTY TAXES
AND
PROPOSED OR ADOPTED
NON-AD VALOREM ASSESSMENTS

DO NOT PAY THIS IS NOT A BILL

*SEE REVERSE SIDE FOR NON-AD VALOREM ASSESSMENTS AND EXPLANATIONS OF THE COLUMNS BELOW.

For more information concerning this notice, please visit our website at www.lcpafl.org.

		ΚΑΤ	(ING AUTHORI	ITY TAX INFO	RMATION	N		
TAXING AUTHORITY 000F	PRIOR 2019 TAXABLE VALUE		YOUR FINAL TAX RATE CURKENT 2020 THIS YEAR AND TAXES LAST YEAR TAXABLE VALUE IF NO BUDGET IF PR		IF PROP	RATE AND TAXES HIS YEAR OSED BUDGET IGE IS MADE		
	COLUMN 1	COLUMN 2 RATE	COLUMN 3 TAXES	COLUMN 4	COLUMN 5 RATE	COLUMN 6 TAXES	COLUMN 7 RATE	COLUMN 8 TAXES
Lake County BCC General Fund Lake County MSTU Ambulance	915,665 915,665	5.0734 0.4629	4,645.53 423.86	1,007,232 1,007,232	4.8002 0.4380	4,834.92 441.17	5.0327 0.4629	5,069.10 466.25
Public Schools By State Law By Local Board City of Fruitland Park	1,073,796 1,073,796 915.665	3.8850 2.9980 3.9134	4,171.70 3,219.24 3,583.36	1,099,772 1,099,772 1,007,232	3.6600 2.8243 3.7760	4,025.17 3,106.09 3.803.31	3.7010 2.9980 3.9134	4,070.26 3,297.12 3,941.70
Water Management District St Johns Water Mgt Dist	915,665	0.2414	221.04	1,007,232	0.2287	230.35	0.2287	230.35
Voter Approved Debt Payments Lake County BCC	915,665	0.1100	100.72	1,007,232	0.1100	110.80	0.1100	110.80
Independent Special Districts Lake County Water Authority North Lake Hospital Dist	915,665 915,665	0.3557 0.9500	325.70 869.88	1,007,232 1,007,232	0.3368 0.8950	339.24 901.47	0.3557 1.0000	358.27 1,007.23
TOTAL AD VALOR	EM PROPERT	Y TAXES	17,561.03			17,792.52		18,551.08

PROPERTY APPRAISER VALUE INFORMATION				
	MARKET VALUE	ASSESSED VALUE APPLIES TO SCHOOL MILLAGE	ASSESSED VALUE APPLIES TO NON-SCHOOL MILLAGE	
PRIOR YEAR 2019	1,073,796	1,073,796	915,665	
CURRENT YEAR 2020	1,099,772	1,099,772	1,007,232	

ASSESSMENT REDUCTIONS	APPLIES TO	PRIOR VALUE 2019	CURRENT VALUE 2020
SAVE OUR HOMES	ALL TAXES	0	0
NON-HOMESTEAD 10% CAP	NON-SCHOOL TAXES	158,131	92,540
AGRICULTURAL CLASSIFICATION	ALL TAXES	0	0
OTHER	ALL TAXES	0	0
EXEMPTIONS	APPLIES TO	PRIOR VALUE 2019	CURRENT VALUE 2020
FIRST HOMESTEAD	ALL TAXES	0	0
ADDITIONAL HOMESTEAD	NON-SCHOOL TAXES	0	0
LIMITED INCOME SENIOR	COUNTY TAXES	0	0
LIMITED INCOME SENIOR	CITY TAXES	0	0
OTHER	ALL TAXES	0	0

If you feel the market value of the property is inaccurate or does not reflect fair market value as of January 1, 2020 or if you are entitled to an exemption or classification that is not reflected, please contact the

Lake County Property Appraiser's Office at: 320 W. Main St., Suite A Tavares, FL 32778-3831 (352) 253-2150

If the Property Appraiser's Office is unable to resolve the matter as to the market value, classification, or an exemption, you may file a petition for adjustment with the Value Adjustment Board. Petition forms are available from the County Property Appraiser at www.lcpafl.org and must be filed on or before:

	TAXING AUTHORITY HEARING INFORMATION			
TAXING AUTHORITY	PUBLIC HEARING DATE, LOCATION AND TIME			
Lake County BCC General Fund Lake County MSTU Ambulance Public Schools City of Fruitland Park St Johns Water Mgt Dist Lake County BCC Lake County Water Authority North Lake Hospital Dist	September 15, 2020 5:05 PM BCC Chambers, 315 W Main St Tavares, FL 32778 September 15, 2020 5:05 PM BCC Chambers, 315 W Main St Tavares, FL 32778 September 14, 2020 5:05 PM Board Rm, 201 W Burleigh Blvd Tavares, FL 32778 September 10, 2020 6:00 PM City Hall, 506 W Berckman St Fruitland Park, FL 34731 September 8, 2020 5:05 PM Visit www.sjrwmd.com (386)312-2332 September 15, 2020 5:05 PM BCC Chambers, 315 W Main St Tavares, FL 32778 September 9, 2020 5:05 PM BCC Chambers, 315 W Main St Tavares, FL 32778 September 10, 2020 5:30 PM BCC Chambers, 315 W Main St Tavares, FL 32778 September 10, 2020 5:30 PM BCC Chambers, 315 W Main St Tavares, FL 32778			

YOUR FINAL TAX BILL MAY CONTAIN NON-AD VALOREM ASSESSMENTS WHICH MAY NOT BE REFLECTED ON THIS NOTICE SUCH AS ASSESSMENTS FOR ROADS, FIRE, GARBAGE, LIGHTING, DRAINAGE, WATER, SEWAGE, OR OTHER GOVERNMENTAL SERVICES AND FACILITIES WHICH MAY BE LEVIED BY YOUR COUNTY, CITY, SPECIAL DISTRICTS OR OTHER TAXING AUTHORITY.

NOTE: Non-ad valorem assessments are placed on this notice at the request of the respective local governing boards. Your tax collector will be including them on the November tax notice. For details on particular non-ad valorem assessments contact the levying local governing boards.

NOTE: Amounts shown on this form do not reflect early payment discounts you may have received or may be eligible to receive. (Discounts are a maximum of 4 percent of the amounts shown on this form).

	N	ON-AD VALOREN	M ASSESSMENTS			
LEVYING AUTHORITY		PURPOSE OF ASSESSM G DATE, TIME, LOCATIO		UNITS	RATE	ASSESSMENT
Fruitland Park	Fire Rescue Non-Residential Units	Sept 10, 6:00 PM	506 W Berckman St (352)360-6727	24990.00	0.103	2573.97
TOTAL ASSESSM	MENTS					2573.97

EXPLANATION OF 'TAXING AUTHORITY TAX INFORMATION' SECTION

COLUMN 1 - "PRIOR TAXABLE VALUE"

This column shows the prior assessed value less all applicable exemptions used in the calculation of taxes for that specific taxing authority.

COLUMNS 2 & 3 - "YOUR FINAL TAX RATE AND TAXES LAST YEAR"

These columns show the tax rate and taxes that applied last year to your property. These amounts were based on budgets adopted last year and your property's previous taxable value.

COLUMN 4 - "CURRENT TAXABLE VALUE"

This column shows the current assessed value less all applicable exemptions used in the calculation of taxes for that specific taxing authority. Various taxable values in this column may indicate the impact of Limited Income Senior or the Additional Homestead Exemption. Current year taxable values are as of January 1, 2020.

COLUMNS 5 & 6 - "YOUR TAX RATE AND TAXES IF NO BUDGET CHANGE IS MADE"

These columns show what your tax rate and taxes will be IF EACH TAXING AUTHORITY MAKES NO CHANGE TO ITS PROPERTY TAX LEVY. These amounts are based on last year's budgets and your current assessment.

COLUMNS 7 & 8 - "YOUR TAX RATE AND TAXES IF PROPOSED BUDGET CHANGE IS MADE"

These columns show what your tax rate and taxes will be this year under the BUDGET ACTUALLY PROPOSED by each taxing authority. The proposal is NOT final and may be amended at the public hearings shown at the top of this notice. The difference between columns 6 and 8 is the tax change proposed by each local taxing authority and is NOT the result of higher assessments.

EXPLANATION OF 'PROPERTY APPRAISER VALUE INFORMATION' SECTION

MARKET (JUST) VALUE: The most probable sale price for a property in a competitive, open market involving a willing buyer and a willing seller.

ASSESSED VALUE: The value of your property after any "assessment reductions" have been applied. This value may also reflect an agricultural classification. If "assessment reductions" are applied or an agricultural classification is granted, the assessed value may be different for School versus Non-School taxing authorities and for the purpose of calculating tax levies.

ASSESSMENT REDUCTION: Properties can receive an assessment reduction for a number of reasons including the Save Our Homes Benefit and the 10% non-homestead property assessment limitation. Agricultural Classification is not an assessment reduction. It is an assessment determined per Florida Statute 193.461.

EXEMPTIONS: Any exemption that impacts your property is listed in this section along with its corresponding exemption value. Specific dollar or percentage reductions in assessed value may be applicable to a property based upon certain qualifications of the property owner. In some cases, an exemption's value may vary depending on the taxing authority. The tax impact of an exemption value may also vary for the same taxing authority, depending on the levy (i.e. operating millage vs. debt service millage).

*REAL ESTATE *
1508 SPRING LAKE COVE LN
33 18 24 0004 000 04800
BEG AT S 1/4 COR OF SEC RUN S 89-40-40 W ALONG S LINE
OF SEC 22 FT TO A POINT ON



PROPERTY TAXES
AND
PROPOSED OR ADOPTED
NON-AD VALOREM ASSESSMENTS

DO NOT PAY THIS IS NOT A BILL

*SEE REVERSE SIDE FOR NON-AD VALOREM ASSESSMENTS AND EXPLANATIONS OF THE COLUMNS BELOW.

For more information concerning this notice, please visit our website at www.lcpafl.org.



AK NUMBER 1284198
SOUTHERN SPRING LAKE COVE LLC
PO BOX 940279
MAITLAND FL 32794-0279

լեդիՈՍԱՐՄԻ-դլի-իՍ-ՈլեգեդլեփՈիԱՈՐՈՐԻԱՐԱՐԱՐԱՐ

TAXING AUTHORITY TAX INFORMATION								
TAXING AUTHORITY 00F2	PRIOR 2019 TAXABLE VALUE		FINAL TAX RATE CURRENT 2020 THIS YEAR THIS YE AXES LAST YEAR TAXABLE VALUE IF NO BUDGET IF PROPOSED		THIS YEAR IF NO BUDGET		RATE AND TAXES HIS YEAR OSED BUDGET IGE IS MADE	
	COLUMN 1	COLUMN 2 RATE	COLUMN 3 TAXES	COLUMN 4	COLUMN 5 RATE	COLUMN 6 TAXES	COLUMN 7 RATE	COLUMN 8 TAXES
Lake County BCC General Fund Lake County MSTU Ambulance	4,038,153 4,038,153	5.0734 0.4629	20,487.17 1,869.26	4,441,968 4,441,968	4.8002 0.4380	21,322.33 1,945.58	5.0327 0.4629	22,355.09 2,056.19
Public Schools By State Law By Local Board	4,338,849 4,338,849	3.8850 2.9980	16,856.43 13,007.87	4,877,212 4,877,212	3.6600 2.8243	17,850.60 13,774.71	3.7010 2.9980	18,050.56 14,621.88
City of Fruitland Park	4,038,153	3.9134	15,802.91	4,441,968	3.7760	16,772.87	3.9134	17,383.20
Water Management District St Johns Water Mgt Dist	4,038,153	0.2414	974.81	4,441,968	0.2287	1,015.88	0.2287	1,015.88
Voter Approved Debt Payments Lake County BCC	4,038,153	0.1100	444.20	4,441,968	0.1100	488.62	0.1100	488.62
Independent Special Districts Lake County Water Authority North Lake Hospital Dist	4,038,153 4,038,153	0.3557 0.9500	1,436.37 3,836.25	4,441,968 4,441,968	0.3368 0.8950	1,496.05 3,975.56	0.3557 1.0000	1,580.01 4,441.97
TOTAL AD VALOR	EM PROPERT	Y TAXES	74,715.27			78,642.20		81,993.40

PROPERTY APPRAISER VALUE INFORMATION							
	MARKET VALUE	ASSESSED VALUE APPLIES TO SCHOOL MILLAGE	ASSESSED VALUE APPLIES TO NON-SCHOOL MILLAGE				
PRIOR YEAR 2019	4,338,849	4,338,849	4,038,153				
CURRENT YEAR 2020	4,877,212	4,877,212	4,441,968				

ASSESSMENT REDUCTIONS	APPLIES TO	PRIOR VALUE 2019	CURRENT VALUE 2020
SAVE OUR HOMES	ALL TAXES	0	0
NON-HOMESTEAD 10% CAP	NON-SCHOOL TAXES	300,696	435,244
AGRICULTURAL CLASSIFICATION	ALL TAXES	0	0
OTHER	ALL TAXES	0	0
EXEMPTIONS	APPLIES TO	PRIOR VALUE 2019	CURRENT VALUE 2020
FIRST HOMESTEAD	ALL TAXES	0	0
ADDITIONAL HOMESTEAD	NON-SCHOOL TAXES	0	0
LIMITED INCOME SENIOR	COUNTY TAXES	0	0
LIMITED INCOME SENIOR	CITY TAXES	0	0
OTHER	ALL TAXES	0	0

If you feel the market value of the property is inaccurate or does not reflect fair market value as of January 1, 2020 or if you are entitled to an exemption or classification that is not reflected, please contact the

Lake County Property Appraiser's Office at: 320 W. Main St., Suite A Tavares, FL 32778-3831 (352) 253-2150

If the Property Appraiser's Office is unable to resolve the matter as to the market value, classification, or an exemption, you may file a petition for adjustment with the Value Adjustment Board. Petition forms are available from the County Property Appraiser at www.lcpafl.org and must be filed on or before:

	TAXING AUTHORITY HEARING INFORMATION
TAXING AUTHORITY	PUBLIC HEARING DATE, LOCATION AND TIME
Lake County BCC General Fund Lake County MSTU Ambulance Public Schools City of Fruitland Park St Johns Water Mgt Dist Lake County BCC Lake County Water Authority North Lake Hospital Dist	September 15, 2020 5:05 PM BCC Chambers, 315 W Main St Tavares, FL 32778 September 15, 2020 5:05 PM BCC Chambers, 315 W Main St Tavares, FL 32778 September 14, 2020 5:05 PM Board Rm, 201 W Burleigh Blvd Tavares, FL 32778 September 10, 2020 6:00 PM City Hall, 506 W Berckman St Fruitland Park, FL 34731 September 8, 2020 5:05 PM Visit www.sjrwmd.com (386)312-2332 September 9, 2020 5:05 PM BCC Chambers, 315 W Main St Tavares, FL 32778 September 10, 2020 5:05 PM BCC Chambers, 315 W Main St Tavares, FL 32778 September 10, 2020 5:30 PM BCC Chambers, 315 W Main St Tavares, FL 32778

YOUR FINAL TAX BILL MAY CONTAIN NON-AD VALOREM ASSESSMENTS WHICH MAY NOT BE REFLECTED ON THIS NOTICE SUCH AS ASSESSMENTS FOR ROADS, FIRE, GARBAGE, LIGHTING, DRAINAGE, WATER, SEWAGE, OR OTHER GOVERNMENTAL SERVICES AND FACILITIES WHICH MAY BE LEVIED BY YOUR COUNTY, CITY, SPECIAL DISTRICTS OR OTHER TAXING AUTHORITY.

NOTE: Non-ad valorem assessments are placed on this notice at the request of the respective local governing boards. Your tax collector will be including them on the November tax notice. For details on particular non-ad valorem assessments contact the levying local governing boards.

NOTE: Amounts shown on this form do not reflect early payment discounts you may have received or may be eligible to receive. (Discounts are a maximum of 4 percent of the amounts shown on this form).

	N	ON-AD VALOREN	M ASSESSMENTS			
LEVYING AUTHORITY		PURPOSE OF ASSESSM G DATE, TIME, LOCATIO		UNITS	RATE	ASSESSMENT
Fruitland Park Fruitland Park	Fire Rescue Non-Residential Units Fire Rescue Residential Units	Sept 10, 6:00 PM Sept 10, 6:00 PM	506 W Berckman St (352)360-6727 506 W Berckman St (352)360-6727	2384.00 144.00	0.103 273.00	
TOTAL ASSESSM	ENTS				_	39557.55

EXPLANATION OF 'TAXING AUTHORITY TAX INFORMATION' SECTION

COLUMN 1 - "PRIOR TAXABLE VALUE"

This column shows the prior assessed value less all applicable exemptions used in the calculation of taxes for that specific taxing authority.

COLUMNS 2 & 3 - "YOUR FINAL TAX RATE AND TAXES LAST YEAR"

These columns show the tax rate and taxes that applied last year to your property. These amounts were based on budgets adopted last year and your property's previous taxable value.

COLUMN 4 - "CURRENT TAXABLE VALUE"

This column shows the current assessed value less all applicable exemptions used in the calculation of taxes for that specific taxing authority. Various taxable values in this column may indicate the impact of Limited Income Senior or the Additional Homestead Exemption. Current year taxable values are as of January 1, 2020.

COLUMNS 5 & 6 - "YOUR TAX RATE AND TAXES IF NO BUDGET CHANGE IS MADE"

These columns show what your tax rate and taxes will be IF EACH TAXING AUTHORITY MAKES NO CHANGE TO ITS PROPERTY TAX LEVY. These amounts are based on last year's budgets and your current assessment.

COLUMNS 7 & 8 - "YOUR TAX RATE AND TAXES IF PROPOSED BUDGET CHANGE IS MADE"

These columns show what your tax rate and taxes will be this year under the BUDGET ACTUALLY PROPOSED by each taxing authority. The proposal is NOT final and may be amended at the public hearings shown at the top of this notice. The difference between columns 6 and 8 is the tax change proposed by each local taxing authority and is NOT the result of higher assessments.

EXPLANATION OF 'PROPERTY APPRAISER VALUE INFORMATION' SECTION

MARKET (JUST) VALUE: The most probable sale price for a property in a competitive, open market involving a willing buyer and a willing seller.

ASSESSED VALUE: The value of your property after any "assessment reductions" have been applied. This value may also reflect an agricultural classification. If "assessment reductions" are applied or an agricultural classification is granted, the assessed value may be different for School versus Non-School taxing authorities and for the purpose of calculating tax levies.

ASSESSMENT REDUCTION: Properties can receive an assessment reduction for a number of reasons including the Save Our Homes Benefit and the 10% non-homestead property assessment limitation. Agricultural Classification is not an assessment reduction. It is an assessment determined per Florida Statute 193.461.

EXEMPTIONS: Any exemption that impacts your property is listed in this section along with its corresponding exemption value. Specific dollar or percentage reductions in assessed value may be applicable to a property based upon certain qualifications of the property owner. In some cases, an exemption's value may vary depending on the taxing authority. The tax impact of an exemption value may also vary for the same taxing authority, depending on the levy (i.e. operating millage vs. debt service millage).

*REAL ESTATE *
3345 US HIGHWAY 441/27
10 19 24 0003 000 07300
FROM INTERSECTION OF S'LY R/W LINE OF PI CCIOLA
CUTOFF & E'LY R/W LINE OF US HWY



AK NUMBER 1740681 FP PROPERTY LLC 397 N BABCOCK ST MELBOURNE FL 32935-6718

ունդերը։ԱրդելիությելիԱվիրըվՍԱՍԱՄԱԿԱՌԻՎՈ

2020

NOTICE OF PROPOSED
PROPERTY TAXES
AND
PROPOSED OR ADOPTED
NON-AD VALOREM ASSESSMENTS

DO NOT PAY THIS IS NOT A BILL

*SEE REVERSE SIDE FOR NON-AD VALOREM ASSESSMENTS AND EXPLANATIONS OF THE COLUMNS BELOW.

For more information concerning this notice, please visit our website at www.lcpafl.org.

	TAXING AUTHORITY TAX INFORMATION								
TAXING AUTHORITY 00F2	PRIOR 2019 TAXABLE VALUE		FINAL TAX RATE CURRENT 2020 THIS YEAR THIS YEAR AXES LAST YEAR TAXABLE VALUE IF NO BUDGET IF PROPOSED BUD O0F2 CHANGE IS MADE CHANGE IS MADE ONE OF THE PROPOSED BUD CHANGE IS MADE ONE OF TAX RATE AND TAXES THIS YEAR THIS YEAR THIS YEAR THIS YEAR THE AND TAXES THIS YEAR THIS YEAR THIS YEAR THIS YEAR THIS YEAR THE AND TAXES THIS YEAR THIS YE		THIS YEAR IF NO BUDGET		HIS YEAR OSED BUDGET		
	COLUMN 1	COLUMN 2 RATE	COLUMN 3 TAXES	COLUMN 4	COLUMN 5 RATE	COLUMN 6 TAXES	COLUMN 7 RATE	COLUMN 8 TAXES	
Lake County BCC General Fund Lake County MSTU Ambulance	1,462,258 1,462,258	5.0734 0.4629	7,418.62 676.88	1,562,890 1,562,890	4.8002 0.4380	7,502.18 684.55	5.0327 0.4629	7,865.56 723.46	
Public Schools By State Law By Local Board	1,462,258 1,462,258	3.8850 2.9980	5,680.87 4,383.85	1,562,890 1,562,890	3.6600 2.8243	5,720.18 4,414.07	3.7010 2.9980	5,784.26 4,685.54	
City of Fruitland Park	1,462,258	3.9134	5,722.40	1,562,890	3.7760	5,901.47	3.9134	6,116.21	
Water Management District St Johns Water Mgt Dist	1,462,258	0.2414	352.99	1,562,890	0.2287	357.43	0.2287	357.43	
Voter Approved Debt Payments Lake County BCC	1,462,258	0.1100	160.85	1,562,890	0.1100	171.92	0.1100	171.92	
Independent Special Districts Lake County Water Authority North Lake Hospital Dist	1,462,258 1,462,258	0.3557 0.9500	520.13 1,389.15	1,562,890 1,562,890	0.3368 0.8950	526.38 1,398.79	0.3557 1.0000	555.92 1,562.89	
TOTAL AD VALOR	EM PROPERT	Y TAXES	26,305.74			26,676.97		27,823.19	

PROPERTY APPRAISER VALUE INFORMATION								
	MARKET VALUE	ASSESSED VALUE APPLIES TO SCHOOL MILLAGE	ASSESSED VALUE APPLIES TO NON-SCHOOL MILLAGE					
PRIOR YEAR 2019	1,462,258	1,462,258	1,462,258					
CURRENT YEAR 2020	1,562,890	1,562,890	1,562,890					

ASSESSMENT REDUCTIONS	APPLIES TO	PRIOR VALUE 2019	CURRENT VALUE 2020
SAVE OUR HOMES	ALL TAXES	0	0
NON-HOMESTEAD 10% CAP	NON-SCHOOL TAXES	0	0
AGRICULTURAL CLASSIFICATION	ALL TAXES	0	0
OTHER	ALL TAXES	0	0
EXEMPTIONS	APPLIES TO	PRIOR VALUE 2019	CURRENT VALUE 2020
FIRST HOMESTEAD	ALL TAXES	0	0
ADDITIONAL HOMESTEAD	NON-SCHOOL TAXES	0	0
LIMITED INCOME SENIOR	COUNTY TAXES	0	0
LIMITED INCOME SENIOR	CITY TAXES	0	0
OTHER	ALL TAXES	0	0

If you feel the market value of the property is inaccurate or does not reflect fair market value as of January 1, 2020 or if you are entitled to an exemption or classification that is not reflected, please contact the

Lake County Property Appraiser's Office at: 320 W. Main St., Suite A Tavares, FL 32778-3831 (352) 253-2150

If the Property Appraiser's Office is unable to resolve the matter as to the market value, classification, or an exemption, you may file a petition for adjustment with the Value Adjustment Board. Petition forms are available from the County Property Appraiser at www.lcpafl.org and must be filed on or before:

TAXING AUTHORITY HEARING INFORMATION							
TAXING AUTHORITY	PUBLIC F	HEARING DATE, LOCATION AND	TIME				
Lake County BCC General Fund Lake County MSTU Ambulance Public Schools City of Fruitland Park St Johns Water Mgt Dist Lake County BCC Lake County Water Authority North Lake Hospital Dist	September 15, 2020 5:05 PM BC September 14, 2020 5:05 PM BO September 10, 2020 6:00 PM Ci September 8, 2020 5:05 PM Vi September 15, 2020 5:05 PM BC September 9, 2020 5:05 PM BC	C Chambers, 315 W Main St C Chambers, 315 W Main St ard Rm, 201 W Burleigh Blvd ty Hall, 506 W Berckman St sit www.sjrwmd.com C Chambers, 315 W Main St C Chambers, 315 W Main St C Chambers, 315 W Main St	Tavares, FL 32778 Tavares, FL 32778 Tavares, FL 32778 Fruitland Park, FL (386)312-2332 Tavares, FL 32778 Tavares, FL 32778 Tavares, FL 32778	34731			

YOUR FINAL TAX BILL MAY CONTAIN NON-AD VALOREM ASSESSMENTS WHICH MAY NOT BE REFLECTED ON THIS NOTICE SUCH AS ASSESSMENTS FOR ROADS, FIRE, GARBAGE, LIGHTING, DRAINAGE, WATER, SEWAGE, OR OTHER GOVERNMENTAL SERVICES AND FACILITIES WHICH MAY BE LEVIED BY YOUR COUNTY, CITY, SPECIAL DISTRICTS OR OTHER TAXING AUTHORITY.

NOTE: Non-ad valorem assessments are placed on this notice at the request of the respective local governing boards. Your tax collector will be including them on the November tax notice. For details on particular non-ad valorem assessments contact the levying local governing boards.

NOTE: Amounts shown on this form do not reflect early payment discounts you may have received or may be eligible to receive. (Discounts are a maximum of 4 percent of the amounts shown on this form).

	N	ON-AD VALOREN	M ASSESSMENTS			
LEVYING AUTHORITY		PURPOSE OF ASSESSM G DATE, TIME, LOCATIO		UNITS	RATE	ASSESSMENT
Fruitland Park	Fire Rescue Non-Residential Units	Sept 10, 6:00 PM	506 W Berckman St (352)360-6727	17400.00	0.103	1792.20
TOTAL ASSESSM	IENTS					1792.20

EXPLANATION OF 'TAXING AUTHORITY TAX INFORMATION' SECTION

COLUMN 1 - "PRIOR TAXABLE VALUE"

This column shows the prior assessed value less all applicable exemptions used in the calculation of taxes for that specific taxing authority.

COLUMNS 2 & 3 - "YOUR FINAL TAX RATE AND TAXES LAST YEAR"

These columns show the tax rate and taxes that applied last year to your property. These amounts were based on budgets adopted last year and your property's previous taxable value.

COLUMN 4 - "CURRENT TAXABLE VALUE"

This column shows the current assessed value less all applicable exemptions used in the calculation of taxes for that specific taxing authority. Various taxable values in this column may indicate the impact of Limited Income Senior or the Additional Homestead Exemption. Current year taxable values are as of January 1, 2020.

COLUMNS 5 & 6 - "YOUR TAX RATE AND TAXES IF NO BUDGET CHANGE IS MADE"

These columns show what your tax rate and taxes will be IF EACH TAXING AUTHORITY MAKES NO CHANGE TO ITS PROPERTY TAX LEVY. These amounts are based on last year's budgets and your current assessment.

COLUMNS 7 & 8 - "YOUR TAX RATE AND TAXES IF PROPOSED BUDGET CHANGE IS MADE"

These columns show what your tax rate and taxes will be this year under the BUDGET ACTUALLY PROPOSED by each taxing authority. The proposal is NOT final and may be amended at the public hearings shown at the top of this notice. The difference between columns 6 and 8 is the tax change proposed by each local taxing authority and is NOT the result of higher assessments.

EXPLANATION OF 'PROPERTY APPRAISER VALUE INFORMATION' SECTION

MARKET (JUST) VALUE: The most probable sale price for a property in a competitive, open market involving a willing buyer and a willing seller.

ASSESSED VALUE: The value of your property after any "assessment reductions" have been applied. This value may also reflect an agricultural classification. If "assessment reductions" are applied or an agricultural classification is granted, the assessed value may be different for School versus Non-School taxing authorities and for the purpose of calculating tax levies.

ASSESSMENT REDUCTION: Properties can receive an assessment reduction for a number of reasons including the Save Our Homes Benefit and the 10% non-homestead property assessment limitation. Agricultural Classification is not an assessment reduction. It is an assessment determined per Florida Statute 193.461.

EXEMPTIONS: Any exemption that impacts your property is listed in this section along with its corresponding exemption value. Specific dollar or percentage reductions in assessed value may be applicable to a property based upon certain qualifications of the property owner. In some cases, an exemption's value may vary depending on the taxing authority. The tax impact of an exemption value may also vary for the same taxing authority, depending on the levy (i.e. operating millage vs. debt service millage).

*REAL ESTATE * 313 EAST MIRROR LAKE DR 09 19 24 0700 003 00000 FRUITLAND PARK, PALM VILLA BLK 3--LESS S 20 FT OF LOT 10-- PB 3 PG 15 ORB 813 P



AK NUMBER 1017459

FRUITLAND PARK OF LAKE CO LTD 1070 WHITFIELD AVE SARASOTA FL 34243-1230

ույլունիկյալիկ || ինկայիկի || ինկային |

2020

NOTICE OF PROPOSED PROPERTY TAXES AND PROPOSED OR ADOPTED NON-AD VALOREM ASSESSMENTS

DO NOT PAY THIS IS NOT A BILL

*SEE REVERSE SIDE FOR NON-AD VALOREM ASSESSMENTS AND EXPLANATIONS OF THE COLUMNS BELOW.

For more information concerning this notice, please visit our website at www.lcpafl.org.

	TAXING AUTHORITY TAX INFORMATION								
TAXING AUTHORITY 00F2	PRIOR 2019 TAXABLE VALUE				THIS YEAR IF NO BUDGET				
	COLUMN 1	COLUMN 2 RATE	COLUMN 3 TAXES	COLUMN 4	COLUMN 5 RATE	COLUMN 6 TAXES	COLUMN 7 RATE	COLUMN 8 TAXES	
Lake County BCC General Fund Lake County MSTU Ambulance	727,409 727,409	5.0734 0.4629	3,690.44 336.72	800,150 800,150	4.8002 0.4380	3,840.88 350.47	5.0327 0.4629	4,026.91 370.39	
Public Schools By State Law By Local Board	727,409 727,409	3.8850 2.9980	2,825.98 2,180.77	825,515 825,515	3.6600 2.8243	3,021.38 2,331.50	3.7010 2.9980	3,055.23 2,474.89	
City of Fruitland Park Water Management District	727,409	3.9134	2,846.64	800,150	3.7760	3,021.37	3.9134	3,131.31	
St Johns Water Mgt Dist	727,409	0.2414	175.60	800,150	0.2287	182.99	0.2287	182.99	
Voter Approved Debt Payments Lake County BCC	727,409	0.1100	80.01	800,150	0.1100	88.02	0.1100	88.02	
Independent Special Districts Lake County Water Authority North Lake Hospital Dist	727,409 727,409	0.3557 0.9500	258.74 691.04	800,150 800,150	0.3368 0.8950	269.49 716.13	0.3557 1.0000	284.61 800.15	
TOTAL AD VALOR	EM PROPERT	Y TAXES	13,085.94			13,822.23		14,414.50	

PROPERTY APPRAISER VALUE INFORMATION						
	MARKET VALUE	ASSESSED VALUE APPLIES TO SCHOOL MILLAGE	ASSESSED VALUE APPLIES TO NON-SCHOOL MILLAGE			
PRIOR YEAR 2019	727,409	727,409	727,409			
CURRENT YEAR 2020	825,515	825,515	800,150			

ASSESSMENT REDUCTIONS	APPLIES TO	PRIOR VALUE 2019	CURRENT VALUE 2020
SAVE OUR HOMES	ALL TAXES	0	0
NON-HOMESTEAD 10% CAP	NON-SCHOOL TAXES	0	25,365
AGRICULTURAL CLASSIFICATION	ALL TAXES	0	0
OTHER	ALL TAXES	0	0
EXEMPTIONS	APPLIES TO	PRIOR VALUE 2019	CURRENT VALUE 2020
FIRST HOMESTEAD	ALL TAXES	0	0
ADDITIONAL HOMESTEAD	NON-SCHOOL TAXES	0	0
LIMITED INCOME SENIOR	COUNTY TAXES	0	0
LIMITED INCOME SENIOR	CITY TAXES	0	0
OTHER	ALL TAXES	0	0

If you feel the market value of the property is inaccurate or does not reflect fair market value as of January 1, 2020 or if you are entitled to an exemption or classification that is not reflected, please contact the

Lake County Property Appraiser's Office at: 320 W. Main St., Suite A Tavares, FL 32778-3831 (352) 253-2150

If the Property Appraiser's Office is unable to resolve the matter as to the market value, classification, or an exemption, you may file a petition for adjustment with the Value Adjustment Board. Petition forms are available from the County Property Appraiser at www.lcpafl.org and must be filed on or before:

	TAXING AUTHORITY HEARING INFORMATION						
TAXING AUTHORITY	PUBLIC HEARING DATE, LOCATION AND TIME						
Lake County BCC General Fund Lake County MSTU Ambulance Public Schools City of Fruitland Park St Johns Water Mgt Dist Lake County BCC Lake County Water Authority North Lake Hospital Dist	September 15, 2020 5:05 PM BC September 14, 2020 5:05 PM BO September 10, 2020 6:00 PM Ci September 8, 2020 5:05 PM Vi September 15, 2020 5:05 PM BC September 9, 2020 5:05 PM BC	C Chambers, 315 W Main St C Chambers, 315 W Main St ard Rm, 201 W Burleigh Blvd ty Hall, 506 W Berckman St sit www.sjrwmd.com C Chambers, 315 W Main St C Chambers, 315 W Main St C Chambers, 315 W Main St	Tavares, FL 32778 Tavares, FL 32778 Tavares, FL 32778 Fruitland Park, FL (386)312-2332 Tavares, FL 32778 Tavares, FL 32778 Tavares, FL 32778	34731			

YOUR FINAL TAX BILL MAY CONTAIN NON-AD VALOREM ASSESSMENTS WHICH MAY NOT BE REFLECTED ON THIS NOTICE SUCH AS ASSESSMENTS FOR ROADS, FIRE, GARBAGE, LIGHTING, DRAINAGE, WATER, SEWAGE, OR OTHER GOVERNMENTAL SERVICES AND FACILITIES WHICH MAY BE LEVIED BY YOUR COUNTY, CITY, SPECIAL DISTRICTS OR OTHER TAXING AUTHORITY.

NOTE: Non-ad valorem assessments are placed on this notice at the request of the respective local governing boards. Your tax collector will be including them on the November tax notice. For details on particular non-ad valorem assessments contact the levying local governing boards.

NOTE: Amounts shown on this form do not reflect early payment discounts you may have received or may be eligible to receive. (Discounts are a maximum of 4 percent of the amounts shown on this form).

		NON-AD VALOREM	ASSESSMENTS			
LEVYING AUTHORITY	HEAR	PURPOSE OF ASSESSMENT HEARING DATE, TIME, LOCATION, CONTACT		UNITS	RATE	ASSESSMENT
Fruitland Park	Fire Rescue Residential Units	Sept 10, 6:00 PM	506 W Berckman St (352)360-6727	32.00	273.00	8736.00
TOTAL ASSESSM	ENTS					8736.00

EXPLANATION OF 'TAXING AUTHORITY TAX INFORMATION' SECTION

COLUMN 1 - "PRIOR TAXABLE VALUE"

This column shows the prior assessed value less all applicable exemptions used in the calculation of taxes for that specific taxing authority.

COLUMNS 2 & 3 - "YOUR FINAL TAX RATE AND TAXES LAST YEAR"

These columns show the tax rate and taxes that applied last year to your property. These amounts were based on budgets adopted last year and your property's previous taxable value.

COLUMN 4 - "CURRENT TAXABLE VALUE"

This column shows the current assessed value less all applicable exemptions used in the calculation of taxes for that specific taxing authority. Various taxable values in this column may indicate the impact of Limited Income Senior or the Additional Homestead Exemption. Current year taxable values are as of January 1, 2020.

COLUMNS 5 & 6 - "YOUR TAX RATE AND TAXES IF NO BUDGET CHANGE IS MADE"

These columns show what your tax rate and taxes will be IF EACH TAXING AUTHORITY MAKES NO CHANGE TO ITS PROPERTY TAX LEVY. These amounts are based on last year's budgets and your current assessment.

COLUMNS 7 & 8 - "YOUR TAX RATE AND TAXES IF PROPOSED BUDGET CHANGE IS MADE"

These columns show what your tax rate and taxes will be this year under the BUDGET ACTUALLY PROPOSED by each taxing authority. The proposal is NOT final and may be amended at the public hearings shown at the top of this notice. The difference between columns 6 and 8 is the tax change proposed by each local taxing authority and is NOT the result of higher assessments.

EXPLANATION OF 'PROPERTY APPRAISER VALUE INFORMATION' SECTION

MARKET (JUST) VALUE: The most probable sale price for a property in a competitive, open market involving a willing buyer and a willing seller.

ASSESSED VALUE: The value of your property after any "assessment reductions" have been applied. This value may also reflect an agricultural classification. If "assessment reductions" are applied or an agricultural classification is granted, the assessed value may be different for School versus Non-School taxing authorities and for the purpose of calculating tax levies.

ASSESSMENT REDUCTION: Properties can receive an assessment reduction for a number of reasons including the Save Our Homes Benefit and the 10% non-homestead property assessment limitation. Agricultural Classification is not an assessment reduction. It is an assessment determined per Florida Statute 193.461.

EXEMPTIONS: Any exemption that impacts your property is listed in this section along with its corresponding exemption value. Specific dollar or percentage reductions in assessed value may be applicable to a property based upon certain qualifications of the property owner. In some cases, an exemption's value may vary depending on the taxing authority. The tax impact of an exemption value may also vary for the same taxing authority, depending on the levy (i.e. operating millage vs. debt service millage).

*REAL ESTATE * 35141 EASTWOOD AVE 05 19 24 0004 000 03000 S 1056 FT OF W 1/2 OF E 1/2 OF SW 1/4 OF SE 1/4, E 66 FT OF N 364 FT OF E 1/2 OF



AK NUMBER 1699614
EASTWOOD RANDALL K
278 W COUNTY ROAD 466
OXFORD FL 34484-3263

լՍՍԻդՍՍինիաիրեննիկիկիկիններումիկիկիներինու

2020

NOTICE OF PROPOSED
PROPERTY TAXES
AND
PROPOSED OR ADOPTED
NON-AD VALOREM ASSESSMENTS

DO NOT PAY THIS IS NOT A BILL

*SEE REVERSE SIDE FOR NON-AD VALOREM ASSESSMENTS AND EXPLANATIONS OF THE COLUMNS BELOW.

For more information concerning this notice, please visit our website at www.lcpafl.org.

	TAXING AUTHORITY TAX INFORMATION							
TAXING AUTHORITY 00F2	PRIOR 2019 TAXABLE VALUE		NAL TAX RATE XES LAST YEAR 00F2	CURRENT 2020 TAXABLE VALUE	TH IF N	RATE AND TAXES IIS YEAR O BUDGET GE IS MADE	IF PROP	RATE AND TAXES HIS YEAR OSED BUDGET GE IS MADE
	COLUMN 1	COLUMN 2 RATE	COLUMN 3 TAXES	COLUMN 4	COLUMN 5 RATE	COLUMN 6 TAXES	COLUMN 7 RATE	COLUMN 8 TAXES
Lake County BCC General Fund	137,359	5.0734	696.88	139,145	4.8002	667.92	5.0327	700.28
Lake County MSTU Ambulance	137,359	0.4629	63.58	139,145	0.4380	60.95	0.4629	64.41
Public Schools								
By State Law	137,359	3.8850	533.64	139,145	3.6600	509.27	3.7010	514.98
By Local Board	137,359	2.9980	411.80	139,145	2.8243	392.99	2.9980	417.16
City of Fruitland Park	137,359	3.9134	537.54	139,145	3.7760	525.41	3.9134	544.53
Water Management District St Johns Water Mgt Dist	137,359	0.2414	33.16	139,145	0.2287	31.82	0.2287	31.82
Voter Approved Debt Payments Lake County BCC	137,359	0.1100	15.11	139,145	0.1100	15.31	0.1100	15.31
Independent Special Districts								
Lake County Water Authority	137,359	0.3557	48.86	139,145	0.3368	46.86	0.3557	49.49
North Lake Hospital Dist	137,359	0.9500	130.49	139,145	0.8950	124.53	1.0000	139.15
TOTAL AD VALOR	EM PROPERT	Y TAXES	2,471.06			2,375.06		2,477.13

PROPERTY APPRAISER VALUE INFORMATION						
	MARKET VALUE	ASSESSED VALUE APPLIES TO SCHOOL MILLAGE	ASSESSED VALUE APPLIES TO NON-SCHOOL MILLAGE			
PRIOR YEAR 2019	137,359	137,359	137,359			
CURRENT YEAR 2020	139,145	139,145	139,145			

ASSESSMENT REDUCTIONS	APPLIES TO	PRIOR VALUE 2019	CURRENT VALUE 2020
SAVE OUR HOMES	ALL TAXES	0	0
NON-HOMESTEAD 10% CAP	NON-SCHOOL TAXES	0	0
AGRICULTURAL CLASSIFICATION	ALL TAXES	0	0
OTHER	ALL TAXES	0	0
EXEMPTIONS	APPLIES TO	PRIOR VALUE 2019	CURRENT VALUE 2020
FIRST HOMESTEAD	ALL TAXES	0	0
ADDITIONAL HOMESTEAD	NON-SCHOOL TAXES	0	0
LIMITED INCOME SENIOR	COUNTY TAXES	0	0
LIMITED INCOME SENIOR	CITY TAXES	0	0
OTHER	ALL TAXES	0	0

If you feel the market value of the property is inaccurate or does not reflect fair market value as of January 1, 2020 or if you are entitled to an exemption or classification that is not reflected, please contact the

Lake County Property Appraiser's Office at: 320 W. Main St., Suite A Tavares, FL 32778-3831 (352) 253-2150

If the Property Appraiser's Office is unable to resolve the matter as to the market value, classification, or an exemption, you may file a petition for adjustment with the Value Adjustment Board. Petition forms are available from the County Property Appraiser at www.lcpafl.org and must be filed on or before:

	TAXING AUTHORITY HEARING INFORMATION						
TAXING AUTHORITY	PUBLIC HEARING DATE, LOCATION AND TIME						
Lake County BCC General Fund Lake County MSTU Ambulance Public Schools City of Fruitland Park St Johns Water Mgt Dist Lake County BCC Lake County Water Authority North Lake Hospital Dist	September 15, 2020 5:05 PM BC September 14, 2020 5:05 PM BO September 10, 2020 6:00 PM Ci September 8, 2020 5:05 PM Vi September 15, 2020 5:05 PM BC September 9, 2020 5:05 PM BC	C Chambers, 315 W Main St C Chambers, 315 W Main St ard Rm, 201 W Burleigh Blvd ty Hall, 506 W Berckman St sit www.sjrwmd.com C Chambers, 315 W Main St C Chambers, 315 W Main St C Chambers, 315 W Main St	Tavares, FL 32778 Tavares, FL 32778 Tavares, FL 32778 Fruitland Park, FL (386)312-2332 Tavares, FL 32778 Tavares, FL 32778 Tavares, FL 32778	34731			

YOUR FINAL TAX BILL MAY CONTAIN NON-AD VALOREM ASSESSMENTS WHICH MAY NOT BE REFLECTED ON THIS NOTICE SUCH AS ASSESSMENTS FOR ROADS, FIRE, GARBAGE, LIGHTING, DRAINAGE, WATER, SEWAGE, OR OTHER GOVERNMENTAL SERVICES AND FACILITIES WHICH MAY BE LEVIED BY YOUR COUNTY, CITY, SPECIAL DISTRICTS OR OTHER TAXING AUTHORITY.

NOTE: Non-ad valorem assessments are placed on this notice at the request of the respective local governing boards. Your tax collector will be including them on the November tax notice. For details on particular non-ad valorem assessments contact the levying local governing boards.

NOTE: Amounts shown on this form do not reflect early payment discounts you may have received or may be eligible to receive. (Discounts are a maximum of 4 percent of the amounts shown on this form).

		NON-AD VALOREM	ASSESSMENTS			
LEVYING AUTHORITY	HEAR	PURPOSE OF ASSESSMENT HEARING DATE, TIME, LOCATION, CONTACT		UNITS	RATE	ASSESSMENT
Fruitland Park	Fire Rescue Residential Units	Sept 10, 6:00 PM	506 W Berckman St (352)360-6727	4.00	273.00	1092.00
TOTAL ASSESSM	MENTS					1092.00

EXPLANATION OF 'TAXING AUTHORITY TAX INFORMATION' SECTION

COLUMN 1 - "PRIOR TAXABLE VALUE"

This column shows the prior assessed value less all applicable exemptions used in the calculation of taxes for that specific taxing authority.

COLUMNS 2 & 3 - "YOUR FINAL TAX RATE AND TAXES LAST YEAR"

These columns show the tax rate and taxes that applied last year to your property. These amounts were based on budgets adopted last year and your property's previous taxable value.

COLUMN 4 - "CURRENT TAXABLE VALUE"

This column shows the current assessed value less all applicable exemptions used in the calculation of taxes for that specific taxing authority. Various taxable values in this column may indicate the impact of Limited Income Senior or the Additional Homestead Exemption. Current year taxable values are as of January 1, 2020.

COLUMNS 5 & 6 - "YOUR TAX RATE AND TAXES IF NO BUDGET CHANGE IS MADE"

These columns show what your tax rate and taxes will be IF EACH TAXING AUTHORITY MAKES NO CHANGE TO ITS PROPERTY TAX LEVY. These amounts are based on last year's budgets and your current assessment.

COLUMNS 7 & 8 - "YOUR TAX RATE AND TAXES IF PROPOSED BUDGET CHANGE IS MADE"

These columns show what your tax rate and taxes will be this year under the BUDGET ACTUALLY PROPOSED by each taxing authority. The proposal is NOT final and may be amended at the public hearings shown at the top of this notice. The difference between columns 6 and 8 is the tax change proposed by each local taxing authority and is NOT the result of higher assessments.

EXPLANATION OF 'PROPERTY APPRAISER VALUE INFORMATION' SECTION

MARKET (JUST) VALUE: The most probable sale price for a property in a competitive, open market involving a willing buyer and a willing seller.

ASSESSED VALUE: The value of your property after any "assessment reductions" have been applied. This value may also reflect an agricultural classification. If "assessment reductions" are applied or an agricultural classification is granted, the assessed value may be different for School versus Non-School taxing authorities and for the purpose of calculating tax levies.

ASSESSMENT REDUCTION: Properties can receive an assessment reduction for a number of reasons including the Save Our Homes Benefit and the 10% non-homestead property assessment limitation. Agricultural Classification is not an assessment reduction. It is an assessment determined per Florida Statute 193.461.

EXEMPTIONS: Any exemption that impacts your property is listed in this section along with its corresponding exemption value. Specific dollar or percentage reductions in assessed value may be applicable to a property based upon certain qualifications of the property owner. In some cases, an exemption's value may vary depending on the taxing authority. The tax impact of an exemption value may also vary for the same taxing authority, depending on the levy (i.e. operating millage vs. debt service millage).

*REAL ESTATE *
444 COUNTY ROAD 466A
06 19 24 0004 000 02800
FROM S 1/4 COR OF SEC RUN N 0-21-28 E 13 30.75 FT TO
CENTERLINE OF CR 466-A, S 89



AK NUMBER 3820858
B & D SELF STORAGE LLC
444 COUNTY ROAD 466A
FRUITLAND PARK FL 34731-5140

րդվիլմիկիվՈհահանկրիմՈիդնեցիակիլինոյի

2020

NOTICE OF PROPOSED
PROPERTY TAXES
AND
PROPOSED OR ADOPTED
NON-AD VALOREM ASSESSMENTS

DO NOT PAY THIS IS NOT A BILL

*SEE REVERSE SIDE FOR NON-AD VALOREM ASSESSMENTS AND EXPLANATIONS OF THE COLUMNS BELOW.

For more information concerning this notice, please visit our website at www.lcpafl.org.

	TAXING AUTHORITY TAX INFORMATION							
TAXING AUTHORITY 000F	PRIOR 2019 TAXABLE VALUE		INAL TAX RATE XES LAST YEAR 000F	CURRENT 2020 TAXABLE VALUE	TH IF N	RATE AND TAXES IIS YEAR O BUDGET GE IS MADE	IF PROP	RATE AND TAXES HIS YEAR OSED BUDGET IGE IS MADE
	COLUMN 1	COLUMN 2 RATE	COLUMN 3 TAXES	COLUMN 4	COLUMN 5 RATE	COLUMN 6 TAXES	COLUMN 7 RATE	COLUMN 8 TAXES
Lake County BCC General Fund Lake County MSTU Ambulance	3,265,832 3,265,832	5.0734 0.4629	16,568.87 1,511.75	3,592,415 3,592,415	4.8002 0.4380	17,244.31 1,573.48	5.0327 0.4629	18,079.55 1,662.93
Public Schools By State Law By Local Board	3,918,709 3,918,709	3.8850 2.9980	15,224.18 11,748.29	4,674,857 4,674,857	3.6600 2.8243	17,109.98 13,203.20	3.7010 2.9980	17,301.65 14,015.22
City of Fruitland Park Water Management District St Johns Water Mgt Dist	3,265,832 3,265,832	3.9134 0.2414	12,780.51 788.37	3,592,415 3,592,415	3.7760 0.2287	13,564.96 821.59	3.9134 0.2287	14,058.56 821.59
Voter Approved Debt Payments Lake County BCC	3,265,832	0.1100	359.24	3,592,415	0.1100	395.17	0.1100	395.17
Independent Special Districts Lake County Water Authority North Lake Hospital Dist	3,265,832 3,265,832	0.3557 0.9500	1,161.66 3,102.54	3,592,415 3,592,415	0.3368 0.8950	1,209.93 3,215.21	0.3557 1.0000	1,277.82 3,592.42
TOTAL AD VALOR	EM PROPERT	Y TAXES	63,245.41			68,337.83		71,204.91

PROPERTY APPRAISER VALUE INFORMATION						
	MARKET VALUE	ASSESSED VALUE APPLIES TO SCHOOL MILLAGE	ASSESSED VALUE APPLIES TO NON-SCHOOL MILLAGE			
PRIOR YEAR 2019	3,918,709	3,918,709	3,265,832			
CURRENT YEAR 2020	4,674,857	4,674,857	3,592,415			

ASSESSMENT REDUCTIONS	APPLIES TO	PRIOR VALUE 2019	CURRENT VALUE 2020
SAVE OUR HOMES	ALL TAXES	0	0
NON-HOMESTEAD 10% CAP	NON-SCHOOL TAXES	652,877	1,082,442
AGRICULTURAL CLASSIFICATION	ALL TAXES	0	0
OTHER	ALL TAXES	0	0
EXEMPTIONS	APPLIES TO	PRIOR VALUE 2019	CURRENT VALUE 2020
FIRST HOMESTEAD	ALL TAXES	0	0
ADDITIONAL HOMESTEAD	NON-SCHOOL TAXES	0	0
LIMITED INCOME SENIOR	COUNTY TAXES	0	0
LIMITED INCOME SENIOR	CITY TAXES	0	0
OTHER	ALL TAXES	0	0

If you feel the market value of the property is inaccurate or does not reflect fair market value as of January 1, 2020 or if you are entitled to an exemption or classification that is not reflected, please contact the

Lake County Property Appraiser's Office at: 320 W. Main St., Suite A Tavares, FL 32778-3831 (352) 253-2150

If the Property Appraiser's Office is unable to resolve the matter as to the market value, classification, or an exemption, you may file a petition for adjustment with the Value Adjustment Board. Petition forms are available from the County Property Appraiser at www.lcpafl.org and must be filed on or before:

TAXING AUTHORITY HEARING INFORMATION						
TAXING AUTHORITY	PUBLIC HEARING DATE, LOCATION AND TIME					
Lake County BCC General Fund Lake County MSTU Ambulance Public Schools City of Fruitland Park St Johns Water Mgt Dist Lake County BCC Lake County Water Authority North Lake Hospital Dist	September 15, 2020 5:05 PM BCC Chambers, 315 W Main St Tavares, FL 32778 September 15, 2020 5:05 PM BCC Chambers, 315 W Main St Tavares, FL 32778 September 14, 2020 5:05 PM Board Rm, 201 W Burleigh Blvd Tavares, FL 32778 September 10, 2020 6:00 PM City Hall, 506 W Berckman St Fruitland Park, FL 34731 September 8, 2020 5:05 PM Visit www.sjrwmd.com (386)312-2332 September 9, 2020 5:05 PM BCC Chambers, 315 W Main St Tavares, FL 32778 September 10, 2020 5:05 PM BCC Chambers, 315 W Main St Tavares, FL 32778 September 10, 2020 5:05 PM BCC Chambers, 315 W Main St Tavares, FL 32778 September 10, 2020 5:05 PM BCC Chambers, 315 W Main St Tavares, FL 32778					

YOUR FINAL TAX BILL MAY CONTAIN NON-AD VALOREM ASSESSMENTS WHICH MAY NOT BE REFLECTED ON THIS NOTICE SUCH AS ASSESSMENTS FOR ROADS, FIRE, GARBAGE, LIGHTING, DRAINAGE, WATER, SEWAGE, OR OTHER GOVERNMENTAL SERVICES AND FACILITIES WHICH MAY BE LEVIED BY YOUR COUNTY, CITY, SPECIAL DISTRICTS OR OTHER TAXING AUTHORITY.

NOTE: Non-ad valorem assessments are placed on this notice at the request of the respective local governing boards. Your tax collector will be including them on the November tax notice. For details on particular non-ad valorem assessments contact the levying local governing boards.

NOTE: Amounts shown on this form do not reflect early payment discounts you may have received or may be eligible to receive. (Discounts are a maximum of 4 percent of the amounts shown on this form).

	N	ON-AD VALOREM	ASSESSMENTS			
LEVYING AUTHORITY	HEARIN	PURPOSE OF ASSESSMENT HEARING DATE, TIME, LOCATION, CONTACT				ASSESSMENT
Fruitland Park	Fire Rescue Non-Residential Units	Sept 10, 6:00 PM	506 W Berckman St (352)360-6727	75514.00	0.103	7777.94
TOTAL ASSESSM	IENTS					7777.94

EXPLANATION OF 'TAXING AUTHORITY TAX INFORMATION' SECTION

COLUMN 1 - "PRIOR TAXABLE VALUE"

This column shows the prior assessed value less all applicable exemptions used in the calculation of taxes for that specific taxing authority.

COLUMNS 2 & 3 - "YOUR FINAL TAX RATE AND TAXES LAST YEAR"

These columns show the tax rate and taxes that applied last year to your property. These amounts were based on budgets adopted last year and your property's previous taxable value.

COLUMN 4 - "CURRENT TAXABLE VALUE"

This column shows the current assessed value less all applicable exemptions used in the calculation of taxes for that specific taxing authority. Various taxable values in this column may indicate the impact of Limited Income Senior or the Additional Homestead Exemption. Current year taxable values are as of January 1, 2020.

COLUMNS 5 & 6 - "YOUR TAX RATE AND TAXES IF NO BUDGET CHANGE IS MADE"

These columns show what your tax rate and taxes will be IF EACH TAXING AUTHORITY MAKES NO CHANGE TO ITS PROPERTY TAX LEVY. These amounts are based on last year's budgets and your current assessment.

COLUMNS 7 & 8 - "YOUR TAX RATE AND TAXES IF PROPOSED BUDGET CHANGE IS MADE"

These columns show what your tax rate and taxes will be this year under the BUDGET ACTUALLY PROPOSED by each taxing authority. The proposal is NOT final and may be amended at the public hearings shown at the top of this notice. The difference between columns 6 and 8 is the tax change proposed by each local taxing authority and is NOT the result of higher assessments.

EXPLANATION OF 'PROPERTY APPRAISER VALUE INFORMATION' SECTION

MARKET (JUST) VALUE: The most probable sale price for a property in a competitive, open market involving a willing buyer and a willing seller.

ASSESSED VALUE: The value of your property after any "assessment reductions" have been applied. This value may also reflect an agricultural classification. If "assessment reductions" are applied or an agricultural classification is granted, the assessed value may be different for School versus Non-School taxing authorities and for the purpose of calculating tax levies.

ASSESSMENT REDUCTION: Properties can receive an assessment reduction for a number of reasons including the Save Our Homes Benefit and the 10% non-homestead property assessment limitation. Agricultural Classification is not an assessment reduction. It is an assessment determined per Florida Statute 193.461.

EXEMPTIONS: Any exemption that impacts your property is listed in this section along with its corresponding exemption value. Specific dollar or percentage reductions in assessed value may be applicable to a property based upon certain qualifications of the property owner. In some cases, an exemption's value may vary depending on the taxing authority. The tax impact of an exemption value may also vary for the same taxing authority, depending on the levy (i.e. operating millage vs. debt service millage).

*REAL ESTATE * 101 WEST CATAWBA ST 09 19 24 0400 003 00200 FRUITLAND PARK LOT 2 BLK 3--LESS FROM SE COR OF SEC 04-19-24 RUN N 89-17-07 W AL



AK NUMBER 1719771

BURKE JOSEPH C JR TRUSTEE PO BOX 398

FRUITLAND PARK FL 34731-0398

իրթիդըկլ|||||||իիգՄյուհ||հ||լդՄիիբՄոսիվյրթդ|

2020

NOTICE OF PROPOSED PROPERTY TAXES AND PROPOSED OR ADOPTED NON-AD VALOREM ASSESSMENTS

DO NOT PAY THIS IS NOT A BILL

*SEE REVERSE SIDE FOR NON-AD VALOREM ASSESSMENTS AND EXPLANATIONS OF THE COLUMNS BELOW.

For more information concerning this notice, please visit our website at www.lcpafl.org.

	TAXING AUTHORITY TAX INFORMATION								
TAXING AUTHORITY 00F1	PRIOR 2019 TAXABLE VALUE		INAL TAX RATE XES LAST YEAR 00F1	CURRENT 2020 TAXABLE VALUE	THIS YEAR		YOUR TAX RATE AND TAXES THIS YEAR IF PROPOSED BUDGET CHANGE IS MADE		
	COLUMN 1	COLUMN 2 RATE	COLUMN 3 TAXES	COLUMN 4	COLUMN 5 RATE	COLUMN 6 TAXES	COLUMN 7 RATE	COLUMN 8 TAXES	
Lake County BCC General Fund Lake County MSTU Ambulance	379,430 379,430	5.0734 0.4629	1,925.00 175.64	417,373 417,373	4.8002 0.4380	2,003.47 182.81	5.0327 0.4629	2,100.51 193.20	
Public Schools By State Law By Local Board City of Fruitland Park	379,430 379,430 379,430	3.8850 2.9980 3.9134	1,474.09 1,137.53 1,484.86	420,102 420,102 417,373	3.6600 2.8243 3.7760	1,537.57 1,186.49 1,576.00	3.7010 2.9980 3.9134	1,554.80 1,259.47 1,633.35	
Water Management District St Johns Water Mgt Dist	379,430	0.2414	91.59	417,373	0.2287	95.45	0.2287	95.45	
Voter Approved Debt Payments Lake County BCC	379,430	0.1100	41.74	417,373	0.1100	45.91	0.1100	45.91	
Independent Special Districts Lake County Water Authority North Lake Hospital Dist	379,430 379,430	0.3557 0.9500	134.96 360.46	417,373 417,373	0.3368 0.8950	140.57 373.55	0.3557 1.0000	148.46 417.37	
TOTAL AD VALOR	EM PROPERT	Y TAXES	6,825.87			7,141.82		7,448.52	

PROPERTY APPRAISER VALUE INFORMATION						
	MARKET VALUE	ASSESSED VALUE APPLIES TO SCHOOL MILLAGE	ASSESSED VALUE APPLIES TO NON-SCHOOL MILLAGE			
PRIOR YEAR 2019	379,430	379,430	379,430			
CURRENT YEAR 2020	420,102	420,102	417,373			

ASSESSMENT REDUCTIONS	APPLIES TO	PRIOR VALUE 2019	CURRENT VALUE 2020
SAVE OUR HOMES	ALL TAXES	0	0
NON-HOMESTEAD 10% CAP	NON-SCHOOL TAXES	0	2,729
AGRICULTURAL CLASSIFICATION	ALL TAXES	0	0
OTHER	ALL TAXES	0	0
EXEMPTIONS	APPLIES TO	PRIOR VALUE 2019	CURRENT VALUE 2020
FIRST HOMESTEAD	ALL TAXES	0	0
ADDITIONAL HOMESTEAD	NON-SCHOOL TAXES	0	0
LIMITED INCOME SENIOR	COUNTY TAXES	0	0
LIMITED INCOME SENIOR	CITY TAXES	0	0
OTHER	ALL TAXES	0	0

If you feel the market value of the property is inaccurate or does not reflect fair market value as of January 1, 2020 or if you are entitled to an exemption or classification that is not reflected, please contact the

Lake County Property Appraiser's Office at: 320 W. Main St., Suite A Tavares, FL 32778-3831 (352) 253-2150

If the Property Appraiser's Office is unable to resolve the matter as to the market value, classification, or an exemption, you may file a petition for adjustment with the Value Adjustment Board. Petition forms are available from the County Property Appraiser at www.lcpafl.org and must be filed on or before:

TAXING AUTHORITY HEARING INFORMATION						
TAXING AUTHORITY	PUBLIC HEARING DATE, LOCATION AND TIME					
Lake County BCC General Fund Lake County MSTU Ambulance Public Schools City of Fruitland Park St Johns Water Mgt Dist Lake County BCC Lake County Water Authority North Lake Hospital Dist	September 15, 2020 5:05 PM BCC Chambers, 315 W Main St Tavares, FL 32778 September 15, 2020 5:05 PM BCC Chambers, 315 W Main St Tavares, FL 32778 September 14, 2020 5:05 PM Board Rm, 201 W Burleigh Blvd Tavares, FL 32778 September 10, 2020 6:00 PM City Hall, 506 W Berckman St Fruitland Park, FL 34731 September 8, 2020 5:05 PM Visit www.sjrwmd.com (386)312-2332 September 9, 2020 5:05 PM BCC Chambers, 315 W Main St Tavares, FL 32778 September 10, 2020 5:05 PM BCC Chambers, 315 W Main St Tavares, FL 32778 September 10, 2020 5:05 PM BCC Chambers, 315 W Main St Tavares, FL 32778 September 10, 2020 5:05 PM BCC Chambers, 315 W Main St Tavares, FL 32778					

YOUR FINAL TAX BILL MAY CONTAIN NON-AD VALOREM ASSESSMENTS WHICH MAY NOT BE REFLECTED ON THIS NOTICE SUCH AS ASSESSMENTS FOR ROADS, FIRE, GARBAGE, LIGHTING, DRAINAGE, WATER, SEWAGE, OR OTHER GOVERNMENTAL SERVICES AND FACILITIES WHICH MAY BE LEVIED BY YOUR COUNTY, CITY, SPECIAL DISTRICTS OR OTHER TAXING AUTHORITY.

NOTE: Non-ad valorem assessments are placed on this notice at the request of the respective local governing boards. Your tax collector will be including them on the November tax notice. For details on particular non-ad valorem assessments contact the levying local governing boards.

NOTE: Amounts shown on this form do not reflect early payment discounts you may have received or may be eligible to receive. (Discounts are a maximum of 4 percent of the amounts shown on this form).

	N	ON-AD VALOREN	M ASSESSMENTS			
LEVYING AUTHORITY		PURPOSE OF ASSESSMENT HEARING DATE, TIME, LOCATION, CONTACT				ASSESSMENT
Fruitland Park	Fire Rescue Non-Residential Units	Sept 10, 6:00 PM	506 W Berckman St (352)360-6727	11005.00	0.103	1133.52
TOTAL ASSESSM	IENTS				_	1133.52

EXPLANATION OF 'TAXING AUTHORITY TAX INFORMATION' SECTION

COLUMN 1 - "PRIOR TAXABLE VALUE"

This column shows the prior assessed value less all applicable exemptions used in the calculation of taxes for that specific taxing authority.

COLUMNS 2 & 3 - "YOUR FINAL TAX RATE AND TAXES LAST YEAR"

These columns show the tax rate and taxes that applied last year to your property. These amounts were based on budgets adopted last year and your property's previous taxable value.

COLUMN 4 - "CURRENT TAXABLE VALUE"

This column shows the current assessed value less all applicable exemptions used in the calculation of taxes for that specific taxing authority. Various taxable values in this column may indicate the impact of Limited Income Senior or the Additional Homestead Exemption. Current year taxable values are as of January 1, 2020.

COLUMNS 5 & 6 - "YOUR TAX RATE AND TAXES IF NO BUDGET CHANGE IS MADE"

These columns show what your tax rate and taxes will be IF EACH TAXING AUTHORITY MAKES NO CHANGE TO ITS PROPERTY TAX LEVY. These amounts are based on last year's budgets and your current assessment.

COLUMNS 7 & 8 - "YOUR TAX RATE AND TAXES IF PROPOSED BUDGET CHANGE IS MADE"

These columns show what your tax rate and taxes will be this year under the BUDGET ACTUALLY PROPOSED by each taxing authority. The proposal is NOT final and may be amended at the public hearings shown at the top of this notice. The difference between columns 6 and 8 is the tax change proposed by each local taxing authority and is NOT the result of higher assessments.

EXPLANATION OF 'PROPERTY APPRAISER VALUE INFORMATION' SECTION

MARKET (JUST) VALUE: The most probable sale price for a property in a competitive, open market involving a willing buyer and a willing seller.

ASSESSED VALUE: The value of your property after any "assessment reductions" have been applied. This value may also reflect an agricultural classification. If "assessment reductions" are applied or an agricultural classification is granted, the assessed value may be different for School versus Non-School taxing authorities and for the purpose of calculating tax levies.

ASSESSMENT REDUCTION: Properties can receive an assessment reduction for a number of reasons including the Save Our Homes Benefit and the 10% non-homestead property assessment limitation. Agricultural Classification is not an assessment reduction. It is an assessment determined per Florida Statute 193.461.

EXEMPTIONS: Any exemption that impacts your property is listed in this section along with its corresponding exemption value. Specific dollar or percentage reductions in assessed value may be applicable to a property based upon certain qualifications of the property owner. In some cases, an exemption's value may vary depending on the taxing authority. The tax impact of an exemption value may also vary for the same taxing authority, depending on the levy (i.e. operating millage vs. debt service millage).

*REAL ESTATE * 3701 PICCIOLA CUTOFF 10 19 24 0001 000 01300 FROM SE COR OF SW 1/4 OF NE 1/4, RUN N 2 0 FT, W'LY ALONG SAID R/W S 89DEG 58MIN

NOTICE OF PROPOSED PROPERTY TAXES AND PROPOSED OR ADOPTED

2020

NON-AD VALOREM ASSESSMENTS

DO NOT PAY THIS IS NOT A BILL

*SEE REVERSE SIDE FOR NON-AD VALOREM ASSESSMENTS AND EXPLANATIONS OF THE COLUMNS BELOW.

For more information concerning this notice, please visit our website at www.lcpafl.org.



AK NUMBER 1288932 BOWEN SHARON LYNN 4018 PICCIOLA RD FRUITLAND PARK FL 34731-6446 րիվերկերևութվիկըլկիկիցլեւնվիրոներևույկվիկի

	TAXING AUTHORITY TAX INFORMATION								
TAXING AUTHORITY 000F	PRIOR 2019 TAXABLE VALUE		INAL TAX RATE XES LAST YEAR 000F	CURRENT 2020 TAXABLE VALUE	I I I I I I I I I I I I I I I I I I I		YOUR TAX RATE AND TAXES THIS YEAR IF PROPOSED BUDGET CHANGE IS MADE		
	COLUMN 1	COLUMN 2 RATE	COLUMN 3 TAXES	COLUMN 4	COLUMN 5 RATE	COLUMN 6 TAXES	COLUMN 7 RATE	COLUMN 8 TAXES	
Lake County BCC General Fund	90,952	5.0734	461.44	90,996	4.8002	436.80	5.0327	457.96	
Lake County MSTU Ambulance	90,952	0.4629	42.10	90,996	0.4380	39.86	0.4629	42.12	
Public Schools									
By State Law	90,952	3.8850	353.35	90,996	3.6600	333.05	3.7010	336.78	
By Local Board	90,952	2.9980	272.67	90,996	2.8243	257.00	2.9980	272.81	
City of Fruitland Park	90,952	3.9134	355.93	90,996	3.7760	343.60	3.9134	356.10	
Water Management District									
St Johns Water Mgt Dist	90,952	0.2414	21.96	90,996	0.2287	20.81	0.2287	20.81	
, , , , , , , , , , , , , , , , , , ,	00,002	0.2	255	00,000	0.220		0.220.	20.01	
Voter Approved Debt Payments									
Lake County BCC	90,952	0.1100	10.00	90,996	0.1100	10.01	0.1100	10.01	
Independent Special Districts Lake County Water Authority	90,952	0.3557	32.35	90,996	0.3368	30.65	0.3557	32.37	
North Lake Hospital Dist	90,952	0.3557	32.35 86.40	90,996	0.3368	30.65 81.44	1.0000	32.37 91.00	
. to the Edito Froophur Dist	00,002	0.0000	33.40		0.0000	01.77	1.0000	51.00	
TOTAL AD VALOR	EM PROPERT	Y TAXES	1,636.20			1,553.22		1,619.96	

PROPERTY APPRAISER VALUE INFORMATION						
MARKET VALUE ASSESSED VALUE APPLIES TO SCHOOL MILLAGE APPLIES TO NON-SCHOOL MILLAGE						
PRIOR YEAR 2019	90,952	90,952	90,952			
CURRENT YEAR 2020	90,996	90,996	90,996			

ASSESSMENT REDUCTIONS	APPLIES TO	PRIOR VALUE 2019	CURRENT VALUE 2020
SAVE OUR HOMES	ALL TAXES	0	0
NON-HOMESTEAD 10% CAP	NON-SCHOOL TAXES	0	0
AGRICULTURAL CLASSIFICATION	ALL TAXES	0	0
OTHER	ALL TAXES	0	0
EXEMPTIONS	APPLIES TO	PRIOR VALUE 2019	CURRENT VALUE 2020
FIRST HOMESTEAD	ALL TAXES	0	0
ADDITIONAL HOMESTEAD	NON-SCHOOL TAXES	0	0
LIMITED INCOME SENIOR	COUNTY TAXES	0	0
LIMITED INCOME SENIOR	CITY TAXES	0	0
OTHER	ALL TAXES	0	0

If you feel the market value of the property is inaccurate or does not reflect fair market value as of January 1, 2020 or if you are entitled to an exemption or classification that is not reflected, please contact the

Lake County Property Appraiser's Office at: 320 W. Main St., Suite A Tavares, FL 32778-3831 (352) 253-2150

If the Property Appraiser's Office is unable to resolve the matter as to the market value, classification, or an exemption, you may file a petition for adjustment with the Value Adjustment Board. Petition forms are available from the County Property Appraiser at www.lcpafl.org and must be filed on or before:

TAXING AUTHORITY HEARING INFORMATION						
TAXING AUTHORITY	PUBLIC F	PUBLIC HEARING DATE, LOCATION AND TIME				
Lake County BCC General Fund Lake County MSTU Ambulance Public Schools City of Fruitland Park St Johns Water Mgt Dist Lake County BCC Lake County Water Authority North Lake Hospital Dist	September 15, 2020 5:05 PM BC September 14, 2020 5:05 PM BO September 10, 2020 6:00 PM Ci September 8, 2020 5:05 PM Vi September 15, 2020 5:05 PM BC September 9, 2020 5:05 PM BC	C Chambers, 315 W Main St C Chambers, 315 W Main St ard Rm, 201 W Burleigh Blvd ty Hall, 506 W Berckman St sit www.sjrwmd.com C Chambers, 315 W Main St C Chambers, 315 W Main St C Chambers, 315 W Main St	Tavares, FL 32778 Tavares, FL 32778 Tavares, FL 32778 Fruitland Park, FL (386)312-2332 Tavares, FL 32778 Tavares, FL 32778 Tavares, FL 32778	34731		

YOUR FINAL TAX BILL MAY CONTAIN NON-AD VALOREM ASSESSMENTS WHICH MAY NOT BE REFLECTED ON THIS NOTICE SUCH AS ASSESSMENTS FOR ROADS, FIRE, GARBAGE, LIGHTING, DRAINAGE, WATER, SEWAGE, OR OTHER GOVERNMENTAL SERVICES AND FACILITIES WHICH MAY BE LEVIED BY YOUR COUNTY, CITY, SPECIAL DISTRICTS OR OTHER TAXING AUTHORITY.

NOTE: Non-ad valorem assessments are placed on this notice at the request of the respective local governing boards. Your tax collector will be including them on the November tax notice. For details on particular non-ad valorem assessments contact the levying local governing boards.

NOTE: Amounts shown on this form do not reflect early payment discounts you may have received or may be eligible to receive. (Discounts are a maximum of 4 percent of the amounts shown on this form).

		NON-AD VALOREM	ASSESSMENTS			
LEVYING AUTHORITY	HEAR	PURPOSE OF ASSESSMENT HEARING DATE, TIME, LOCATION, CONTACT				ASSESSMENT
Fruitland Park	Fire Rescue Residential Units	Sept 10, 6:00 PM	506 W Berckman St (352)360-6727	4.00	273.00	1092.00
TOTAL ASSESSM	MENTS					1092.00

EXPLANATION OF 'TAXING AUTHORITY TAX INFORMATION' SECTION

COLUMN 1 - "PRIOR TAXABLE VALUE"

This column shows the prior assessed value less all applicable exemptions used in the calculation of taxes for that specific taxing authority.

COLUMNS 2 & 3 - "YOUR FINAL TAX RATE AND TAXES LAST YEAR"

These columns show the tax rate and taxes that applied last year to your property. These amounts were based on budgets adopted last year and your property's previous taxable value.

COLUMN 4 - "CURRENT TAXABLE VALUE"

This column shows the current assessed value less all applicable exemptions used in the calculation of taxes for that specific taxing authority. Various taxable values in this column may indicate the impact of Limited Income Senior or the Additional Homestead Exemption. Current year taxable values are as of January 1, 2020.

COLUMNS 5 & 6 - "YOUR TAX RATE AND TAXES IF NO BUDGET CHANGE IS MADE"

These columns show what your tax rate and taxes will be IF EACH TAXING AUTHORITY MAKES NO CHANGE TO ITS PROPERTY TAX LEVY. These amounts are based on last year's budgets and your current assessment.

COLUMNS 7 & 8 - "YOUR TAX RATE AND TAXES IF PROPOSED BUDGET CHANGE IS MADE"

These columns show what your tax rate and taxes will be this year under the BUDGET ACTUALLY PROPOSED by each taxing authority. The proposal is NOT final and may be amended at the public hearings shown at the top of this notice. The difference between columns 6 and 8 is the tax change proposed by each local taxing authority and is NOT the result of higher assessments.

EXPLANATION OF 'PROPERTY APPRAISER VALUE INFORMATION' SECTION

MARKET (JUST) VALUE: The most probable sale price for a property in a competitive, open market involving a willing buyer and a willing seller.

ASSESSED VALUE: The value of your property after any "assessment reductions" have been applied. This value may also reflect an agricultural classification. If "assessment reductions" are applied or an agricultural classification is granted, the assessed value may be different for School versus Non-School taxing authorities and for the purpose of calculating tax levies.

ASSESSMENT REDUCTION: Properties can receive an assessment reduction for a number of reasons including the Save Our Homes Benefit and the 10% non-homestead property assessment limitation. Agricultural Classification is not an assessment reduction. It is an assessment determined per Florida Statute 193.461.

EXEMPTIONS: Any exemption that impacts your property is listed in this section along with its corresponding exemption value. Specific dollar or percentage reductions in assessed value may be applicable to a property based upon certain qualifications of the property owner. In some cases, an exemption's value may vary depending on the taxing authority. The tax impact of an exemption value may also vary for the same taxing authority, depending on the levy (i.e. operating millage vs. debt service millage).

*REAL ESTATE *
3921 PICCIOLA RD
10 19 24 0001 000 01500
FROM SE COR OF SW 1/4 OF NE 1/4 RUN N 00 DEG 23MIN
20SEC E 20 FT, S 89DEG 58MIN 4

NOTICE OF PROPOSED
PROPERTY TAXES
AND

2020

PROPOSED OR ADOPTED NON-AD VALOREM ASSESSMENTS

DO NOT PAY THIS IS NOT A BILL

 $^{\star}\text{SEE}$ REVERSE SIDE FOR NON-AD VALOREM ASSESSMENTS AND EXPLANATIONS OF THE COLUMNS BELOW.

For more information concerning this notice, please visit our website at www.lcpafl.org.



	TAXING AUTHORITY TAX INFORMATION							
TAXING AUTHORITY 000F	PRIOR 2019 TAXABLE VALUE		INAL TAX RATE XES LAST YEAR 000F	CURRENT 2020 TAXABLE VALUE	I I I I I I I I I I I I I I I I I I I		YOUR TAX RATE AND TAXES THIS YEAR IF PROPOSED BUDGET CHANGE IS MADE	
	COLUMN 1	COLUMN 2 RATE	COLUMN 3 TAXES	COLUMN 4	COLUMN 5 RATE	COLUMN 6 TAXES	COLUMN 7 RATE	COLUMN 8 TAXES
Lake County BCC General Fund	123,332	5.0734	625.71	123,332	4.8002	592.02	5.0327	620.69
Lake County MSTU Ambulance	123,332	0.4629	57.09	123,332	0.4380	54.02	0.4629	57.09
Public Schools								
By State Law	123,332	3.8850	479.14	123,332	3.6600	451.40	3.7010	456.45
By Local Board	123,332	2.9980	369.75	123,332	2.8243	348.33	2.9980	369.75
City of Fruitland Park	123,332	3.9134	482.65	123,332	3.7760	465.70	3.9134	482.65
Water Management District St Johns Water Mgt Dist	123,332	0.2414	29.77	123,332	0.2287	28.21	0.2287	28.21
Voter Approved Debt Payments Lake County BCC	123,332	0.1100	13.57	123,332	0.1100	13.57	0.1100	13.57
Independent Special Districts Lake County Water Authority North Lake Hospital Dist	123,332 123,332	0.3557 0.9500	43.87 117.17	123,332 123,332	0.3368 0.8950	41.54 110.38	0.3557 1.0000	43.87 123.33
TOTAL AD VALOREM PROPERTY TAXES		2,218.72			2,105.17		2,195.61	

PROPERTY APPRAISER VALUE INFORMATION							
	MARKET VALUE	ASSESSED VALUE APPLIES TO SCHOOL MILLAGE	ASSESSED VALUE APPLIES TO NON-SCHOOL MILLAGE				
PRIOR YEAR 2019	123,332	123,332	123,332				
CURRENT YEAR 2020	123,332	123,332	123,332				

ASSESSMENT REDUCTIONS	APPLIES TO	PRIOR VALUE 2019	CURRENT VALUE 2020
SAVE OUR HOMES	ALL TAXES	0	0
NON-HOMESTEAD 10% CAP	NON-SCHOOL TAXES	0	0
AGRICULTURAL CLASSIFICATION	ALL TAXES	0	0
OTHER	ALL TAXES	0	0
EXEMPTIONS	APPLIES TO	PRIOR VALUE 2019	CURRENT VALUE 2020
FIRST HOMESTEAD	ALL TAXES	0	0
ADDITIONAL HOMESTEAD	NON-SCHOOL TAXES	0	0
LIMITED INCOME SENIOR	COUNTY TAXES	0	0
LIMITED INCOME SENIOR	CITY TAXES	0	0
OTHER	ALL TAXES	0	0

If you feel the market value of the property is inaccurate or does not reflect fair market value as of January 1, 2020 or if you are entitled to an exemption or classification that is not reflected, please contact the

Lake County Property Appraiser's Office at: 320 W. Main St., Suite A Tavares, FL 32778-3831 (352) 253-2150

If the Property Appraiser's Office is unable to resolve the matter as to the market value, classification, or an exemption, you may file a petition for adjustment with the Value Adjustment Board. Petition forms are available from the County Property Appraiser at www.lcpafl.org and must be filed on or before:

TAXING AUTHORITY HEARING INFORMATION							
TAXING AUTHORITY	PUBLIC HEARING DATE, LOCATION AND TIME						
Lake County BCC General Fund Lake County MSTU Ambulance Public Schools City of Fruitland Park St Johns Water Mgt Dist Lake County BCC Lake County Water Authority North Lake Hospital Dist	September 15, 2020 5:05 PM BC September 14, 2020 5:05 PM BO September 10, 2020 6:00 PM Ci September 8, 2020 5:05 PM Vi September 15, 2020 5:05 PM BC September 9, 2020 5:05 PM BC	C Chambers, 315 W Main St C Chambers, 315 W Main St ard Rm, 201 W Burleigh Blvd ty Hall, 506 W Berckman St sit www.sjrwmd.com C Chambers, 315 W Main St C Chambers, 315 W Main St C Chambers, 315 W Main St	Tavares, FL 32778 Tavares, FL 32778 Tavares, FL 32778 Fruitland Park, FL (386)312-2332 Tavares, FL 32778 Tavares, FL 32778 Tavares, FL 32778	34731			

YOUR FINAL TAX BILL MAY CONTAIN NON-AD VALOREM ASSESSMENTS WHICH MAY NOT BE REFLECTED ON THIS NOTICE SUCH AS ASSESSMENTS FOR ROADS, FIRE, GARBAGE, LIGHTING, DRAINAGE, WATER, SEWAGE, OR OTHER GOVERNMENTAL SERVICES AND FACILITIES WHICH MAY BE LEVIED BY YOUR COUNTY, CITY, SPECIAL DISTRICTS OR OTHER TAXING AUTHORITY.

NOTE: Non-ad valorem assessments are placed on this notice at the request of the respective local governing boards. Your tax collector will be including them on the November tax notice. For details on particular non-ad valorem assessments contact the levying local governing boards.

NOTE: Amounts shown on this form do not reflect early payment discounts you may have received or may be eligible to receive. (Discounts are a maximum of 4 percent of the amounts shown on this form).

		NON-AD VALOREM	ASSESSMENTS			
LEVYING AUTHORITY	HEAR	PURPOSE OF ASSESSMENT HEARING DATE, TIME, LOCATION, CONTACT			RATE	ASSESSMENT
Fruitland Park	Fire Rescue Residential Units	Sept 10, 6:00 PM	506 W Berckman St (352)360-6727	4.00	273.00	1092.00
TOTAL ASSESSM	MENTS					1092.00

EXPLANATION OF 'TAXING AUTHORITY TAX INFORMATION' SECTION

COLUMN 1 - "PRIOR TAXABLE VALUE"

This column shows the prior assessed value less all applicable exemptions used in the calculation of taxes for that specific taxing authority.

COLUMNS 2 & 3 - "YOUR FINAL TAX RATE AND TAXES LAST YEAR"

These columns show the tax rate and taxes that applied last year to your property. These amounts were based on budgets adopted last year and your property's previous taxable value.

COLUMN 4 - "CURRENT TAXABLE VALUE"

This column shows the current assessed value less all applicable exemptions used in the calculation of taxes for that specific taxing authority. Various taxable values in this column may indicate the impact of Limited Income Senior or the Additional Homestead Exemption. Current year taxable values are as of January 1, 2020.

COLUMNS 5 & 6 - "YOUR TAX RATE AND TAXES IF NO BUDGET CHANGE IS MADE"

These columns show what your tax rate and taxes will be IF EACH TAXING AUTHORITY MAKES NO CHANGE TO ITS PROPERTY TAX LEVY. These amounts are based on last year's budgets and your current assessment.

COLUMNS 7 & 8 - "YOUR TAX RATE AND TAXES IF PROPOSED BUDGET CHANGE IS MADE"

These columns show what your tax rate and taxes will be this year under the BUDGET ACTUALLY PROPOSED by each taxing authority. The proposal is NOT final and may be amended at the public hearings shown at the top of this notice. The difference between columns 6 and 8 is the tax change proposed by each local taxing authority and is NOT the result of higher assessments.

EXPLANATION OF 'PROPERTY APPRAISER VALUE INFORMATION' SECTION

MARKET (JUST) VALUE: The most probable sale price for a property in a competitive, open market involving a willing buyer and a willing seller.

ASSESSED VALUE: The value of your property after any "assessment reductions" have been applied. This value may also reflect an agricultural classification. If "assessment reductions" are applied or an agricultural classification is granted, the assessed value may be different for School versus Non-School taxing authorities and for the purpose of calculating tax levies.

ASSESSMENT REDUCTION: Properties can receive an assessment reduction for a number of reasons including the Save Our Homes Benefit and the 10% non-homestead property assessment limitation. Agricultural Classification is not an assessment reduction. It is an assessment determined per Florida Statute 193.461.

EXEMPTIONS: Any exemption that impacts your property is listed in this section along with its corresponding exemption value. Specific dollar or percentage reductions in assessed value may be applicable to a property based upon certain qualifications of the property owner. In some cases, an exemption's value may vary depending on the taxing authority. The tax impact of an exemption value may also vary for the same taxing authority, depending on the levy (i.e. operating millage vs. debt service millage).

*REAL ESTATE *
3261 US HIGHWAY 441/27
10 19 24 0002 000 08000
FROM INTERSECTION OF N'LY LINE OF CR NO 1-5508 & E'LY
LINE OF US HWY 441 RUN N 2



° AK NUMBER 3518896

ETHEREDGE LP

3261 US HIGHWAY 441/27 STE A1 FRUITLAND PARK FL 34731-4488

րեխիսիրըՈւթՈւրդիիսիրդերերիցՈւկեսՈւր

2020

NOTICE OF PROPOSED
PROPERTY TAXES
AND
PROPOSED OR ADOPTED
NON-AD VALOREM ASSESSMENTS

DO NOT PAY THIS IS NOT A BILL

*SEE REVERSE SIDE FOR NON-AD VALOREM ASSESSMENTS AND EXPLANATIONS OF THE COLUMNS BELOW.

For more information concerning this notice, please visit our website at www.lcpafl.org.

	TAXING AUTHORITY TAX INFORMATION								
TAXING AUTHORITY 00F1	PRIOR 2019 TAXABLE VALUE		INAL TAX RATE XES LAST YEAR 00F1	CURRENT 2020 TAXABLE VALUE	THIS YEAR		IF PROP	YOUR TAX RATE AND TAXES THIS YEAR IF PROPOSED BUDGET CHANGE IS MADE	
	COLUMN 1	COLUMN 2 RATE	COLUMN 3 TAXES	COLUMN 4	COLUMN 5 RATE	COLUMN 6 TAXES	COLUMN 7 RATE	COLUMN 8 TAXES	
Lake County BCC General Fund Lake County MSTU Ambulance	1,721,090 1,721,090	5.0734 0.4629	8,731.78 796.69	1,893,199 1,893,199	4.8002 0.4380	9,087.73 829.22	5.0327 0.4629	9,527.90 876.36	
Public Schools By State Law By Local Board	1,774,754 1,774,754	3.8850 2.9980	6,894.92 5,320.71	1,954,747 1,954,747	3.6600 2.8243	7,154.37 5,520.79	3.7010 2.9980	7,234.52 5,860.33	
City of Fruitland Park Water Management District St Johns Water Mgt Dist	1,721,090 1,721,090	3.9134 0.2414	6,735.31 415.47	1,893,199 1,893,199	3.7760 0.2287	7,148.72 432.97	0.2287	7,408.84 432.97	
Voter Approved Debt Payments Lake County BCC	1,721,090	0.1100	189.32	1,893,199	0.1100	208.25	0.1100	208.25	
Independent Special Districts Lake County Water Authority North Lake Hospital Dist	1,721,090 1,721,090	0.3557 0.9500	612.19 1,635.04	1,893,199 1,893,199	0.3368 0.8950	637.63 1,694.41	0.3557 1.0000	673.41 1,893.20	
TOTAL AD VALOR	EM PROPERT	Y TAXES	31,331.43			32,714.09		34,115.78	

PROPERTY APPRAISER VALUE INFORMATION							
	MARKET VALUE	ASSESSED VALUE APPLIES TO SCHOOL MILLAGE	ASSESSED VALUE APPLIES TO NON-SCHOOL MILLAGE				
PRIOR YEAR 2019	1,774,754	1,774,754	1,721,090				
CURRENT YEAR 2020	1,954,747	1,954,747	1,893,199				

ASSESSMENT REDUCTIONS	APPLIES TO	PRIOR VALUE 2019	CURRENT VALUE 2020
SAVE OUR HOMES	ALL TAXES	0	0
NON-HOMESTEAD 10% CAP	NON-SCHOOL TAXES	53,664	61,548
AGRICULTURAL CLASSIFICATION	ALL TAXES	0	0
OTHER	ALL TAXES	0	0
EXEMPTIONS	APPLIES TO	PRIOR VALUE 2019	CURRENT VALUE 2020
FIRST HOMESTEAD	ALL TAXES	0	0
ADDITIONAL HOMESTEAD	NON-SCHOOL TAXES	0	0
LIMITED INCOME SENIOR	COUNTY TAXES	0	0
LIMITED INCOME SENIOR	CITY TAXES	0	0
OTHER	ALL TAXES	0	0

If you feel the market value of the property is inaccurate or does not reflect fair market value as of January 1, 2020 or if you are entitled to an exemption or classification that is not reflected, please contact the

Lake County Property Appraiser's Office at: 320 W. Main St., Suite A Tavares, FL 32778-3831 (352) 253-2150

If the Property Appraiser's Office is unable to resolve the matter as to the market value, classification, or an exemption, you may file a petition for adjustment with the Value Adjustment Board. Petition forms are available from the County Property Appraiser at www.lcpafl.org and must be filed on or before:

TAXING AUTHORITY HEARING INFORMATION							
TAXING AUTHORITY	PUBLIC HEARING DATE, LOCATION AND TIME						
Lake County BCC General Fund Lake County MSTU Ambulance Public Schools City of Fruitland Park St Johns Water Mgt Dist Lake County BCC Lake County Water Authority North Lake Hospital Dist	September 15, 2020 5:05 PM BCC Chambers, 315 W Main St Tavares, FL 32778 September 15, 2020 5:05 PM BCC Chambers, 315 W Main St Tavares, FL 32778 September 14, 2020 5:05 PM Board Rm, 201 W Burleigh Blvd Tavares, FL 32778 September 10, 2020 6:00 PM City Hall, 506 W Berckman St Fruitland Park, FL 34731 September 8, 2020 5:05 PM Visit www.sjrwmd.com (386)312-2332 September 9, 2020 5:05 PM BCC Chambers, 315 W Main St Tavares, FL 32778 September 10, 2020 5:05 PM BCC Chambers, 315 W Main St Tavares, FL 32778 September 10, 2020 5:05 PM BCC Chambers, 315 W Main St Tavares, FL 32778 September 10, 2020 5:05 PM BCC Chambers, 315 W Main St Tavares, FL 32778						

YOUR FINAL TAX BILL MAY CONTAIN NON-AD VALOREM ASSESSMENTS WHICH MAY NOT BE REFLECTED ON THIS NOTICE SUCH AS ASSESSMENTS FOR ROADS, FIRE, GARBAGE, LIGHTING, DRAINAGE, WATER, SEWAGE, OR OTHER GOVERNMENTAL SERVICES AND FACILITIES WHICH MAY BE LEVIED BY YOUR COUNTY, CITY, SPECIAL DISTRICTS OR OTHER TAXING AUTHORITY.

NOTE: Non-ad valorem assessments are placed on this notice at the request of the respective local governing boards. Your tax collector will be including them on the November tax notice. For details on particular non-ad valorem assessments contact the levying local governing boards.

NOTE: Amounts shown on this form do not reflect early payment discounts you may have received or may be eligible to receive. (Discounts are a maximum of 4 percent of the amounts shown on this form).

	N	ON-AD VALOREN	M ASSESSMENTS			
LEVYING AUTHORITY		PURPOSE OF ASSESSMENT HEARING DATE, TIME, LOCATION, CONTACT			RATE	ASSESSMENT
Fruitland Park	Fire Rescue Non-Residential Units	Sept 10, 6:00 PM	506 W Berckman St (352)360-6727	17431.00	0.103	1795.39
TOTAL ASSESSM	ENTS				_	1795.39

EXPLANATION OF 'TAXING AUTHORITY TAX INFORMATION' SECTION

COLUMN 1 - "PRIOR TAXABLE VALUE"

This column shows the prior assessed value less all applicable exemptions used in the calculation of taxes for that specific taxing authority.

COLUMNS 2 & 3 - "YOUR FINAL TAX RATE AND TAXES LAST YEAR"

These columns show the tax rate and taxes that applied last year to your property. These amounts were based on budgets adopted last year and your property's previous taxable value.

COLUMN 4 - "CURRENT TAXABLE VALUE"

This column shows the current assessed value less all applicable exemptions used in the calculation of taxes for that specific taxing authority. Various taxable values in this column may indicate the impact of Limited Income Senior or the Additional Homestead Exemption. Current year taxable values are as of January 1, 2020.

COLUMNS 5 & 6 - "YOUR TAX RATE AND TAXES IF NO BUDGET CHANGE IS MADE"

These columns show what your tax rate and taxes will be IF EACH TAXING AUTHORITY MAKES NO CHANGE TO ITS PROPERTY TAX LEVY. These amounts are based on last year's budgets and your current assessment.

COLUMNS 7 & 8 - "YOUR TAX RATE AND TAXES IF PROPOSED BUDGET CHANGE IS MADE"

These columns show what your tax rate and taxes will be this year under the BUDGET ACTUALLY PROPOSED by each taxing authority. The proposal is NOT final and may be amended at the public hearings shown at the top of this notice. The difference between columns 6 and 8 is the tax change proposed by each local taxing authority and is NOT the result of higher assessments.

EXPLANATION OF 'PROPERTY APPRAISER VALUE INFORMATION' SECTION

MARKET (JUST) VALUE: The most probable sale price for a property in a competitive, open market involving a willing buyer and a willing seller.

ASSESSED VALUE: The value of your property after any "assessment reductions" have been applied. This value may also reflect an agricultural classification. If "assessment reductions" are applied or an agricultural classification is granted, the assessed value may be different for School versus Non-School taxing authorities and for the purpose of calculating tax levies.

ASSESSMENT REDUCTION: Properties can receive an assessment reduction for a number of reasons including the Save Our Homes Benefit and the 10% non-homestead property assessment limitation. Agricultural Classification is not an assessment reduction. It is an assessment determined per Florida Statute 193.461.

EXEMPTIONS: Any exemption that impacts your property is listed in this section along with its corresponding exemption value. Specific dollar or percentage reductions in assessed value may be applicable to a property based upon certain qualifications of the property owner. In some cases, an exemption's value may vary depending on the taxing authority. The tax impact of an exemption value may also vary for the same taxing authority, depending on the levy (i.e. operating millage vs. debt service millage).

*REAL ESTATE *
36540 VIA MARCIA
32 18 24 0001 000 01100
THE SOUTH 1/2 OF THE SOUTHEAST 1/4 OF TH E
NORTHEAST 1/4 OF SECTION 32 TOWNSHIP 1

... AK NUMBER 1284040

CAMP GENEVA PROPERTY CO LLC 36540 VIA MARCIA FRUITLAND PARK FL 34731-5343

րկիկիկիկների թարակիկին անկանին հետևության և անձահանին հետևության և հետև

2020

NOTICE OF PROPOSED
PROPERTY TAXES
AND
PROPOSED OR ADOPTED
NON-AD VALOREM ASSESSMENTS

DO NOT PAY THIS IS NOT A BILL

*SEE REVERSE SIDE FOR NON-AD VALOREM ASSESSMENTS AND EXPLANATIONS OF THE COLUMNS BELOW.

For more information concerning this notice, please visit our website at www.lcpafl.org.

	TAXING AUTHORITY TAX INFORMATION							
TAXING AUTHORITY 000F	PRIOR 2019 TAXABLE VALUE		INAL TAX RATE XES LAST YEAR 000F	CURRENT 2020 TAXABLE VALUE	TI IHIS YEAR I		YOUR TAX RATE AND TAXES THIS YEAR IF PROPOSED BUDGET CHANGE IS MADE	
	COLUMN 1	COLUMN 2 RATE	COLUMN 3 TAXES	COLUMN 4	COLUMN 5 RATE	COLUMN 6 TAXES	COLUMN 7 RATE	COLUMN 8 TAXES
Lake County BCC General Fund	859,119	5.0734	4,358.65	2,161,057	4.8002	10,373.51	5.0327	10,875.95
Lake County MSTU Ambulance	859,119	0.4629	397.69	2,161,057	0.4380	946.54	0.4629	1,000.35
Public Schools								
By State Law	865,663	3.8850	3,363.10	2,167,539	3.6600	7,933.19	3.7010	8,022.06
By Local Board	865,663	2.9980	2,595.26	2,167,539	2.8243	6,121.78	2.9980	6,498.28
City of Fruitland Park	859,119	3.9134	3,362.08	2,161,057	3.7760	8,160.15	3.9134	8,457.08
Water Management District								
St Johns Water Mgt Dist	859,119	0.2414	207.39	2,161,057	0.2287	494.23	0.2287	494.23
Voter Approved Debt Payments Lake County BCC	859,119	0.1100	94.50	2,161,057	0.1100	237.72	0.1100	237.72
	333,113	011100	000	_,,,,,,,,,	011100	202	000	202
Independent Special Districts								
Lake County Water Authority	859,119	0.3557	305.59	2,161,057	0.3368	727.84	0.3557	768.69
North Lake Hospital Dist	859,119	0.9500	816.16	2,161,057	0.8950	1,934.15	1.0000	2,161.06
TOTAL AD VALOR	TOTAL AD VALOREM PROPERTY TAXES					36,929.11		38,515.42

PROPERTY APPRAISER VALUE INFORMATION							
	MARKET VALUE	ASSESSED VALUE APPLIES TO SCHOOL MILLAGE	ASSESSED VALUE APPLIES TO NON-SCHOOL MILLAGE				
PRIOR YEAR 2019	865,663	865,663	859,119				
CURRENT YEAR 2020	2,167,539	2,167,539	2,161,057				

ASSESSMENT REDUCTIONS	APPLIES TO	PRIOR VALUE 2019	CURRENT VALUE 2020
SAVE OUR HOMES	ALL TAXES	0	0
NON-HOMESTEAD 10% CAP	NON-SCHOOL TAXES	6,544	6,482
AGRICULTURAL CLASSIFICATION	ALL TAXES	0	0
OTHER	ALL TAXES	0	0
EXEMPTIONS	APPLIES TO	PRIOR VALUE 2019	CURRENT VALUE 2020
FIRST HOMESTEAD	ALL TAXES	0	0
ADDITIONAL HOMESTEAD	NON-SCHOOL TAXES	0	0
LIMITED INCOME SENIOR	COUNTY TAXES	0	0
LIMITED INCOME SENIOR	CITY TAXES	0	0
OTHER	ALL TAXES	0	0

If you feel the market value of the property is inaccurate or does not reflect fair market value as of January 1, 2020 or if you are entitled to an exemption or classification that is not reflected, please contact the

Lake County Property Appraiser's Office at: 320 W. Main St., Suite A Tavares, FL 32778-3831 (352) 253-2150

If the Property Appraiser's Office is unable to resolve the matter as to the market value, classification, or an exemption, you may file a petition for adjustment with the Value Adjustment Board. Petition forms are available from the County Property Appraiser at www.lcpafl.org and must be filed on or before:

TAXING AUTHORITY HEARING INFORMATION				
TAXING AUTHORITY	PUBLIC F	HEARING DATE, LOCATION AND	TIME	
Lake County BCC General Fund Lake County MSTU Ambulance Public Schools City of Fruitland Park St Johns Water Mgt Dist Lake County BCC Lake County Water Authority North Lake Hospital Dist	September 15, 2020 5:05 PM BC September 14, 2020 5:05 PM BO September 10, 2020 6:00 PM Ci September 8, 2020 5:05 PM Vi September 15, 2020 5:05 PM BC September 9, 2020 5:05 PM BC	C Chambers, 315 W Main St C Chambers, 315 W Main St ard Rm, 201 W Burleigh Blvd ty Hall, 506 W Berckman St sit www.sjrwmd.com C Chambers, 315 W Main St C Chambers, 315 W Main St C Chambers, 315 W Main St	Tavares, FL 32778 Tavares, FL 32778 Tavares, FL 32778 Fruitland Park, FL (386)312-2332 Tavares, FL 32778 Tavares, FL 32778 Tavares, FL 32778	34731

YOUR FINAL TAX BILL MAY CONTAIN NON-AD VALOREM ASSESSMENTS WHICH MAY NOT BE REFLECTED ON THIS NOTICE SUCH AS ASSESSMENTS FOR ROADS, FIRE, GARBAGE, LIGHTING, DRAINAGE, WATER, SEWAGE, OR OTHER GOVERNMENTAL SERVICES AND FACILITIES WHICH MAY BE LEVIED BY YOUR COUNTY, CITY, SPECIAL DISTRICTS OR OTHER TAXING AUTHORITY.

NOTE: Non-ad valorem assessments are placed on this notice at the request of the respective local governing boards. Your tax collector will be including them on the November tax notice. For details on particular non-ad valorem assessments contact the levying local governing boards.

NOTE: Amounts shown on this form do not reflect early payment discounts you may have received or may be eligible to receive. (Discounts are a maximum of 4 percent of the amounts shown on this form).

	N	ON-AD VALOREN	M ASSESSMENTS			
LEVYING AUTHORITY	PURPOSE OF ASSESSMENT HEARING DATE, TIME, LOCATION, CONTACT		UNITS	RATE	ASSESSMENT	
Fruitland Park Fruitland Park	Fire Rescue Non-Residential Units Fire Rescue Residential Units	Sept 10, 6:00 PM Sept 10, 6:00 PM	506 W Berckman St (352)360-6727 506 W Berckman St (352)360-6727	57863.00 1.00	0.103 273.00	
TOTAL ASSESSM	ENTS				_	6232.89

EXPLANATION OF 'TAXING AUTHORITY TAX INFORMATION' SECTION

COLUMN 1 - "PRIOR TAXABLE VALUE"

This column shows the prior assessed value less all applicable exemptions used in the calculation of taxes for that specific taxing authority.

COLUMNS 2 & 3 - "YOUR FINAL TAX RATE AND TAXES LAST YEAR"

These columns show the tax rate and taxes that applied last year to your property. These amounts were based on budgets adopted last year and your property's previous taxable value.

COLUMN 4 - "CURRENT TAXABLE VALUE"

This column shows the current assessed value less all applicable exemptions used in the calculation of taxes for that specific taxing authority. Various taxable values in this column may indicate the impact of Limited Income Senior or the Additional Homestead Exemption. Current year taxable values are as of January 1, 2020.

COLUMNS 5 & 6 - "YOUR TAX RATE AND TAXES IF NO BUDGET CHANGE IS MADE"

These columns show what your tax rate and taxes will be IF EACH TAXING AUTHORITY MAKES NO CHANGE TO ITS PROPERTY TAX LEVY. These amounts are based on last year's budgets and your current assessment.

COLUMNS 7 & 8 - "YOUR TAX RATE AND TAXES IF PROPOSED BUDGET CHANGE IS MADE"

These columns show what your tax rate and taxes will be this year under the BUDGET ACTUALLY PROPOSED by each taxing authority. The proposal is NOT final and may be amended at the public hearings shown at the top of this notice. The difference between columns 6 and 8 is the tax change proposed by each local taxing authority and is NOT the result of higher assessments.

EXPLANATION OF 'PROPERTY APPRAISER VALUE INFORMATION' SECTION

MARKET (JUST) VALUE: The most probable sale price for a property in a competitive, open market involving a willing buyer and a willing seller.

ASSESSED VALUE: The value of your property after any "assessment reductions" have been applied. This value may also reflect an agricultural classification. If "assessment reductions" are applied or an agricultural classification is granted, the assessed value may be different for School versus Non-School taxing authorities and for the purpose of calculating tax levies.

ASSESSMENT REDUCTION: Properties can receive an assessment reduction for a number of reasons including the Save Our Homes Benefit and the 10% non-homestead property assessment limitation. Agricultural Classification is not an assessment reduction. It is an assessment determined per Florida Statute 193.461.

EXEMPTIONS: Any exemption that impacts your property is listed in this section along with its corresponding exemption value. Specific dollar or percentage reductions in assessed value may be applicable to a property based upon certain qualifications of the property owner. In some cases, an exemption's value may vary depending on the taxing authority. The tax impact of an exemption value may also vary for the same taxing authority, depending on the levy (i.e. operating millage vs. debt service millage).

*REAL ESTATE *
2408 US HIGHWAY 441
33 18 24 0004 000 05000
FROM INTERSECTION OF W'LY LINE OF R/W OF US 441
WITH S LINE OF SECTION 33 RUN N'

WITH S LINE OF SECTION 33 RUN N'

AK NUMBER 1284708

HOME-ART CORPORATION

PO BOX 637

FRUITLAND PARK FL 34731-0637

2020

NOTICE OF PROPOSED
PROPERTY TAXES
AND
PROPOSED OR ADOPTED
NON-AD VALOREM ASSESSMENTS

DO NOT PAY THIS IS NOT A BILL

*SEE REVERSE SIDE FOR NON-AD VALOREM ASSESSMENTS AND EXPLANATIONS OF THE COLUMNS BELOW.

For more information concerning this notice, please visit our website at www.lcpafl.org.

		ΚΑΤ	(ING AUTHOR	ITY TAX INFO	RMATION	I		
TAXING AUTHORITY 000F	PRIOR 2019 TAXABLE VALUE		INAL TAX RATE XES LAST YEAR 000F	CURRENT 2020 TAXABLE VALUE	TI IF N	RATE AND TAXES HIS YEAR O BUDGET IGE IS MADE	TI IF PROP	RATE AND TAXES HIS YEAR OSED BUDGET IGE IS MADE
	COLUMN 1	COLUMN 2 RATE	COLUMN 3 TAXES	COLUMN 4	COLUMN 5 RATE	COLUMN 6 TAXES	COLUMN 7 RATE	COLUMN 8 TAXES
Lake County BCC General Fund Lake County MSTU Ambulance	487,177 487,177	5.0734 0.4629	2,471.64 225.51	535,895 535,895	4.8002 0.4380	2,572.40 234.72	5.0327 0.4629	2,697.00 248.07
Public Schools By State Law By Local Board	495,538 495,538	3.8850 2.9980	1,925.17 1,485.62	550,402 550,402	3.6600 2.8243	2,014.47 1,554.50	3.7010 2.9980	2,037.04 1,650.11
City of Fruitland Park	487,177	3.9134	1,906.52	535,895	3.7760	2,023.54	3.9134	2,097.17
Water Management District St Johns Water Mgt Dist	487,177	0.2414	117.60	535,895	0.2287	122.56	0.2287	122.56
Voter Approved Debt Payments Lake County BCC	487,177	0.1100	53.59	535,895	0.1100	58.95	0.1100	58.95
Independent Special Districts Lake County Water Authority North Lake Hospital Dist	487,177 487,177	0.3557 0.9500	173.29 462.82	535,895 535,895	0.3368 0.8950	180.49 479.63	0.3557 1.0000	190.62 535.90
TOTAL AD VALOR	EM PROPERT	Y TAXES	8,821.76			9,241.26		9,637.42

PROPERTY APPRAISER VALUE INFORMATION				
	MARKET VALUE	ASSESSED VALUE APPLIES TO SCHOOL MILLAGE	ASSESSED VALUE APPLIES TO NON-SCHOOL MILLAGE	
PRIOR YEAR 2019	495,538	495,538	487,177	
CURRENT YEAR 2020	550,402	550,402	535,895	

ASSESSMENT REDUCTIONS	APPLIES TO	PRIOR VALUE 2019	CURRENT VALUE 2020
SAVE OUR HOMES	ALL TAXES	0	0
NON-HOMESTEAD 10% CAP	NON-SCHOOL TAXES	8,361	14,507
AGRICULTURAL CLASSIFICATION	ALL TAXES	0	0
OTHER	ALL TAXES	0	0
EXEMPTIONS	APPLIES TO	PRIOR VALUE 2019	CURRENT VALUE 2020
FIRST HOMESTEAD	ALL TAXES	0	0
ADDITIONAL HOMESTEAD	NON-SCHOOL TAXES	0	0
LIMITED INCOME SENIOR	COUNTY TAXES	0	0
LIMITED INCOME SENIOR	CITY TAXES	0	0
OTHER	ALL TAXES	0	0

If you feel the market value of the property is inaccurate or does not reflect fair market value as of January 1, 2020 or if you are entitled to an exemption or classification that is not reflected, please contact the

Lake County Property Appraiser's Office at: 320 W. Main St., Suite A Tavares, FL 32778-3831 (352) 253-2150

If the Property Appraiser's Office is unable to resolve the matter as to the market value, classification, or an exemption, you may file a petition for adjustment with the Value Adjustment Board. Petition forms are available from the County Property Appraiser at www.lcpafl.org and must be filed on or before:

TAXING AUTHORITY HEARING INFORMATION				
TAXING AUTHORITY	PUBLIC HEARING DATE, LOCATION AND TIME			
Lake County BCC General Fund Lake County MSTU Ambulance Public Schools City of Fruitland Park St Johns Water Mgt Dist Lake County BCC Lake County Water Authority North Lake Hospital Dist	September 15, 2020 5:05 PM BCC Chambers, 315 W Main St Tavares, FL 32778 September 15, 2020 5:05 PM BCC Chambers, 315 W Main St Tavares, FL 32778 September 14, 2020 5:05 PM Board Rm, 201 W Burleigh Blvd Tavares, FL 32778 September 10, 2020 6:00 PM City Hall, 506 W Berckman St Fruitland Park, FL 34731 September 8, 2020 5:05 PM Visit www.sjrwmd.com (386)312-2332 September 9, 2020 5:05 PM BCC Chambers, 315 W Main St Tavares, FL 32778 September 10, 2020 5:05 PM BCC Chambers, 315 W Main St Tavares, FL 32778 September 10, 2020 5:05 PM BCC Chambers, 315 W Main St Tavares, FL 32778 September 10, 2020 5:05 PM BCC Chambers, 315 W Main St Tavares, FL 32778			

YOUR FINAL TAX BILL MAY CONTAIN NON-AD VALOREM ASSESSMENTS WHICH MAY NOT BE REFLECTED ON THIS NOTICE SUCH AS ASSESSMENTS FOR ROADS, FIRE, GARBAGE, LIGHTING, DRAINAGE, WATER, SEWAGE, OR OTHER GOVERNMENTAL SERVICES AND FACILITIES WHICH MAY BE LEVIED BY YOUR COUNTY, CITY, SPECIAL DISTRICTS OR OTHER TAXING AUTHORITY.

NOTE: Non-ad valorem assessments are placed on this notice at the request of the respective local governing boards. Your tax collector will be including them on the November tax notice. For details on particular non-ad valorem assessments contact the levying local governing boards.

NOTE: Amounts shown on this form do not reflect early payment discounts you may have received or may be eligible to receive. (Discounts are a maximum of 4 percent of the amounts shown on this form).

	N	ON-AD VALOREN	M ASSESSMENTS			
LEVYING AUTHORITY		PURPOSE OF ASSESSMENT HEARING DATE, TIME, LOCATION, CONTACT		UNITS	RATE	ASSESSMENT
Fruitland Park	Fire Rescue Non-Residential Units	Sept 10, 6:00 PM	506 W Berckman St (352)360-6727	12790.00	0.103	1317.37
TOTAL ASSESSM	IENTS				_	1317.37

EXPLANATION OF 'TAXING AUTHORITY TAX INFORMATION' SECTION

COLUMN 1 - "PRIOR TAXABLE VALUE"

This column shows the prior assessed value less all applicable exemptions used in the calculation of taxes for that specific taxing authority.

COLUMNS 2 & 3 - "YOUR FINAL TAX RATE AND TAXES LAST YEAR"

These columns show the tax rate and taxes that applied last year to your property. These amounts were based on budgets adopted last year and your property's previous taxable value.

COLUMN 4 - "CURRENT TAXABLE VALUE"

This column shows the current assessed value less all applicable exemptions used in the calculation of taxes for that specific taxing authority. Various taxable values in this column may indicate the impact of Limited Income Senior or the Additional Homestead Exemption. Current year taxable values are as of January 1, 2020.

COLUMNS 5 & 6 - "YOUR TAX RATE AND TAXES IF NO BUDGET CHANGE IS MADE"

These columns show what your tax rate and taxes will be IF EACH TAXING AUTHORITY MAKES NO CHANGE TO ITS PROPERTY TAX LEVY. These amounts are based on last year's budgets and your current assessment.

COLUMNS 7 & 8 - "YOUR TAX RATE AND TAXES IF PROPOSED BUDGET CHANGE IS MADE"

These columns show what your tax rate and taxes will be this year under the BUDGET ACTUALLY PROPOSED by each taxing authority. The proposal is NOT final and may be amended at the public hearings shown at the top of this notice. The difference between columns 6 and 8 is the tax change proposed by each local taxing authority and is NOT the result of higher assessments.

EXPLANATION OF 'PROPERTY APPRAISER VALUE INFORMATION' SECTION

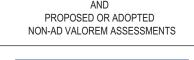
MARKET (JUST) VALUE: The most probable sale price for a property in a competitive, open market involving a willing buyer and a willing seller.

ASSESSED VALUE: The value of your property after any "assessment reductions" have been applied. This value may also reflect an agricultural classification. If "assessment reductions" are applied or an agricultural classification is granted, the assessed value may be different for School versus Non-School taxing authorities and for the purpose of calculating tax levies.

ASSESSMENT REDUCTION: Properties can receive an assessment reduction for a number of reasons including the Save Our Homes Benefit and the 10% non-homestead property assessment limitation. Agricultural Classification is not an assessment reduction. It is an assessment determined per Florida Statute 193.461.

EXEMPTIONS: Any exemption that impacts your property is listed in this section along with its corresponding exemption value. Specific dollar or percentage reductions in assessed value may be applicable to a property based upon certain qualifications of the property owner. In some cases, an exemption's value may vary depending on the taxing authority. The tax impact of an exemption value may also vary for the same taxing authority, depending on the levy (i.e. operating millage vs. debt service millage).

*REAL ESTATE *
2394 US HIGHWAY 441/27
33 18 24 0004 000 05005
FROM THE INTERSECTION OF W'LY R/W US 441 WITH S
LINE OF SEC 33 RUN N'LY ALONG R/



2020

NOTICE OF PROPOSED

PROPERTY TAXES

DO NOT PAY THIS IS NOT A BILL

*SEE REVERSE SIDE FOR NON-AD VALOREM ASSESSMENTS AND EXPLANATIONS OF THE COLUMNS BELOW.

For more information concerning this notice, please visit our website at www.lcpafl.org.



AK NUMBER 2853174
MINI STORAGE OF LEESBURG
2394 US HIGHWAY 441/27
FRUITLAND PARK FL 34731-2125

վոփվիուկուցվՍԱլիդկիիիլՍԱՄԱրդիիլիլիյության

	TAXING AUTHORITY TAX INFORMATION							
TAXING AUTHORITY 00F1	PRIOR 2019 TAXABLE VALUE		NAL TAX RATE XES LAST YEAR 00F1	CURRENT 2020 TAXABLE VALUE	TH IF N	RATE AND TAXES IIS YEAR O BUDGET GE IS MADE	IF PROP	RATE AND TAXES HIS YEAR OSED BUDGET IGE IS MADE
	COLUMN 1	COLUMN 2 RATE	COLUMN 3 TAXES	COLUMN 4	COLUMN 5 RATE	COLUMN 6 TAXES	COLUMN 7 RATE	COLUMN 8 TAXES
Lake County BCC General Fund	762,307	5.0734	3,867.49	838,538	4.8002	4,025.15	5.0327	4,220.11
Lake County MSTU Ambulance	762,307	0.4629	352.87	838,538	0.4380	367.28	0.4629	388.16
Public Schools								
By State Law	828,338	3.8850	3,218.09	937,808	3.6600	3,432.38	3.7010	3,470.83
By Local Board	828,338	2.9980	2,483.36	937,808	2.8243	2,648.65	2.9980	2,811.55
City of Fruitland Park	762,307	3.9134	2,983.21	838,538	3.7760	3,166.32	3.9134	3,281.53
Water Management District	700 007	0.0444	404.00	000 500	0.0007	101 77	0.0007	404.77
St Johns Water Mgt Dist	762,307	0.2414	184.02	838,538	0.2287	191.77	0.2287	191.77
Voter Approved Debt Payments								
Lake County BCC	762,307	0.1100	83.85	838,538	0.1100	92.24	0.1100	92.24
Independent Special Districts								
Lake County Water Authority	762,307	0.3557	271.15	838,538	0.3368	282.42	0.3557	298.27
North Lake Hospital Dist	762,307	0.9500	724.19	838,538	0.8950	750.49	1.0000	838.54
TOTAL AD VALOR	EM PROPERT	Y TAXES	14,168.23			14,956.70		15,593.00

PROPERTY APPRAISER VALUE INFORMATION				
	MARKET VALUE	ASSESSED VALUE APPLIES TO SCHOOL MILLAGE	ASSESSED VALUE APPLIES TO NON-SCHOOL MILLAGE	
PRIOR YEAR 2019	828,338	828,338	762,307	
CURRENT YEAR 2020	937,808	937,808	838,538	

ASSESSMENT REDUCTIONS	APPLIES TO	PRIOR VALUE 2019	CURRENT VALUE 2020
SAVE OUR HOMES	ALL TAXES	0	0
NON-HOMESTEAD 10% CAP	NON-SCHOOL TAXES	66,031	99,270
AGRICULTURAL CLASSIFICATION	ALL TAXES	0	0
OTHER	ALL TAXES	0	0
EXEMPTIONS	APPLIES TO	PRIOR VALUE 2019	CURRENT VALUE 2020
FIRST HOMESTEAD	ALL TAXES	0	0
ADDITIONAL HOMESTEAD	NON-SCHOOL TAXES	0	0
LIMITED INCOME SENIOR	COUNTY TAXES	0	0
LIMITED INCOME SENIOR	CITY TAXES	0	0
OTHER	ALL TAXES	0	0

If you feel the market value of the property is inaccurate or does not reflect fair market value as of January 1, 2020 or if you are entitled to an exemption or classification that is not reflected, please contact the

Lake County Property Appraiser's Office at: 320 W. Main St., Suite A Tavares, FL 32778-3831 (352) 253-2150

If the Property Appraiser's Office is unable to resolve the matter as to the market value, classification, or an exemption, you may file a petition for adjustment with the Value Adjustment Board. Petition forms are available from the County Property Appraiser at www.lcpafl.org and must be filed on or before:

TAXING AUTHORITY HEARING INFORMATION				
TAXING AUTHORITY	PUBLIC HEARING DATE, LOCATIO	ON AND TIME		
Lake County BCC General Fund Lake County MSTU Ambulance Public Schools City of Fruitland Park St Johns Water Mgt Dist Lake County BCC Lake County Water Authority North Lake Hospital Dist	September 15, 2020 5:05 PM BCC Chambers, 315 W Mair September 14, 2020 5:05 PM Board Rm, 201 W Burleigh September 10, 2020 6:00 PM September 8, 2020 5:05 PM September 15, 2020 5:05 PM September 9, 2020 5:05 PM September 9, 2020 5:05 PM BCC Chambers, 315 W Mair September 10, 2020 5:30 PM BCC Chambers, 315 W Mair BCC Cham	n St Tavares, FL 32778 h Blvd Tavares, FL 32778 an St Fruitland Park, FL 34731 (386)312-2332 n St Tavares, FL 32778 n St Tavares, FL 32778		

YOUR FINAL TAX BILL MAY CONTAIN NON-AD VALOREM ASSESSMENTS WHICH MAY NOT BE REFLECTED ON THIS NOTICE SUCH AS ASSESSMENTS FOR ROADS, FIRE, GARBAGE, LIGHTING, DRAINAGE, WATER, SEWAGE, OR OTHER GOVERNMENTAL SERVICES AND FACILITIES WHICH MAY BE LEVIED BY YOUR COUNTY, CITY, SPECIAL DISTRICTS OR OTHER TAXING AUTHORITY.

NOTE: Non-ad valorem assessments are placed on this notice at the request of the respective local governing boards. Your tax collector will be including them on the November tax notice. For details on particular non-ad valorem assessments contact the levying local governing boards.

NOTE: Amounts shown on this form do not reflect early payment discounts you may have received or may be eligible to receive. (Discounts are a maximum of 4 percent of the amounts shown on this form).

NON-AD VALOREM ASSESSMENTS							
LEVYING AUTHORITY	PURPOSE OF ASSESSMENT HEARING DATE, TIME, LOCATION, CONTACT			UNITS	RATE	ASSESSMENT	
Fruitland Park	Fire Rescue Non-Residential Units	Sept 10, 6:00 PM	506 W Berckman St (352)360-6727	30620.00	0.103	3153.86	
TOTAL ASSESSMENTS						3153.86	

EXPLANATION OF 'TAXING AUTHORITY TAX INFORMATION' SECTION

COLUMN 1 - "PRIOR TAXABLE VALUE"

This column shows the prior assessed value less all applicable exemptions used in the calculation of taxes for that specific taxing authority.

COLUMNS 2 & 3 - "YOUR FINAL TAX RATE AND TAXES LAST YEAR"

These columns show the tax rate and taxes that applied last year to your property. These amounts were based on budgets adopted last year and your property's previous taxable value.

COLUMN 4 - "CURRENT TAXABLE VALUE"

This column shows the current assessed value less all applicable exemptions used in the calculation of taxes for that specific taxing authority. Various taxable values in this column may indicate the impact of Limited Income Senior or the Additional Homestead Exemption. Current year taxable values are as of January 1, 2020.

COLUMNS 5 & 6 - "YOUR TAX RATE AND TAXES IF NO BUDGET CHANGE IS MADE"

These columns show what your tax rate and taxes will be IF EACH TAXING AUTHORITY MAKES NO CHANGE TO ITS PROPERTY TAX LEVY. These amounts are based on last year's budgets and your current assessment.

COLUMNS 7 & 8 - "YOUR TAX RATE AND TAXES IF PROPOSED BUDGET CHANGE IS MADE"

These columns show what your tax rate and taxes will be this year under the BUDGET ACTUALLY PROPOSED by each taxing authority. The proposal is NOT final and may be amended at the public hearings shown at the top of this notice. The difference between columns 6 and 8 is the tax change proposed by each local taxing authority and is NOT the result of higher assessments.

EXPLANATION OF 'PROPERTY APPRAISER VALUE INFORMATION' SECTION

MARKET (JUST) VALUE: The most probable sale price for a property in a competitive, open market involving a willing buyer and a willing seller.

ASSESSED VALUE: The value of your property after any "assessment reductions" have been applied. This value may also reflect an agricultural classification. If "assessment reductions" are applied or an agricultural classification is granted, the assessed value may be different for School versus Non-School taxing authorities and for the purpose of calculating tax levies.

ASSESSMENT REDUCTION: Properties can receive an assessment reduction for a number of reasons including the Save Our Homes Benefit and the 10% non-homestead property assessment limitation. Agricultural Classification is not an assessment reduction. It is an assessment determined per Florida Statute 193.461.

EXEMPTIONS: Any exemption that impacts your property is listed in this section along with its corresponding exemption value. Specific dollar or percentage reductions in assessed value may be applicable to a property based upon certain qualifications of the property owner. In some cases, an exemption's value may vary depending on the taxing authority. The tax impact of an exemption value may also vary for the same taxing authority, depending on the levy (i.e. operating millage vs. debt service millage).

*REAL ESTATE * 2394 US HIGHWAY 441 33 18 24 0004 000 08900 FROM INTERSECTION OF N LINE OF S 1/2 OF SE 1/4 WITH E'LY R/W OF ACL RR, RUN N 89



AK NUMBER 2932376
MINI-STORAGE OF LEESBURG

2394 US HIGHWAY 441/27 FRUITLAND PARK FL 34731-2125

<u>իլիՈւթգիրՈւՈրՈվիրդիՈւնիՈւսեվՈրիիրՈւիսՈրսՈր</u>

2020

NOTICE OF PROPOSED
PROPERTY TAXES
AND
PROPOSED OR ADOPTED
NON-AD VALOREM ASSESSMENTS

DO NOT PAY THIS IS NOT A BILL

*SEE REVERSE SIDE FOR NON-AD VALOREM ASSESSMENTS AND EXPLANATIONS OF THE COLUMNS BELOW.

For more information concerning this notice, please visit our website at www.lcpafl.org.

TAXING AUTHORITY TAX INFORMATION									
TAXING AUTHORITY 00F1	PRIOR 2019 TAXABLE VALUE	YOUR FINAL TAX RATE AND TAXES LAST YEAR 00F1		CURRENT 2020 YOUR TAX RATE AND TAXE THIS YEAR IF NO BUDGET CHANGE IS MADE		HIS YEAR O BUDGET	YOUR TAX RATE AND TAXES THIS YEAR IF PROPOSED BUDGET CHANGE IS MADE		
	COLUMN 1	COLUMN 2 RATE	COLUMN 3 TAXES	COLUMN 4	COLUMN 5 RATE	COLUMN 6 TAXES	COLUMN 7 RATE	COLUMN 8 TAXES	
Lake County BCC General Fund Lake County MSTU Ambulance	385,377 385,377	5.0734 0.4629	1,955.17 178.39	423,915 423,915	4.8002 0.4380	2,034.88 185.67	5.0327 0.4629	2,133.44 196.23	
Public Schools									
By State Law By Local Board	435,636 435,636	3.8850 2.9980	1,692.45 1,306.04	503,398 503,398	3.6600 2.8243	1,842.44 1,421.75	3.7010 2.9980	1,863.08 1,509.19	
City of Fruitland Park	385,377	3.9134	1,508.13	423,915	3.7760	1,600.70	3.9134	1,658.95	
Water Management District St Johns Water Mgt Dist	385,377	0.2414	93.03	423,915	0.2287	96.95	0.2287	96.95	
Voter Approved Debt Payments Lake County BCC	385,377	0.1100	42.39	423,915	0.1100	46.63	0.1100	46.63	
Independent Special Districts Lake County Water Authority North Lake Hospital Dist	385,377 385,377	0.3557 0.9500	137.08 366.11	423,915 423,915	0.3368 0.8950	142.77 379.40	0.3557 1.0000	150.79 423.92	
TOTAL AD VALOREM PROPERTY TAXES		7,278.79			7,751.19		8,079.18		

PROPERTY APPRAISER VALUE INFORMATION						
	MARKET VALUE	ASSESSED VALUE APPLIES TO SCHOOL MILLAGE	ASSESSED VALUE APPLIES TO NON-SCHOOL MILLAGE			
PRIOR YEAR 2019	435,636	435,636	385,377			
CURRENT YEAR 2020	503,398	503,398	423,915			

ASSESSMENT REDUCTIONS	APPLIES TO	PRIOR VALUE 2019	CURRENT VALUE 2020
SAVE OUR HOMES	ALL TAXES	0	0
NON-HOMESTEAD 10% CAP	NON-SCHOOL TAXES	50,259	79,483
AGRICULTURAL CLASSIFICATION	ALL TAXES	0	0
OTHER	ALL TAXES	0	0
EXEMPTIONS	APPLIES TO	PRIOR VALUE 2019	CURRENT VALUE 2020
FIRST HOMESTEAD	ALL TAXES	0	0
ADDITIONAL HOMESTEAD	NON-SCHOOL TAXES	0	0
LIMITED INCOME SENIOR	COUNTY TAXES	0	0
LIMITED INCOME SENIOR	CITY TAXES	0	0
OTHER	ALL TAXES	0	0

If you feel the market value of the property is inaccurate or does not reflect fair market value as of January 1, 2020 or if you are entitled to an exemption or classification that is not reflected, please contact the

Lake County Property Appraiser's Office at: 320 W. Main St., Suite A Tavares, FL 32778-3831 (352) 253-2150

If the Property Appraiser's Office is unable to resolve the matter as to the market value, classification, or an exemption, you may file a petition for adjustment with the Value Adjustment Board. Petition forms are available from the County Property Appraiser at www.lcpafl.org and must be filed on or before:

TAXING AUTHORITY HEARING INFORMATION						
TAXING AUTHORITY	PUBLIC HEARING DATE, LOCATION AND TIME					
Lake County BCC General Fund Lake County MSTU Ambulance Public Schools City of Fruitland Park St Johns Water Mgt Dist Lake County BCC Lake County Water Authority North Lake Hospital Dist	September 15, 2020 5:05 PM BCC Chambers, 315 W Main St Tavares, FL 32778 September 15, 2020 5:05 PM BCC Chambers, 315 W Main St Tavares, FL 32778 September 14, 2020 5:05 PM Board Rm, 201 W Burleigh Blvd Tavares, FL 32778 September 10, 2020 6:00 PM City Hall, 506 W Berckman St Fruitland Park, FL 34731 September 8, 2020 5:05 PM Visit www.sjrwmd.com (386)312-2332 September 9, 2020 5:05 PM BCC Chambers, 315 W Main St Tavares, FL 32778 September 10, 2020 5:05 PM BCC Chambers, 315 W Main St Tavares, FL 32778 September 10, 2020 5:05 PM BCC Chambers, 315 W Main St Tavares, FL 32778 September 10, 2020 5:05 PM BCC Chambers, 315 W Main St Tavares, FL 32778					

YOUR FINAL TAX BILL MAY CONTAIN NON-AD VALOREM ASSESSMENTS WHICH MAY NOT BE REFLECTED ON THIS NOTICE SUCH AS ASSESSMENTS FOR ROADS, FIRE, GARBAGE, LIGHTING, DRAINAGE, WATER, SEWAGE, OR OTHER GOVERNMENTAL SERVICES AND FACILITIES WHICH MAY BE LEVIED BY YOUR COUNTY, CITY, SPECIAL DISTRICTS OR OTHER TAXING AUTHORITY.

NOTE: Non-ad valorem assessments are placed on this notice at the request of the respective local governing boards. Your tax collector will be including them on the November tax notice. For details on particular non-ad valorem assessments contact the levying local governing boards.

NOTE: Amounts shown on this form do not reflect early payment discounts you may have received or may be eligible to receive. (Discounts are a maximum of 4 percent of the amounts shown on this form).

NON-AD VALOREM ASSESSMENTS							
LEVYING AUTHORITY	PURPOSE OF ASSESSMENT HEARING DATE, TIME, LOCATION, CONTACT			UNITS	RATE	ASSESSMENT	
Fruitland Park	Fire Rescue Non-Residential Units	Sept 10, 6:00 PM	506 W Berckman St (352)360-6727	16200.00	0.103	1668.60	
TOTAL ASSESSMENTS					1668.60		

EXPLANATION OF 'TAXING AUTHORITY TAX INFORMATION' SECTION

COLUMN 1 - "PRIOR TAXABLE VALUE"

This column shows the prior assessed value less all applicable exemptions used in the calculation of taxes for that specific taxing authority.

COLUMNS 2 & 3 - "YOUR FINAL TAX RATE AND TAXES LAST YEAR"

These columns show the tax rate and taxes that applied last year to your property. These amounts were based on budgets adopted last year and your property's previous taxable value.

COLUMN 4 - "CURRENT TAXABLE VALUE"

This column shows the current assessed value less all applicable exemptions used in the calculation of taxes for that specific taxing authority. Various taxable values in this column may indicate the impact of Limited Income Senior or the Additional Homestead Exemption. Current year taxable values are as of January 1, 2020.

COLUMNS 5 & 6 - "YOUR TAX RATE AND TAXES IF NO BUDGET CHANGE IS MADE"

These columns show what your tax rate and taxes will be IF EACH TAXING AUTHORITY MAKES NO CHANGE TO ITS PROPERTY TAX LEVY. These amounts are based on last year's budgets and your current assessment.

COLUMNS 7 & 8 - "YOUR TAX RATE AND TAXES IF PROPOSED BUDGET CHANGE IS MADE"

These columns show what your tax rate and taxes will be this year under the BUDGET ACTUALLY PROPOSED by each taxing authority. The proposal is NOT final and may be amended at the public hearings shown at the top of this notice. The difference between columns 6 and 8 is the tax change proposed by each local taxing authority and is NOT the result of higher assessments.

EXPLANATION OF 'PROPERTY APPRAISER VALUE INFORMATION' SECTION

MARKET (JUST) VALUE: The most probable sale price for a property in a competitive, open market involving a willing buyer and a willing seller.

ASSESSED VALUE: The value of your property after any "assessment reductions" have been applied. This value may also reflect an agricultural classification. If "assessment reductions" are applied or an agricultural classification is granted, the assessed value may be different for School versus Non-School taxing authorities and for the purpose of calculating tax levies.

ASSESSMENT REDUCTION: Properties can receive an assessment reduction for a number of reasons including the Save Our Homes Benefit and the 10% non-homestead property assessment limitation. Agricultural Classification is not an assessment reduction. It is an assessment determined per Florida Statute 193.461.

EXEMPTIONS: Any exemption that impacts your property is listed in this section along with its corresponding exemption value. Specific dollar or percentage reductions in assessed value may be applicable to a property based upon certain qualifications of the property owner. In some cases, an exemption's value may vary depending on the taxing authority. The tax impact of an exemption value may also vary for the same taxing authority, depending on the levy (i.e. operating millage vs. debt service millage).

*REAL ESTATE *
3010 AMERICAN LN
34 18 24 0003 000 02300
S 1/4 OF NW 1/4 OF SW 1/4 ORB 990 PG 13 40 ORB 1131 PG
1119 ORB 1631 PG 1498 ORB



AND
PROPOSED OR ADOPTED
NON-AD VALOREM ASSESSMENTS

DO NOT PAY THIS IS NOT A BILL

*SEE REVERSE SIDE FOR NON-AD VALOREM ASSESSMENTS AND EXPLANATIONS OF THE COLUMNS BELOW.

For more information concerning this notice, please visit our website at www.lcpafl.org.



AK NUMBER 1285151
SCHELL CHARLES A TRUSTEE
2363 US HIGHWAY 441/27
FRUITLAND PARK FL 34731-2137

րժրդգկնում||իժՄիիՄիիՄիիՄիիՄիիՄիի

		KAT	ING AUTHOR	ITY TAX INFO	RMATION			
TAXING AUTHORITY 00F1	PRIOR 2019 TAXABLE VALUE		NAL TAX RATE KES LAST YEAR 00F1	CURRENT 2020 TAXABLE VALUE	TH IF No	RATE AND TAXES IIS YEAR O BUDGET GE IS MADE	IF PROP	RATE AND TAXES HIS YEAR OSED BUDGET IGE IS MADE
	COLUMN 1	COLUMN 2 RATE	COLUMN 3 TAXES	COLUMN 4	COLUMN 5 RATE	COLUMN 6 TAXES	COLUMN 7 RATE	COLUMN 8 TAXES
Lake County BCC General Fund	414,575	5.0734	2,103.30	455,113	4.8002	2,184.63	5.0327	2,290.45
Lake County MSTU Ambulance	414,575	0.4629	191.91	455,113	0.4380	199.34	0.4629	210.67
Public Schools								
By State Law	414,575	3.8850	1.610.62	455,113	3.6600	1,665.71	3.7010	1,684.37
By Local Board	414,575	2.9980	1,242.90	455,113	2.8243	1,285.38	2.9980	1,364.43
City of Fruitland Park	414,575	3.9134	1,622.40	455,113	3.7760	1,718.51	3.9134	1,781.04
Water Management District								
St Johns Water Mgt Dist	414,575	0.2414	100.08	455,113	0.2287	104.08	0.2287	104.08
Voter Approved Debt Payments								
Lake County BCC	414,575	0.1100	45.60	455,113	0.1100	50.06	0.1100	50.06
Independent Special Districts								
Lake County Water Authority	414,575	0.3557	147.46	455,113	0.3368	153.28	0.3557	161.88
North Lake Hospital Dist	414,575	0.9500	393.85	455,113	0.8950	407.33	1.0000	455.11
TOTAL AD VALOR	EM PROPERT	Y TAXES	7,458.12			7,768.32		8,102.09

PROPERTY APPRAISER VALUE INFORMATION								
	MARKET ASSESSED VALUE ASSESSED VALUE VALUE APPLIES TO SCHOOL MILLAGE APPLIES TO NON-SCHOOL MILLAGE							
PRIOR YEAR 2019	414,575	414,575	414,575					
CURRENT YEAR 2020	455,113	455,113	455,113					

ASSESSMENT REDUCTIONS	APPLIES TO	PRIOR VALUE 2019	CURRENT VALUE 2020
SAVE OUR HOMES	ALL TAXES	0	0
NON-HOMESTEAD 10% CAP	NON-SCHOOL TAXES	0	0
AGRICULTURAL CLASSIFICATION	ALL TAXES	0	0
OTHER	ALL TAXES	0	0
EXEMPTIONS	APPLIES TO	PRIOR VALUE 2019	CURRENT VALUE 2020
FIRST HOMESTEAD	ALL TAXES	0	0
ADDITIONAL HOMESTEAD	NON-SCHOOL TAXES	0	0
LIMITED INCOME SENIOR	COUNTY TAXES	0	0
LIMITED INCOME SENIOR	CITY TAXES	0	0
	i	0	

If you feel the market value of the property is inaccurate or does not reflect fair market value as of January 1, 2020 or if you are entitled to an exemption or classification that is not reflected, please contact the

Lake County Property Appraiser's Office at: 320 W. Main St., Suite A Tavares, FL 32778-3831 (352) 253-2150

If the Property Appraiser's Office is unable to resolve the matter as to the market value, classification, or an exemption, you may file a petition for adjustment with the Value Adjustment Board. Petition forms are available from the County Property Appraiser at www.lcpafl.org and must be filed on or before:

	TAXING AUTHORITY HEARING INFORMATION							
TAXING AUTHORITY	PUBLIC HEARING DATE, LOCATION AND TIME							
Lake County BCC General Fund Lake County MSTU Ambulance Public Schools City of Fruitland Park St Johns Water Mgt Dist Lake County BCC Lake County Water Authority North Lake Hospital Dist	September 15, 2020 5:05 PM BC September 14, 2020 5:05 PM BO September 10, 2020 6:00 PM Ci September 8, 2020 5:05 PM Vi September 15, 2020 5:05 PM BC September 9, 2020 5:05 PM BC	C Chambers, 315 W Main St C Chambers, 315 W Main St ard Rm, 201 W Burleigh Blvd ty Hall, 506 W Berckman St sit www.sjrwmd.com C Chambers, 315 W Main St C Chambers, 315 W Main St C Chambers, 315 W Main St	Tavares, FL 32778 Tavares, FL 32778 Tavares, FL 32778 Fruitland Park, FL (386)312-2332 Tavares, FL 32778 Tavares, FL 32778 Tavares, FL 32778	34731				

YOUR FINAL TAX BILL MAY CONTAIN NON-AD VALOREM ASSESSMENTS WHICH MAY NOT BE REFLECTED ON THIS NOTICE SUCH AS ASSESSMENTS FOR ROADS, FIRE, GARBAGE, LIGHTING, DRAINAGE, WATER, SEWAGE, OR OTHER GOVERNMENTAL SERVICES AND FACILITIES WHICH MAY BE LEVIED BY YOUR COUNTY, CITY, SPECIAL DISTRICTS OR OTHER TAXING AUTHORITY.

NOTE: Non-ad valorem assessments are placed on this notice at the request of the respective local governing boards. Your tax collector will be including them on the November tax notice. For details on particular non-ad valorem assessments contact the levying local governing boards.

NOTE: Amounts shown on this form do not reflect early payment discounts you may have received or may be eligible to receive. (Discounts are a maximum of 4 percent of the amounts shown on this form).

	NON-AD VALOREM ASSESSMENTS								
LEVYING AUTHORITY		PURPOSE OF ASSESSMENT HEARING DATE, TIME, LOCATION, CONTACT							
Fruitland Park	Fire Rescue Non-Residential Units	Sept 10, 6:00 PM	506 W Berckman St (352)360-6727	24476.00	0.103	2521.03			
TOTAL ASSESSM	IENTS					2521.03			

EXPLANATION OF 'TAXING AUTHORITY TAX INFORMATION' SECTION

COLUMN 1 - "PRIOR TAXABLE VALUE"

This column shows the prior assessed value less all applicable exemptions used in the calculation of taxes for that specific taxing authority.

COLUMNS 2 & 3 - "YOUR FINAL TAX RATE AND TAXES LAST YEAR"

These columns show the tax rate and taxes that applied last year to your property. These amounts were based on budgets adopted last year and your property's previous taxable value.

COLUMN 4 - "CURRENT TAXABLE VALUE"

This column shows the current assessed value less all applicable exemptions used in the calculation of taxes for that specific taxing authority. Various taxable values in this column may indicate the impact of Limited Income Senior or the Additional Homestead Exemption. Current year taxable values are as of January 1, 2020.

COLUMNS 5 & 6 - "YOUR TAX RATE AND TAXES IF NO BUDGET CHANGE IS MADE"

These columns show what your tax rate and taxes will be IF EACH TAXING AUTHORITY MAKES NO CHANGE TO ITS PROPERTY TAX LEVY. These amounts are based on last year's budgets and your current assessment.

COLUMNS 7 & 8 - "YOUR TAX RATE AND TAXES IF PROPOSED BUDGET CHANGE IS MADE"

These columns show what your tax rate and taxes will be this year under the BUDGET ACTUALLY PROPOSED by each taxing authority. The proposal is NOT final and may be amended at the public hearings shown at the top of this notice. The difference between columns 6 and 8 is the tax change proposed by each local taxing authority and is NOT the result of higher assessments.

EXPLANATION OF 'PROPERTY APPRAISER VALUE INFORMATION' SECTION

MARKET (JUST) VALUE: The most probable sale price for a property in a competitive, open market involving a willing buyer and a willing seller.

ASSESSED VALUE: The value of your property after any "assessment reductions" have been applied. This value may also reflect an agricultural classification. If "assessment reductions" are applied or an agricultural classification is granted, the assessed value may be different for School versus Non-School taxing authorities and for the purpose of calculating tax levies.

ASSESSMENT REDUCTION: Properties can receive an assessment reduction for a number of reasons including the Save Our Homes Benefit and the 10% non-homestead property assessment limitation. Agricultural Classification is not an assessment reduction. It is an assessment determined per Florida Statute 193.461.

EXEMPTIONS: Any exemption that impacts your property is listed in this section along with its corresponding exemption value. Specific dollar or percentage reductions in assessed value may be applicable to a property based upon certain qualifications of the property owner. In some cases, an exemption's value may vary depending on the taxing authority. The tax impact of an exemption value may also vary for the same taxing authority, depending on the levy (i.e. operating millage vs. debt service millage).

*REAL ESTATE *
1000 VILLAGE PARK DR
05 19 24 0003 000 02200
FROM NW COR OF SEC 08-19-24 RUN S 89-39- 50 E ALONG
N LINE OF NW 1/4 A DIST OF 21

NOTICE OF PROPOSED PROPERTY TAXES AND

2020

PROPOSED OR ADOPTED
NON-AD VALOREM ASSESSMENTS

DO NOT PAY THIS IS NOT A BILL

*SEE REVERSE SIDE FOR NON-AD VALOREM ASSESSMENTS AND EXPLANATIONS OF THE COLUMNS BELOW.

For more information concerning this notice, please visit our website at www.lcpafl.org.



AK NUMBER 1287863
FBCL PROPERTIES INC
220 N 13TH ST
LEESBURG FL 34748-4962

յլիցիիորսինիրկներիկիկիցիններիրիկիր

	TAXING AUTHORITY TAX INFORMATION								
TAXING AUTHORITY 000F	PRIOR 2019 TAXABLE VALUE		INAL TAX RATE XES LAST YEAR 000F	CURRENT 2020 TAXABLE VALUE	TI IF N	RATE AND TAXES IIS YEAR O BUDGET GE IS MADE	IF PROP	RATE AND TAXES HIS YEAR POSED BUDGET IGE IS MADE	
	COLUMN 1	COLUMN 2 RATE	COLUMN 3 TAXES	COLUMN 4	COLUMN 5 RATE	COLUMN 6 TAXES	COLUMN 7 RATE	COLUMN 8 TAXES	
Lake County BCC General Fund	0	5.0734	0.00	817,409	4.8002	3,923.73	5.0327	4,113.77	
Lake County MSTU Ambulance	0	0.4629	0.00	817,409	0.4380	358.03	0.4629	378.38	
Public Schools									
By State Law	0	3.8850	0.00	817,409	3.6600	2,991.72	3.7010	3,025.23	
By Local Board	0	2.9980	0.00	817,409	2.8243	2,308.61	2.9980	2,450.59	
City of Fruitland Park	0	3.9134	0.00	817,409	3.7760	3,086.54	3.9134	3,198.85	
Water Management District									
St Johns Water Mgt Dist	0	0.2414	0.00	817,409	0.2287	186.94	0.2287	186.94	
Voter Approved Debt Payments									
Lake County BCC	0	0.1100	0.00	817,409	0.1100	89.91	0.1100	89.91	
Independent Special Districts									
Lake County Water Authority	0	0.3557	0.00	817,409	0.3368	275.30	0.3557	290.75	
North Lake Hospital Dist	0	0.9500	0.00	817,409	0.8950	731.58	1.0000	817.41	
TOTAL AD VALOR	EM PROPERT	Y TAXES	0.00			13,952.36		14,551.83	

PROPERTY APPRAISER VALUE INFORMATION								
	MARKET ASSESSED VALUE APPLIES TO SCHOOL MILLAGE APPLIES TO NON-SCHOOL MILLAGE APPLIES TO NON-SCHOOL MILLAGE							
PRIOR YEAR 2019	1,458,567	1,458,567	1,458,567					
CURRENT YEAR 2020	5,381,234	5,381,234	5,381,234					

ASSESSMENT REDUCTIONS	APPLIES TO	PRIOR VALUE 2019	CURRENT VALUE 2020
SAVE OUR HOMES	ALL TAXES	0	0
NON-HOMESTEAD 10% CAP	NON-SCHOOL TAXES	0	0
AGRICULTURAL CLASSIFICATION	ALL TAXES	0	0
OTHER	ALL TAXES	0	0
EXEMPTIONS	APPLIES TO	PRIOR VALUE 2019	CURRENT VALUE 2020
FIRST HOMESTEAD	ALL TAXES	0	0
ADDITIONAL HOMESTEAD	NON-SCHOOL TAXES	0	0
LIMITED INCOME SENIOR	COUNTY TAXES	0	0
LIMITED INCOME SENIOR	CITY TAXES	0	0
OTHER	ALL TAXES	1,458,567	4,563,825

If you feel the market value of the property is inaccurate or does not reflect fair market value as of January 1, 2020 or if you are entitled to an exemption or classification that is not reflected, please contact the

Lake County Property Appraiser's Office at: 320 W. Main St., Suite A Tavares, FL 32778-3831 (352) 253-2150

If the Property Appraiser's Office is unable to resolve the matter as to the market value, classification, or an exemption, you may file a petition for adjustment with the Value Adjustment Board. Petition forms are available from the County Property Appraiser at www.lcpafl.org and must be filed on or before:

	TAXING AUTHORITY HEARING INFORMATION							
TAXING AUTHORITY	PUBLIC HEARING DATE, LOCATION AND TIME							
Lake County BCC General Fund Lake County MSTU Ambulance Public Schools City of Fruitland Park St Johns Water Mgt Dist Lake County BCC Lake County Water Authority North Lake Hospital Dist	September 15, 2020 5:05 PM BC September 14, 2020 5:05 PM BO September 10, 2020 6:00 PM Ci September 8, 2020 5:05 PM Vi September 15, 2020 5:05 PM BC September 9, 2020 5:05 PM BC	C Chambers, 315 W Main St C Chambers, 315 W Main St ard Rm, 201 W Burleigh Blvd ty Hall, 506 W Berckman St sit www.sjrwmd.com C Chambers, 315 W Main St C Chambers, 315 W Main St C Chambers, 315 W Main St	Tavares, FL 32778 Tavares, FL 32778 Tavares, FL 32778 Fruitland Park, FL (386)312-2332 Tavares, FL 32778 Tavares, FL 32778 Tavares, FL 32778	34731				

YOUR FINAL TAX BILL MAY CONTAIN NON-AD VALOREM ASSESSMENTS WHICH MAY NOT BE REFLECTED ON THIS NOTICE SUCH AS ASSESSMENTS FOR ROADS, FIRE, GARBAGE, LIGHTING, DRAINAGE, WATER, SEWAGE, OR OTHER GOVERNMENTAL SERVICES AND FACILITIES WHICH MAY BE LEVIED BY YOUR COUNTY, CITY, SPECIAL DISTRICTS OR OTHER TAXING AUTHORITY.

NOTE: Non-ad valorem assessments are placed on this notice at the request of the respective local governing boards. Your tax collector will be including them on the November tax notice. For details on particular non-ad valorem assessments contact the levying local governing boards.

NOTE: Amounts shown on this form do not reflect early payment discounts you may have received or may be eligible to receive. (Discounts are a maximum of 4 percent of the amounts shown on this form).

	NON-AD VALOREM ASSESSMENTS								
LEVYING AUTHORITY		PURPOSE OF ASSESSMENT HEARING DATE, TIME, LOCATION, CONTACT							
Fruitland Park	Fire Rescue Non-Residential Units	Sept 10, 6:00 PM	506 W Berckman St (352)360-6727	17400.00	0.103	1792.20			
TOTAL ASSESSM	IENTS					1792.20			

EXPLANATION OF 'TAXING AUTHORITY TAX INFORMATION' SECTION

COLUMN 1 - "PRIOR TAXABLE VALUE"

This column shows the prior assessed value less all applicable exemptions used in the calculation of taxes for that specific taxing authority.

COLUMNS 2 & 3 - "YOUR FINAL TAX RATE AND TAXES LAST YEAR"

These columns show the tax rate and taxes that applied last year to your property. These amounts were based on budgets adopted last year and your property's previous taxable value.

COLUMN 4 - "CURRENT TAXABLE VALUE"

This column shows the current assessed value less all applicable exemptions used in the calculation of taxes for that specific taxing authority. Various taxable values in this column may indicate the impact of Limited Income Senior or the Additional Homestead Exemption. Current year taxable values are as of January 1, 2020.

COLUMNS 5 & 6 - "YOUR TAX RATE AND TAXES IF NO BUDGET CHANGE IS MADE"

These columns show what your tax rate and taxes will be IF EACH TAXING AUTHORITY MAKES NO CHANGE TO ITS PROPERTY TAX LEVY. These amounts are based on last year's budgets and your current assessment.

COLUMNS 7 & 8 - "YOUR TAX RATE AND TAXES IF PROPOSED BUDGET CHANGE IS MADE"

These columns show what your tax rate and taxes will be this year under the BUDGET ACTUALLY PROPOSED by each taxing authority. The proposal is NOT final and may be amended at the public hearings shown at the top of this notice. The difference between columns 6 and 8 is the tax change proposed by each local taxing authority and is NOT the result of higher assessments.

EXPLANATION OF 'PROPERTY APPRAISER VALUE INFORMATION' SECTION

MARKET (JUST) VALUE: The most probable sale price for a property in a competitive, open market involving a willing buyer and a willing seller.

ASSESSED VALUE: The value of your property after any "assessment reductions" have been applied. This value may also reflect an agricultural classification. If "assessment reductions" are applied or an agricultural classification is granted, the assessed value may be different for School versus Non-School taxing authorities and for the purpose of calculating tax levies.

ASSESSMENT REDUCTION: Properties can receive an assessment reduction for a number of reasons including the Save Our Homes Benefit and the 10% non-homestead property assessment limitation. Agricultural Classification is not an assessment reduction. It is an assessment determined per Florida Statute 193.461.

EXEMPTIONS: Any exemption that impacts your property is listed in this section along with its corresponding exemption value. Specific dollar or percentage reductions in assessed value may be applicable to a property based upon certain qualifications of the property owner. In some cases, an exemption's value may vary depending on the taxing authority. The tax impact of an exemption value may also vary for the same taxing authority, depending on the levy (i.e. operating millage vs. debt service millage).

*REAL ESTATE *
3200 US HIGHWAY 441/27
10 19 24 0200 000 03900
FRUITLAND PARK, CASA LOMA BEG AT THE NW COR OF LOT 45, RUN N 89DEG 58MIN E 383.7

AND
PROPOSED OR ADOPTED
NON-AD VALOREM ASSESSMENTS

2020

NOTICE OF PROPOSED

PROPERTY TAXES

DO NOT PAY THIS IS NOT A BILL

*SEE REVERSE SIDE FOR NON-AD VALOREM ASSESSMENTS AND EXPLANATIONS OF THE COLUMNS BELOW.

For more information concerning this notice, please visit our website at www.lcpafl.org.



AK NUMBER 1430925
FITNESS CONNECTION PROPERTIES LLC
31904 PARKDALE DR
LEESBURG FL 34748-6146

լիդիկ|||լիսերդկիոլ||սեսիսիմիկըկոսիմ||լրիդլին

	TAXING AUTHORITY TAX INFORMATION								
TAXING AUTHORITY 00F1	PRIOR 2019 TAXABLE VALUE		NAL TAX RATE XES LAST YEAR 00F1	CURRENT 2020 TAXABLE VALUE	TI IF N	RATE AND TAXES HIS YEAR O BUDGET GE IS MADE	IF PROP	RATE AND TAXES HIS YEAR POSED BUDGET IGE IS MADE	
	COLUMN 1	COLUMN 2 RATE	COLUMN 3 TAXES	COLUMN 4	COLUMN 5 RATE	COLUMN 6 TAXES	COLUMN 7 RATE	COLUMN 8 TAXES	
Lake County BCC General Fund	607,244	5.0734	3,080.79	622,409	4.8002	2,987.69	5.0327	3,132.40	
Lake County MSTU Ambulance	607,244	0.4629	281.09	622,409	0.4380	272.62	0.4629	288.11	
Public Schools									
By State Law	607,244	3.8850	2,359.14	622,409	3.6600	2,278.02	3.7010	2,303.54	
By Local Board	607,244	2.9980	1,820.52	622,409	2.8243	1,757.87	2.9980	1,865.98	
City of Fruitland Park	607,244	3.9134	2,376.39	622,409	3.7760	2,350.22	3.9134	2,435.74	
Water Management District									
St Johns Water Mgt Dist	607,244	0.2414	146.59	622,409	0.2287	142.34	0.2287	142.34	
Voter Approved Debt Payments									
Lake County BCC	607,244	0.1100	66.80	622,409	0.1100	68.46	0.1100	68.46	
Independent Special Districts									
Lake County Water Authority	607,244	0.3557	216.00	622,409	0.3368	209.63	0.3557	221.39	
North Lake Hospital Dist	607,244	0.9500	576.88	622,409	0.8950	557.06	1.0000	622.41	
TOTAL AD VALOR	EM PROPERT	Y TAXES	10,924.20			10,623.91		11,080.37	

PROPERTY APPRAISER VALUE INFORMATION								
	MARKET ASSESSED VALUE ASSESSED VALUE VALUE APPLIES TO SCHOOL MILLAGE APPLIES TO NON-SCHOOL MILLAGE							
PRIOR YEAR 2019	607,244	607,244	607,244					
CURRENT YEAR 2020	622,409	622,409	622,409					

ASSESSMENT REDUCTIONS	APPLIES TO	PRIOR VALUE 2019	CURRENT VALUE 2020
SAVE OUR HOMES	ALL TAXES	0	0
NON-HOMESTEAD 10% CAP	NON-SCHOOL TAXES	0	0
AGRICULTURAL CLASSIFICATION	ALL TAXES	0	0
OTHER	ALL TAXES	0	0
EXEMPTIONS	APPLIES TO	PRIOR VALUE 2019	CURRENT VALUE 2020
FIRST HOMESTEAD	ALL TAXES	0	0
ADDITIONAL HOMESTEAD	NON-SCHOOL TAXES	0	0
LIMITED INCOME SENIOR	COUNTY TAXES	0	0
LIMITED INCOME SENIOR	CITY TAXES	0	0
OTHER	ALL TAXES	0	0

If you feel the market value of the property is inaccurate or does not reflect fair market value as of January 1, 2020 or if you are entitled to an exemption or classification that is not reflected, please contact the

Lake County Property Appraiser's Office at: 320 W. Main St., Suite A Tavares, FL 32778-3831 (352) 253-2150

If the Property Appraiser's Office is unable to resolve the matter as to the market value, classification, or an exemption, you may file a petition for adjustment with the Value Adjustment Board. Petition forms are available from the County Property Appraiser at www.lcpafl.org and must be filed on or before:

	TAXING AUTHORITY HEARING INFORMATION					
TAXING AUTHORITY	PUB	PUBLIC HEARING DATE, LOCATION AND TIME				
Lake County BCC General Fund Lake County MSTU Ambulance Public Schools City of Fruitland Park St Johns Water Mgt Dist Lake County BCC Lake County Water Authority North Lake Hospital Dist	September 15, 2020 5:05 PM September 15, 2020 5:05 PM September 14, 2020 5:05 PM September 10, 2020 6:00 PM September 8, 2020 5:05 PM September 15, 2020 5:05 PM September 9, 2020 5:05 PM September 10, 2020 5:30 PM	BCC Chambers, 315 w Main St BCC Chambers, 315 w Main St Board Rm, 201 w Burleigh Blvd City Hall, 506 w Berckman St Visit www.sjrwmd.com BCC Chambers, 315 w Main St BCC Chambers, 315 w Main St BCC Chambers, 315 w Main St	Tavares, FL 32778 Tavares, FL 32778 Tavares, FL 32778 Fruitland Park, FL (386)312-2332 Tavares, FL 32778 Tavares, FL 32778 Tavares, FL 32778	34731		

YOUR FINAL TAX BILL MAY CONTAIN NON-AD VALOREM ASSESSMENTS WHICH MAY NOT BE REFLECTED ON THIS NOTICE SUCH AS ASSESSMENTS FOR ROADS, FIRE, GARBAGE, LIGHTING, DRAINAGE, WATER, SEWAGE, OR OTHER GOVERNMENTAL SERVICES AND FACILITIES WHICH MAY BE LEVIED BY YOUR COUNTY, CITY, SPECIAL DISTRICTS OR OTHER TAXING AUTHORITY.

NOTE: Non-ad valorem assessments are placed on this notice at the request of the respective local governing boards. Your tax collector will be including them on the November tax notice. For details on particular non-ad valorem assessments contact the levying local governing boards.

NOTE: Amounts shown on this form do not reflect early payment discounts you may have received or may be eligible to receive. (Discounts are a maximum of 4 percent of the amounts shown on this form).

	N	ON-AD VALOREN	M ASSESSMENTS			
LEVYING AUTHORITY	PURPOSE OF ASSESSMENT HEARING DATE, TIME, LOCATION, CONTACT			UNITS	RATE	ASSESSMENT
Fruitland Park	Fire Rescue Non-Residential Units	Sept 10, 6:00 PM	506 W Berckman St (352)360-6727	10000.00	0.103	1030.00
TOTAL ASSESSM	IENTS					1030.00

EXPLANATION OF 'TAXING AUTHORITY TAX INFORMATION' SECTION

COLUMN 1 - "PRIOR TAXABLE VALUE"

This column shows the prior assessed value less all applicable exemptions used in the calculation of taxes for that specific taxing authority.

COLUMNS 2 & 3 - "YOUR FINAL TAX RATE AND TAXES LAST YEAR"

These columns show the tax rate and taxes that applied last year to your property. These amounts were based on budgets adopted last year and your property's previous taxable value.

COLUMN 4 - "CURRENT TAXABLE VALUE"

This column shows the current assessed value less all applicable exemptions used in the calculation of taxes for that specific taxing authority. Various taxable values in this column may indicate the impact of Limited Income Senior or the Additional Homestead Exemption. Current year taxable values are as of January 1, 2020.

COLUMNS 5 & 6 - "YOUR TAX RATE AND TAXES IF NO BUDGET CHANGE IS MADE"

These columns show what your tax rate and taxes will be IF EACH TAXING AUTHORITY MAKES NO CHANGE TO ITS PROPERTY TAX LEVY. These amounts are based on last year's budgets and your current assessment.

COLUMNS 7 & 8 - "YOUR TAX RATE AND TAXES IF PROPOSED BUDGET CHANGE IS MADE"

These columns show what your tax rate and taxes will be this year under the BUDGET ACTUALLY PROPOSED by each taxing authority. The proposal is NOT final and may be amended at the public hearings shown at the top of this notice. The difference between columns 6 and 8 is the tax change proposed by each local taxing authority and is NOT the result of higher assessments.

EXPLANATION OF 'PROPERTY APPRAISER VALUE INFORMATION' SECTION

MARKET (JUST) VALUE: The most probable sale price for a property in a competitive, open market involving a willing buyer and a willing seller.

ASSESSED VALUE: The value of your property after any "assessment reductions" have been applied. This value may also reflect an agricultural classification. If "assessment reductions" are applied or an agricultural classification is granted, the assessed value may be different for School versus Non-School taxing authorities and for the purpose of calculating tax levies.

ASSESSMENT REDUCTION: Properties can receive an assessment reduction for a number of reasons including the Save Our Homes Benefit and the 10% non-homestead property assessment limitation. Agricultural Classification is not an assessment reduction. It is an assessment determined per Florida Statute 193.461.

EXEMPTIONS: Any exemption that impacts your property is listed in this section along with its corresponding exemption value. Specific dollar or percentage reductions in assessed value may be applicable to a property based upon certain qualifications of the property owner. In some cases, an exemption's value may vary depending on the taxing authority. The tax impact of an exemption value may also vary for the same taxing authority, depending on the levy (i.e. operating millage vs. debt service millage).

*REAL ESTATE *
2 GRIZZARD ST
10 19 24 0600 000 00500
FRUITLAND PARK, VAGABOND VILLAS LOTS 5, 6, 7, 8, 9, BEG AT SE COR LOT 11, RUN W



AK NUMBER 3619226

GRIZZARD THOMAS N & LINDA K TRUSTEES 1300 W NORTH BLVD

LEESBURG FL 34748-3922

դիգեկը ԵՍԻլեկոի վիկութի թիգելի բիգեկիկի կիլի

2020

NOTICE OF PROPOSED
PROPERTY TAXES
AND
PROPOSED OR ADOPTED
NON-AD VALOREM ASSESSMENTS

DO NOT PAY THIS IS NOT A BILL

*SEE REVERSE SIDE FOR NON-AD VALOREM ASSESSMENTS AND EXPLANATIONS OF THE COLUMNS BELOW.

For more information concerning this notice, please visit our website at www.lcpafl.org.

	TAXING AUTHORITY TAX INFORMATION							
TAXING AUTHORITY 00F2			UR FINAL TAX RATE CURRENT 2020 D TAXES LAST YEAR TAXABLE VALUE 00F2		YOUR TAX RATE AND TAXES THIS YEAR IF NO BUDGET CHANGE IS MADE		YOUR TAX RATE AND TAXES THIS YEAR IF PROPOSED BUDGET CHANGE IS MADE	
	COLUMN 1	COLUMN 2 RATE	COLUMN 3 TAXES	COLUMN 4	COLUMN 5 RATE	COLUMN 6 TAXES	COLUMN 7 RATE	COLUMN 8 TAXES
Lake County BCC General Fund	37,099	5.0734	188.22	37,099	4.8002	178.08	5.0327	186.71
Lake County MSTU Ambulance	37,099	0.4629	17.17	37,099	0.4380	16.25	0.4629	17.17
Public Schools								
By State Law	37,099	3.8850	144.13	37,099	3.6600	135.78	3.7010	137.30
By Local Board	37,099	2.9980	111.22	37,099	2.8243	104.78	2.9980	111.22
City of Fruitland Park	37,099	3.9134	145.18	37,099	3.7760	140.09	3.9134	145.18
Water Management District St Johns Water Mgt Dist	37,099	0.2414	8.96	37,099	0.2287	8.48	0.2287	8.48
Voter Approved Debt Payments Lake County BCC	37,099	0.1100	4.08	37,099	0.1100	4.08	0.1100	4.08
Independent Special Districts								
Lake County Water Authority	37,099	0.3557	13.20	37,099	0.3368	12.49	0.3557	13.20
North Lake Hospital Dist	37,099	0.9500	35.24	37,099	0.8950	33.20	1.0000	37.10
TOTAL AD VALOR	EM PROPERT	Y TAXES	667.40			633.23		660.44

PROPERTY APPRAISER VALUE INFORMATION						
	MARKET VALUE	ASSESSED VALUE APPLIES TO SCHOOL MILLAGE	ASSESSED VALUE APPLIES TO NON-SCHOOL MILLAGE			
PRIOR YEAR 2019	37,099	37,099	37,099			
CURRENT YEAR 2020	37,099	37,099	37,099			

ASSESSMENT REDUCTIONS	APPLIES TO	PRIOR VALUE 2019	CURRENT VALUE 2020
SAVE OUR HOMES	ALL TAXES	0	0
NON-HOMESTEAD 10% CAP	NON-SCHOOL TAXES	0	0
AGRICULTURAL CLASSIFICATION	ALL TAXES	0	0
OTHER	ALL TAXES	0	0
EXEMPTIONS	APPLIES TO	PRIOR VALUE 2019	CURRENT VALUE 2020
FIRST HOMESTEAD	ALL TAXES	0	0
ADDITIONAL HOMESTEAD	NON-SCHOOL TAXES	0	0
LIMITED INCOME SENIOR	COUNTY TAXES	0	0
LIMITED INCOME SENIOR	CITY TAXES	0	0
OTHER	ALL TAXES	0	0

If you feel the market value of the property is inaccurate or does not reflect fair market value as of January 1, 2020 or if you are entitled to an exemption or classification that is not reflected, please contact the

Lake County Property Appraiser's Office at: 320 W. Main St., Suite A Tavares, FL 32778-3831 (352) 253-2150

If the Property Appraiser's Office is unable to resolve the matter as to the market value, classification, or an exemption, you may file a petition for adjustment with the Value Adjustment Board. Petition forms are available from the County Property Appraiser at www.lcpafl.org and must be filed on or before:

TAXING AUTHORITY HEARING INFORMATION						
TAXING AUTHORITY	PUBLIC F	PUBLIC HEARING DATE, LOCATION AND TIME				
Lake County BCC General Fund Lake County MSTU Ambulance Public Schools City of Fruitland Park St Johns Water Mgt Dist Lake County BCC Lake County Water Authority North Lake Hospital Dist	September 15, 2020 5:05 PM BC September 14, 2020 5:05 PM BO September 10, 2020 6:00 PM Ci September 8, 2020 5:05 PM Vi September 15, 2020 5:05 PM BC September 9, 2020 5:05 PM BC	C Chambers, 315 W Main St C Chambers, 315 W Main St ard Rm, 201 W Burleigh Blvd ty Hall, 506 W Berckman St sit www.sjrwmd.com C Chambers, 315 W Main St C Chambers, 315 W Main St C Chambers, 315 W Main St	Tavares, FL 32778 Tavares, FL 32778 Tavares, FL 32778 Fruitland Park, FL (386)312-2332 Tavares, FL 32778 Tavares, FL 32778 Tavares, FL 32778	34731		

YOUR FINAL TAX BILL MAY CONTAIN NON-AD VALOREM ASSESSMENTS WHICH MAY NOT BE REFLECTED ON THIS NOTICE SUCH AS ASSESSMENTS FOR ROADS, FIRE, GARBAGE, LIGHTING, DRAINAGE, WATER, SEWAGE, OR OTHER GOVERNMENTAL SERVICES AND FACILITIES WHICH MAY BE LEVIED BY YOUR COUNTY, CITY, SPECIAL DISTRICTS OR OTHER TAXING AUTHORITY.

NOTE: Non-ad valorem assessments are placed on this notice at the request of the respective local governing boards. Your tax collector will be including them on the November tax notice. For details on particular non-ad valorem assessments contact the levying local governing boards.

NOTE: Amounts shown on this form do not reflect early payment discounts you may have received or may be eligible to receive. (Discounts are a maximum of 4 percent of the amounts shown on this form).

		NON-AD VALOREM	ASSESSMENTS			
LEVYING AUTHORITY	PURPOSE OF ASSESSMENT HEARING DATE, TIME, LOCATION, CONTACT				RATE	ASSESSMENT
Fruitland Park	Fire Rescue Residential Units	Sept 10, 6:00 PM	506 W Berckman St (352)360-6727	4.00	273.00	1092.00
TOTAL ASSESSM	MENTS					1092.00

EXPLANATION OF 'TAXING AUTHORITY TAX INFORMATION' SECTION

COLUMN 1 - "PRIOR TAXABLE VALUE"

This column shows the prior assessed value less all applicable exemptions used in the calculation of taxes for that specific taxing authority.

COLUMNS 2 & 3 - "YOUR FINAL TAX RATE AND TAXES LAST YEAR"

These columns show the tax rate and taxes that applied last year to your property. These amounts were based on budgets adopted last year and your property's previous taxable value.

COLUMN 4 - "CURRENT TAXABLE VALUE"

This column shows the current assessed value less all applicable exemptions used in the calculation of taxes for that specific taxing authority. Various taxable values in this column may indicate the impact of Limited Income Senior or the Additional Homestead Exemption. Current year taxable values are as of January 1, 2020.

COLUMNS 5 & 6 - "YOUR TAX RATE AND TAXES IF NO BUDGET CHANGE IS MADE"

These columns show what your tax rate and taxes will be IF EACH TAXING AUTHORITY MAKES NO CHANGE TO ITS PROPERTY TAX LEVY. These amounts are based on last year's budgets and your current assessment.

COLUMNS 7 & 8 - "YOUR TAX RATE AND TAXES IF PROPOSED BUDGET CHANGE IS MADE"

These columns show what your tax rate and taxes will be this year under the BUDGET ACTUALLY PROPOSED by each taxing authority. The proposal is NOT final and may be amended at the public hearings shown at the top of this notice. The difference between columns 6 and 8 is the tax change proposed by each local taxing authority and is NOT the result of higher assessments.

EXPLANATION OF 'PROPERTY APPRAISER VALUE INFORMATION' SECTION

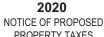
MARKET (JUST) VALUE: The most probable sale price for a property in a competitive, open market involving a willing buyer and a willing seller.

ASSESSED VALUE: The value of your property after any "assessment reductions" have been applied. This value may also reflect an agricultural classification. If "assessment reductions" are applied or an agricultural classification is granted, the assessed value may be different for School versus Non-School taxing authorities and for the purpose of calculating tax levies.

ASSESSMENT REDUCTION: Properties can receive an assessment reduction for a number of reasons including the Save Our Homes Benefit and the 10% non-homestead property assessment limitation. Agricultural Classification is not an assessment reduction. It is an assessment determined per Florida Statute 193.461.

EXEMPTIONS: Any exemption that impacts your property is listed in this section along with its corresponding exemption value. Specific dollar or percentage reductions in assessed value may be applicable to a property based upon certain qualifications of the property owner. In some cases, an exemption's value may vary depending on the taxing authority. The tax impact of an exemption value may also vary for the same taxing authority, depending on the levy (i.e. operating millage vs. debt service millage).

*REAL ESTATE * 2468 US HIGHWAY 441 33 18 24 0004 000 05100 S 270 FT OF S 1/2 OF SE 1/4 BETWEEN HWY 441 & ACL R/W, ZEPHYR LAKE LOT 13 BLK B



PROPERTY TAXES
AND
PROPOSED OR ADOPTED
NON-AD VALOREM ASSESSMENTS

DO NOT PAY THIS IS NOT A BILL

*SEE REVERSE SIDE FOR NON-AD VALOREM ASSESSMENTS AND EXPLANATIONS OF THE COLUMNS BELOW.

For more information concerning this notice, please visit our website at www.lcpafl.org.



AK NUMBER 1284333 BELLE RIVE VENTURES LLC 114 SLEEPY HOLLOW RD LEESBURG FL 34748-9226

ուսկիլըիկիրի հետորիկով կինոլի մինկին կուլիներին

	TAXING AUTHORITY TAX INFORMATION							
TAXING AUTHORITY 00F1	PRIOR 2019 TAXABLE VALUE		NAL TAX RATE XES LAST YEAR 00F1	CURRENT 2020 TAXABLE VALUE	TH IF No	RATE AND TAXES HIS YEAR O BUDGET GE IS MADE	YOUR TAX RATE AND TAXES THIS YEAR IF PROPOSED BUDGET CHANGE IS MADE	
	COLUMN 1	COLUMN 2 RATE	COLUMN 3 TAXES	COLUMN 4	COLUMN 5 RATE	COLUMN 6 TAXES	COLUMN 7 RATE	COLUMN 8 TAXES
Lake County BCC General Fund	2,742,342	5.0734	13,913.00	2,915,894	4.8002	13,996.87	5.0327	14,674.82
Lake County MSTU Ambulance	2,742,342	0.4629	1,269.43	2,915,894	0.4380	1,277.16	0.4629	1,349.77
Public Schools								
By State Law	2,742,342	3.8850	10,654.00	2,915,894	3.6600	10,672.17	3.7010	10,791.72
By Local Board	2,742,342	2.9980	8,221.54	2,915,894	2.8243	8,235.36	2.9980	8,741.85
City of Fruitland Park	2,742,342	3.9134	10,731.88	2,915,894	3.7760	11,010.42	3.9134	11,411.06
Water Management District								
St Johns Water Mgt Dist	2,742,342	0.2414	662.00	2,915,894	0.2287	666.86	0.2287	666.86
Voter Approved Debt Payments								
Lake County BCC	2,742,342	0.1100	301.66	2,915,894	0.1100	320.75	0.1100	320.75
Independent Special Districts								
Lake County Water Authority	2,742,342	0.3557	975.45	2,915,894	0.3368	982.07	0.3557	1,037.18
North Lake Hospital Dist	2,742,342	0.9500	2,605.22	2,915,894	0.8950	2,609.73	1.0000	2,915.89
TOTAL AD VALOR	TOTAL AD VALOREM PROPERTY TAXES					49,771.39		51,909.90

PROPERTY APPRAISER VALUE INFORMATION						
	MARKET VALUE	ASSESSED VALUE APPLIES TO SCHOOL MILLAGE	ASSESSED VALUE APPLIES TO NON-SCHOOL MILLAGE			
PRIOR YEAR 2019	2,742,342	2,742,342	2,742,342			
CURRENT YEAR 2020	2,915,894	2,915,894	2,915,894			

ASSESSMENT REDUCTIONS	APPLIES TO	PRIOR VALUE 2019	CURRENT VALUE 2020
SAVE OUR HOMES	ALL TAXES	0	0
NON-HOMESTEAD 10% CAP	NON-SCHOOL TAXES	0	0
AGRICULTURAL CLASSIFICATION	ALL TAXES	0	0
OTHER	ALL TAXES	0	0
EXEMPTIONS	APPLIES TO	PRIOR VALUE 2019	CURRENT VALUE 2020
FIRST HOMESTEAD	ALL TAXES	0	0
ADDITIONAL HOMESTEAD	NON-SCHOOL TAXES	0	0
LIMITED INCOME SENIOR	COUNTY TAXES	0	0
LIMITED INCOME SENIOR	CITY TAXES	0	0
OTHER	ALL TAXES	0	0

If you feel the market value of the property is inaccurate or does not reflect fair market value as of January 1, 2020 or if you are entitled to an exemption or classification that is not reflected, please contact the

Lake County Property Appraiser's Office at: 320 W. Main St., Suite A Tavares, FL 32778-3831 (352) 253-2150

If the Property Appraiser's Office is unable to resolve the matter as to the market value, classification, or an exemption, you may file a petition for adjustment with the Value Adjustment Board. Petition forms are available from the County Property Appraiser at www.lcpafl.org and must be filed on or before:

	TAXING AUTHORITY HEARING INFORMATION					
TAXING AUTHORITY	PUBL	PUBLIC HEARING DATE, LOCATION AND TIME				
Lake County BCC General Fund Lake County MSTU Ambulance Public Schools City of Fruitland Park St Johns Water Mgt Dist Lake County BCC Lake County Water Authority North Lake Hospital Dist	September 15, 2020 5:05 PM September 15, 2020 5:05 PM September 14, 2020 5:05 PM September 10, 2020 6:00 PM September 8, 2020 5:05 PM September 15, 2020 5:05 PM September 9, 2020 5:05 PM September 10, 2020 5:30 PM	BCC Chambers, 315 W Main St BCC Chambers, 315 W Main St Board Rm, 201 W Burleigh Blvd City Hall, 506 W Berckman St Visit www.sjrwmd.com BCC Chambers, 315 W Main St BCC Chambers, 315 W Main St BCC Chambers, 315 W Main St	Tavares, FL 32778 Tavares, FL 32778 Tavares, FL 32778 Fruitland Park, FL (386)312-2332 Tavares, FL 32778 Tavares, FL 32778 Tavares, FL 32778	34731		

YOUR FINAL TAX BILL MAY CONTAIN NON-AD VALOREM ASSESSMENTS WHICH MAY NOT BE REFLECTED ON THIS NOTICE SUCH AS ASSESSMENTS FOR ROADS, FIRE, GARBAGE, LIGHTING, DRAINAGE, WATER, SEWAGE, OR OTHER GOVERNMENTAL SERVICES AND FACILITIES WHICH MAY BE LEVIED BY YOUR COUNTY, CITY, SPECIAL DISTRICTS OR OTHER TAXING AUTHORITY.

NOTE: Non-ad valorem assessments are placed on this notice at the request of the respective local governing boards. Your tax collector will be including them on the November tax notice. For details on particular non-ad valorem assessments contact the levying local governing boards.

NOTE: Amounts shown on this form do not reflect early payment discounts you may have received or may be eligible to receive. (Discounts are a maximum of 4 percent of the amounts shown on this form).

	N	ON-AD VALOREN	M ASSESSMENTS			
LEVYING AUTHORITY		PURPOSE OF ASSESSM G DATE, TIME, LOCATIO	UNITS	RATE	ASSESSMENT	
Fruitland Park	Fire Rescue Non-Residential Units	Sept 10, 6:00 PM	506 W Berckman St (352)360-6727	34483.00	0.103	3551.75
TOTAL ASSESSM	IENTS					3551.75

EXPLANATION OF 'TAXING AUTHORITY TAX INFORMATION' SECTION

COLUMN 1 - "PRIOR TAXABLE VALUE"

This column shows the prior assessed value less all applicable exemptions used in the calculation of taxes for that specific taxing authority.

COLUMNS 2 & 3 - "YOUR FINAL TAX RATE AND TAXES LAST YEAR"

These columns show the tax rate and taxes that applied last year to your property. These amounts were based on budgets adopted last year and your property's previous taxable value.

COLUMN 4 - "CURRENT TAXABLE VALUE"

This column shows the current assessed value less all applicable exemptions used in the calculation of taxes for that specific taxing authority. Various taxable values in this column may indicate the impact of Limited Income Senior or the Additional Homestead Exemption. Current year taxable values are as of January 1, 2020.

COLUMNS 5 & 6 - "YOUR TAX RATE AND TAXES IF NO BUDGET CHANGE IS MADE"

These columns show what your tax rate and taxes will be IF EACH TAXING AUTHORITY MAKES NO CHANGE TO ITS PROPERTY TAX LEVY. These amounts are based on last year's budgets and your current assessment.

COLUMNS 7 & 8 - "YOUR TAX RATE AND TAXES IF PROPOSED BUDGET CHANGE IS MADE"

These columns show what your tax rate and taxes will be this year under the BUDGET ACTUALLY PROPOSED by each taxing authority. The proposal is NOT final and may be amended at the public hearings shown at the top of this notice. The difference between columns 6 and 8 is the tax change proposed by each local taxing authority and is NOT the result of higher assessments.

EXPLANATION OF 'PROPERTY APPRAISER VALUE INFORMATION' SECTION

MARKET (JUST) VALUE: The most probable sale price for a property in a competitive, open market involving a willing buyer and a willing seller.

ASSESSED VALUE: The value of your property after any "assessment reductions" have been applied. This value may also reflect an agricultural classification. If "assessment reductions" are applied or an agricultural classification is granted, the assessed value may be different for School versus Non-School taxing authorities and for the purpose of calculating tax levies.

ASSESSMENT REDUCTION: Properties can receive an assessment reduction for a number of reasons including the Save Our Homes Benefit and the 10% non-homestead property assessment limitation. Agricultural Classification is not an assessment reduction. It is an assessment determined per Florida Statute 193.461.

EXEMPTIONS: Any exemption that impacts your property is listed in this section along with its corresponding exemption value. Specific dollar or percentage reductions in assessed value may be applicable to a property based upon certain qualifications of the property owner. In some cases, an exemption's value may vary depending on the taxing authority. The tax impact of an exemption value may also vary for the same taxing authority, depending on the levy (i.e. operating millage vs. debt service millage).

*REAL ESTATE *
3320 US HIGHWAY 441/27
10 19 24 0400 000 06302
FRUITLAND PARK, PARK HTS, 1ST ADD FROM N E COR OF LOT 63 RUN SE'LY ALONG W'LY R/W



AND
PROPOSED OR ADOPTED
NON-AD VALOREM ASSESSMENTS

DO NOT PAY THIS IS NOT A BILL

*SEE REVERSE SIDE FOR NON-AD VALOREM ASSESSMENTS AND EXPLANATIONS OF THE COLUMNS BELOW.

For more information concerning this notice, please visit our website at www.lcpafl.org.



AK NUMBER 2567708
PHILLIPS LARRY M TRUSTEE
PO BOX 491907
LEESBURG FL 34749-1907

	TAXING AUTHORITY TAX INFORMATION								
TAXING AUTHORITY 00F1	PRIOR 2019 TAXABLE VALUE		FINAL TAX RATE CURRENT 20 AXES LAST YEAR TAXABLE VALU 00F1		YOUR TAX RATE AND TAXES THIS YEAR IF NO BUDGET CHANGE IS MADE		IF PROP	RATE AND TAXES HIS YEAR POSED BUDGET IGE IS MADE	
	COLUMN 1	COLUMN 2 RATE	COLUMN 3 TAXES	COLUMN 4	COLUMN 5 RATE	COLUMN 6 TAXES	COLUMN 7 RATE	COLUMN 8 TAXES	
Lake County BCC General Fund	750,032	5.0734	3,805.21	780,793	4.8002	3,747.96	5.0327	3,929.50	
Lake County MSTU Ambulance	750,032	0.4629	347.19	780,793	0.4380	341.99	0.4629	361.43	
Public Schools									
By State Law	773,782	3.8850	3.006.14	780.793	3.6600	2,857.70	3.7010	2,889.71	
By Local Board	773,782	2.9980	2,319.80	780,793	2.8243	2,205.19	2.9980	2,340.82	
City of Fruitland Park	750,032	3.9134	2,935.18	780,793	3.7760	2,948.27	3.9134	3,055.56	
Water Management District									
St Johns Water Mgt Dist	750,032	0.2414	181.06	780,793	0.2287	178.57	0.2287	178.57	
Voter Approved Debt Payments		0.4400	22.52						
Lake County BCC	750,032	0.1100	82.50	780,793	0.1100	85.89	0.1100	85.89	
Independent Special Districts									
Lake County Water Authority	750,032	0.3557	266.79	780,793	0.3368	262.97	0.3557	277.73	
North Lake Hospital Dist	750,032	0.9500	712.53	780,793	0.8950	698.81	1.0000	780.79	
TOTAL AD VALOR	EM PROPERT	Y TAXES	13,656.40			13,327.35		13,900.00	

PROPERTY APPRAISER VALUE INFORMATION								
	MARKET VALUE	ASSESSED VALUE APPLIES TO SCHOOL MILLAGE	ASSESSED VALUE APPLIES TO NON-SCHOOL MILLAGE					
PRIOR YEAR 2019	773,782	773,782	750,032					
CURRENT YEAR 2020	780,793	780,793	780,793					

ASSESSMENT REDUCTIONS	APPLIES TO	PRIOR VALUE 2019	CURRENT VALUE 2020
SAVE OUR HOMES	ALL TAXES	0	0
NON-HOMESTEAD 10% CAP	NON-SCHOOL TAXES	23,750	0
AGRICULTURAL CLASSIFICATION	ALL TAXES	0	0
OTHER	ALL TAXES	0	0
EXEMPTIONS	APPLIES TO	PRIOR VALUE 2019	CURRENT VALUE 2020
FIRST HOMESTEAD	ALL TAXES	0	0
ADDITIONAL HOMESTEAD	NON-SCHOOL TAXES	0	0
LIMITED INCOME SENIOR	COUNTY TAXES	0	0
LIMITED INCOME SENIOR	CITY TAXES	0	0
OTHER	ALL TAXES	0	0

If you feel the market value of the property is inaccurate or does not reflect fair market value as of January 1, 2020 or if you are entitled to an exemption or classification that is not reflected, please contact the

Lake County Property Appraiser's Office at: 320 W. Main St., Suite A Tavares, FL 32778-3831 (352) 253-2150

If the Property Appraiser's Office is unable to resolve the matter as to the market value, classification, or an exemption, you may file a petition for adjustment with the Value Adjustment Board. Petition forms are available from the County Property Appraiser at www.lcpafl.org and must be filed on or before:

	TAXING AUTHORITY HE	EARING INFORMATION		
TAXING AUTHORITY	PUB	LIC HEARING DATE, LOCATION AND	TIME	
Lake County BCC General Fund Lake County MSTU Ambulance Public Schools City of Fruitland Park St Johns Water Mgt Dist Lake County BCC Lake County Water Authority North Lake Hospital Dist	September 15, 2020 5:05 PM September 15, 2020 5:05 PM September 14, 2020 5:05 PM September 10, 2020 6:00 PM September 8, 2020 5:05 PM September 15, 2020 5:05 PM September 9, 2020 5:05 PM September 10, 2020 5:30 PM	BCC Chambers, 315 w Main St BCC Chambers, 315 w Main St Board Rm, 201 w Burleigh Blvd City Hall, 506 w Berckman St Visit www.sjrwmd.com BCC Chambers, 315 w Main St BCC Chambers, 315 w Main St BCC Chambers, 315 w Main St	Tavares, FL 32778 Tavares, FL 32778 Tavares, FL 32778 Fruitland Park, FL (386)312-2332 Tavares, FL 32778 Tavares, FL 32778 Tavares, FL 32778	34731

YOUR FINAL TAX BILL MAY CONTAIN NON-AD VALOREM ASSESSMENTS WHICH MAY NOT BE REFLECTED ON THIS NOTICE SUCH AS ASSESSMENTS FOR ROADS, FIRE, GARBAGE, LIGHTING, DRAINAGE, WATER, SEWAGE, OR OTHER GOVERNMENTAL SERVICES AND FACILITIES WHICH MAY BE LEVIED BY YOUR COUNTY, CITY, SPECIAL DISTRICTS OR OTHER TAXING AUTHORITY.

NOTE: Non-ad valorem assessments are placed on this notice at the request of the respective local governing boards. Your tax collector will be including them on the November tax notice. For details on particular non-ad valorem assessments contact the levying local governing boards.

NOTE: Amounts shown on this form do not reflect early payment discounts you may have received or may be eligible to receive. (Discounts are a maximum of 4 percent of the amounts shown on this form).

	N	ON-AD VALOREN	ASSESSMENTS			
LEVYING AUTHORITY		PURPOSE OF ASSESSM G DATE, TIME, LOCATIO	UNITS	RATE	ASSESSMENT	
Fruitland Park	Fire Rescue Non-Residential Units	Sept 10, 6:00 PM	506 W Berckman St (352)360-6727	21807.00	0.103	2246.12
TOTAL ASSESSM	IENTS					2246.12

EXPLANATION OF 'TAXING AUTHORITY TAX INFORMATION' SECTION

COLUMN 1 - "PRIOR TAXABLE VALUE"

This column shows the prior assessed value less all applicable exemptions used in the calculation of taxes for that specific taxing authority.

COLUMNS 2 & 3 - "YOUR FINAL TAX RATE AND TAXES LAST YEAR"

These columns show the tax rate and taxes that applied last year to your property. These amounts were based on budgets adopted last year and your property's previous taxable value.

COLUMN 4 - "CURRENT TAXABLE VALUE"

This column shows the current assessed value less all applicable exemptions used in the calculation of taxes for that specific taxing authority. Various taxable values in this column may indicate the impact of Limited Income Senior or the Additional Homestead Exemption. Current year taxable values are as of January 1, 2020.

COLUMNS 5 & 6 - "YOUR TAX RATE AND TAXES IF NO BUDGET CHANGE IS MADE"

These columns show what your tax rate and taxes will be IF EACH TAXING AUTHORITY MAKES NO CHANGE TO ITS PROPERTY TAX LEVY. These amounts are based on last year's budgets and your current assessment.

COLUMNS 7 & 8 - "YOUR TAX RATE AND TAXES IF PROPOSED BUDGET CHANGE IS MADE"

These columns show what your tax rate and taxes will be this year under the BUDGET ACTUALLY PROPOSED by each taxing authority. The proposal is NOT final and may be amended at the public hearings shown at the top of this notice. The difference between columns 6 and 8 is the tax change proposed by each local taxing authority and is NOT the result of higher assessments.

EXPLANATION OF 'PROPERTY APPRAISER VALUE INFORMATION' SECTION

MARKET (JUST) VALUE: The most probable sale price for a property in a competitive, open market involving a willing buyer and a willing seller.

ASSESSED VALUE: The value of your property after any "assessment reductions" have been applied. This value may also reflect an agricultural classification. If "assessment reductions" are applied or an agricultural classification is granted, the assessed value may be different for School versus Non-School taxing authorities and for the purpose of calculating tax levies.

ASSESSMENT REDUCTION: Properties can receive an assessment reduction for a number of reasons including the Save Our Homes Benefit and the 10% non-homestead property assessment limitation. Agricultural Classification is not an assessment reduction. It is an assessment determined per Florida Statute 193.461.

EXEMPTIONS: Any exemption that impacts your property is listed in this section along with its corresponding exemption value. Specific dollar or percentage reductions in assessed value may be applicable to a property based upon certain qualifications of the property owner. In some cases, an exemption's value may vary depending on the taxing authority. The tax impact of an exemption value may also vary for the same taxing authority, depending on the levy (i.e. operating millage vs. debt service millage).

*REAL ESTATE * 2160 US HWY 27/441 33 18 24 0001 000 01100 W 1/4 OF SE 1/4 OF NE 1/4, SW 1/4 OF NE 1/4 LYING E OF RR R/W--LESS S 291 FT--

DO NOT PAY
THIS IS NOT A BILL

2020

NOTICE OF PROPOSED

PROPERTY TAXES AND

PROPOSED OR ADOPTED NON-AD VALOREM ASSESSMENTS

*SEE REVERSE SIDE FOR NON-AD VALOREM ASSESSMENTS AND EXPLANATIONS OF THE COLUMNS BELOW.

For more information concerning this notice, please visit our website at www.lcpafl.org.



AK NUMBER 1284457
L & R PROPERTIES-FRUITLAND PARK LLC
PO BOX 491907
LEESBURG FL 34749-1907

ինինականիկանականություրությությունությա

TAXING AUTHORITY TAX INFORMATION									
TAXING AUTHORITY 00F2	PRIOR 2019 TAXABLE VALUE		YOUR FINAL TAX RATE CURRENT 2020 THIS YEAR THIS AND TAXES LAST YEAR TAXABLE VALUE IF NO BUDGET IF PROPOS		YOUR FINAL TAX RATE AND TAXES LAST YEAR 00F2		THIS YEAR E VALUE IF NO BUDGET		RATE AND TAXES HIS YEAR OSED BUDGET IGE IS MADE
	COLUMN 1	COLUMN 2 RATE	COLUMN 3 TAXES	COLUMN 4	COLUMN 5 RATE	COLUMN 6 TAXES	COLUMN 7 RATE	COLUMN 8 TAXES	
Lake County BCC General Fund	4,443,282	5.0734	22,542.55	4,684,834	4.8002	22,488.14	5.0327	23,577.36	
Lake County MSTU Ambulance	4,443,282	0.4629	2,056.80	4,684,834	0.4380	2,051.96	0.4629	2,168.61	
Public Schools									
By State Law	4,443,282	3.8850	17,262.15	4,684,834	3.6600	17,146.49	3.7010	17,338.57	
By Local Board	4,443,282	2.9980	13,320.96	4,684,834	2.8243	13,231.38	2.9980	14,045.13	
City of Fruitland Park	4,443,282	3.9134	17,388.34	4,684,834	3.7760	17,689.93	3.9134	18,333.63	
Mater Management District									
Water Management District St Johns Water Mgt Dist	4.443.282	0.2414	1.072.61	4.684.834	0.2287	1.071.42	0.2287	1.071.42	
	., ,	0.2	.,0.2.0.	1,001,001	0.2201	.,0	0.220.	.,0	
Voter Approved Debt Payments									
Lake County BCC	4,443,282	0.1100	488.76	4,684,834	0.1100	515.33	0.1100	515.33	
Independent Special Districts									
Lake County Water Authority	4,443,282	0.3557	1,580.48	4,684,834	0.3368	1,577.85	0.3557	1,666.40	
North Lake Hospital Dist	4,443,282	0.9500	4,221.12	4,684,834	0.8950	4,192.93	1.0000	4,684.83	
TOTAL AD VALOR	EM PROPERT	Y TAXES	79,933.77			79,965.43		83,401.28	

PROPERTY APPRAISER VALUE INFORMATION							
	MARKET VALUE	ASSESSED VALUE APPLIES TO SCHOOL MILLAGE	ASSESSED VALUE APPLIES TO NON-SCHOOL MILLAGE				
PRIOR YEAR 2019	4,443,282	4,443,282	4,443,282				
CURRENT YEAR 2020	4,684,834	4,684,834	4,684,834				

ASSESSMENT REDUCTIONS	APPLIES TO	PRIOR VALUE 2019	CURRENT VALUE 2020
SAVE OUR HOMES	ALL TAXES	0	0
NON-HOMESTEAD 10% CAP	NON-SCHOOL TAXES	0	0
AGRICULTURAL CLASSIFICATION	ALL TAXES	0	0
OTHER	ALL TAXES	0	0
EXEMPTIONS	APPLIES TO	PRIOR VALUE 2019	CURRENT VALUE 2020
FIRST HOMESTEAD	ALL TAXES	0	0
ADDITIONAL HOMESTEAD	NON-SCHOOL TAXES	0	0
LIMITED INCOME SENIOR	COUNTY TAXES	0	0
LIMITED INCOME SENIOR	CITY TAXES	0	0
OTHER	ALL TAXES	0	0

If you feel the market value of the property is inaccurate or does not reflect fair market value as of January 1, 2020 or if you are entitled to an exemption or classification that is not reflected, please contact the

Lake County Property Appraiser's Office at: 320 W. Main St., Suite A Tavares, FL 32778-3831 (352) 253-2150

If the Property Appraiser's Office is unable to resolve the matter as to the market value, classification, or an exemption, you may file a petition for adjustment with the Value Adjustment Board. Petition forms are available from the County Property Appraiser at www.lcpafl.org and must be filed on or before:

	TAXING AUTHORITY HEARING INFORMATION					
TAXING AUTHORITY	PUBLIC HEARING DATE, LOCATION AND TIME					
Lake County BCC General Fund Lake County MSTU Ambulance Public Schools City of Fruitland Park St Johns Water Mgt Dist Lake County BCC Lake County Water Authority North Lake Hospital Dist	September 15, 2020 5:05 PM BCC Chambers, 315 W Main St Tavares, FL 32778 September 15, 2020 5:05 PM BCC Chambers, 315 W Main St Tavares, FL 32778 September 14, 2020 5:05 PM Board Rm, 201 W Burleigh Blvd Tavares, FL 32778 September 10, 2020 6:00 PM City Hall, 506 W Berckman St Fruitland Park, FL 34731 September 8, 2020 5:05 PM Visit www.sjrwmd.com (386)312-2332 September 9, 2020 5:05 PM BCC Chambers, 315 W Main St Tavares, FL 32778 September 10, 2020 5:05 PM BCC Chambers, 315 W Main St Tavares, FL 32778 September 10, 2020 5:05 PM BCC Chambers, 315 W Main St Tavares, FL 32778 September 10, 2020 5:05 PM BCC Chambers, 315 W Main St Tavares, FL 32778					

YOUR FINAL TAX BILL MAY CONTAIN NON-AD VALOREM ASSESSMENTS WHICH MAY NOT BE REFLECTED ON THIS NOTICE SUCH AS ASSESSMENTS FOR ROADS, FIRE, GARBAGE, LIGHTING, DRAINAGE, WATER, SEWAGE, OR OTHER GOVERNMENTAL SERVICES AND FACILITIES WHICH MAY BE LEVIED BY YOUR COUNTY, CITY, SPECIAL DISTRICTS OR OTHER TAXING AUTHORITY.

NOTE: Non-ad valorem assessments are placed on this notice at the request of the respective local governing boards. Your tax collector will be including them on the November tax notice. For details on particular non-ad valorem assessments contact the levying local governing boards.

NOTE: Amounts shown on this form do not reflect early payment discounts you may have received or may be eligible to receive. (Discounts are a maximum of 4 percent of the amounts shown on this form).

	N	ON-AD VALOREM	M ASSESSMENTS			
LEVYING AUTHORITY		PURPOSE OF ASSESSM G DATE, TIME, LOCATIO		UNITS	RATE	ASSESSMENT
Fruitland Park	Fire Rescue Non-Residential Units	Sept 10, 6:00 PM	506 W Berckman St (352)360-6727	24770.00	0.103	2551.31
TOTAL ASSESSM	ENTS					2551.31

EXPLANATION OF 'TAXING AUTHORITY TAX INFORMATION' SECTION

COLUMN 1 - "PRIOR TAXABLE VALUE"

This column shows the prior assessed value less all applicable exemptions used in the calculation of taxes for that specific taxing authority.

COLUMNS 2 & 3 - "YOUR FINAL TAX RATE AND TAXES LAST YEAR"

These columns show the tax rate and taxes that applied last year to your property. These amounts were based on budgets adopted last year and your property's previous taxable value.

COLUMN 4 - "CURRENT TAXABLE VALUE"

This column shows the current assessed value less all applicable exemptions used in the calculation of taxes for that specific taxing authority. Various taxable values in this column may indicate the impact of Limited Income Senior or the Additional Homestead Exemption. Current year taxable values are as of January 1, 2020.

COLUMNS 5 & 6 - "YOUR TAX RATE AND TAXES IF NO BUDGET CHANGE IS MADE"

These columns show what your tax rate and taxes will be IF EACH TAXING AUTHORITY MAKES NO CHANGE TO ITS PROPERTY TAX LEVY. These amounts are based on last year's budgets and your current assessment.

COLUMNS 7 & 8 - "YOUR TAX RATE AND TAXES IF PROPOSED BUDGET CHANGE IS MADE"

These columns show what your tax rate and taxes will be this year under the BUDGET ACTUALLY PROPOSED by each taxing authority. The proposal is NOT final and may be amended at the public hearings shown at the top of this notice. The difference between columns 6 and 8 is the tax change proposed by each local taxing authority and is NOT the result of higher assessments.

EXPLANATION OF 'PROPERTY APPRAISER VALUE INFORMATION' SECTION

MARKET (JUST) VALUE: The most probable sale price for a property in a competitive, open market involving a willing buyer and a willing seller.

ASSESSED VALUE: The value of your property after any "assessment reductions" have been applied. This value may also reflect an agricultural classification. If "assessment reductions" are applied or an agricultural classification is granted, the assessed value may be different for School versus Non-School taxing authorities and for the purpose of calculating tax levies.

ASSESSMENT REDUCTION: Properties can receive an assessment reduction for a number of reasons including the Save Our Homes Benefit and the 10% non-homestead property assessment limitation. Agricultural Classification is not an assessment reduction. It is an assessment determined per Florida Statute 193.461.

EXEMPTIONS: Any exemption that impacts your property is listed in this section along with its corresponding exemption value. Specific dollar or percentage reductions in assessed value may be applicable to a property based upon certain qualifications of the property owner. In some cases, an exemption's value may vary depending on the taxing authority. The tax impact of an exemption value may also vary for the same taxing authority, depending on the levy (i.e. operating millage vs. debt service millage).

*REAL ESTATE 601 SOUTH DIXIE AVE 09 19 24 1200 00C 00200 FRUITLAND PARK 1ST ADD DREAM LAKE LOTS 2, 3 E OF

HWY, BLK C PB 3 PG 13 ORB 5150



AK NUMBER 1431697

12 BY 12 INVESTMENTS LLC

15502 STONEYBROOK WEST PKWY STE 104-144

WINTER GARDEN FL 34787-4767

2020

NOTICE OF PROPOSED PROPERTY TAXES AND PROPOSED OR ADOPTED NON-AD VALOREM ASSESSMENTS

DO NOT PAY THIS IS NOT A BILL

*SEE REVERSE SIDE FOR NON-AD VALOREM ASSESSMENTS AND EXPLANATIONS OF THE COLUMNS BELOW.

For more information concerning this notice, please visit our website at www.lcpafl.org.

	TAXING AUTHORITY TAX INFORMATION								
TAXING AUTHORITY 00F1	PRIOR 2019 TAXABLE VALUE		R FINAL TAX RATE CURRENT 2020 THIS YEAR THIS YEAR THIS YEAR TAXES LAST YEAR TAXABLE VALUE IF NO BUDGET IF PROPOSE		THIS YEAR IF NO BUDGET		RATE AND TAXES HIS YEAR OSED BUDGET IGE IS MADE		
	COLUMN 1	COLUMN 2 RATE	COLUMN 3 TAXES	COLUMN 4	COLUMN 5 RATE	COLUMN 6 TAXES	COLUMN 7 RATE	COLUMN 8 TAXES	
Lake County BCC General Fund	318,116	5.0734	1,613.93	310,600	4.8002	1,490.94	5.0327	1,563.16	
Lake County MSTU Ambulance	318,116	0.4629	147.26	310,600	0.4380	136.04	0.4629	143.78	
Public Schools									
By State Law	318,116	3.8850	1,235.88	310,600	3.6600	1,136.80	3.7010	1,149.53	
By Local Board	318,116	2.9980	953.71	310,600	2.8243	877.23	2.9980	931.18	
City of Fruitland Park	318,116	3.9134	1,244.92	310,600	3.7760	1,172.83	3.9134	1,215.50	
Water Management District									
St Johns Water Mgt Dist	318,116	0.2414	76.79	310,600	0.2287	71.03	0.2287	71.03	
Voter Approved Debt Payments									
Lake County BCC	318,116	0.1100	34.99	310,600	0.1100	34.17	0.1100	34.17	
Independent Special Districts Lake County Water Authority	318,116	0.3557	113.15	310,600	0.3368	104.61	0.3557	110.48	
North Lake Hospital Dist	318,116	0.9500	302.21	310,600	0.8950	277.99	1.0000	310.60	
TOTAL AD VALOR	EM PROPERT	Y TAXES	5,722.84			5,301.64		5,529.43	

PROPERTY APPRAISER VALUE INFORMATION							
	MARKET VALUE ASSESSED VALUE APPLIES TO SCHOOL MILLAGE APPLIES TO NON-SCHOOL MILLAGE APPLIES TO NON-SCHOOL MILLAGE						
PRIOR YEAR 2019	318,116	318,116	318,116				
CURRENT YEAR 2020	310,600	310,600	310,600				

ASSESSMENT REDUCTIONS	APPLIES TO	PRIOR VALUE 2019	CURRENT VALUE 2020
SAVE OUR HOMES	ALL TAXES	0	0
NON-HOMESTEAD 10% CAP	NON-SCHOOL TAXES	0	0
AGRICULTURAL CLASSIFICATION	ALL TAXES	0	0
OTHER	ALL TAXES	0	0
EXEMPTIONS	APPLIES TO	PRIOR VALUE 2019	CURRENT VALUE 2020
FIRST HOMESTEAD	ALL TAXES	0	0
ADDITIONAL HOMESTEAD	NON-SCHOOL TAXES	0	0
LIMITED INCOME SENIOR	COUNTY TAXES	0	0
LIMITED INCOME SENIOR	CITY TAXES	0	0
OTHER	ALL TAXES	0	0

If you feel the market value of the property is inaccurate or does not reflect fair market value as of January 1, 2020 or if you are entitled to an exemption or classification that is not reflected, please contact the

Lake County Property Appraiser's Office at: 320 W. Main St., Suite A Tavares, FL 32778-3831 (352) 253-2150

If the Property Appraiser's Office is unable to resolve the matter as to the market value, classification, or an exemption, you may file a petition for adjustment with the Value Adjustment Board. Petition forms are available from the County Property Appraiser at www.lcpafl.org and must be filed on or before:

TAXING AUTHORITY HEARING INFORMATION						
TAXING AUTHORITY	PUBLIC HEARING DATE, LOCATION AND TIME					
Lake County BCC General Fund Lake County MSTU Ambulance Public Schools City of Fruitland Park St Johns Water Mgt Dist Lake County BCC Lake County Water Authority North Lake Hospital Dist	September 15, 2020 5:05 PM BC September 14, 2020 5:05 PM BO September 10, 2020 6:00 PM Ci September 8, 2020 5:05 PM Vi September 15, 2020 5:05 PM BC September 9, 2020 5:05 PM BC	C Chambers, 315 W Main St C Chambers, 315 W Main St ard Rm, 201 W Burleigh Blvd ty Hall, 506 W Berckman St sit www.sjrwmd.com C Chambers, 315 W Main St C Chambers, 315 W Main St C Chambers, 315 W Main St	Tavares, FL 32778 Tavares, FL 32778 Tavares, FL 32778 Fruitland Park, FL (386)312-2332 Tavares, FL 32778 Tavares, FL 32778 Tavares, FL 32778	34731		

YOUR FINAL TAX BILL MAY CONTAIN NON-AD VALOREM ASSESSMENTS WHICH MAY NOT BE REFLECTED ON THIS NOTICE SUCH AS ASSESSMENTS FOR ROADS, FIRE, GARBAGE, LIGHTING, DRAINAGE, WATER, SEWAGE, OR OTHER GOVERNMENTAL SERVICES AND FACILITIES WHICH MAY BE LEVIED BY YOUR COUNTY, CITY, SPECIAL DISTRICTS OR OTHER TAXING AUTHORITY.

NOTE: Non-ad valorem assessments are placed on this notice at the request of the respective local governing boards. Your tax collector will be including them on the November tax notice. For details on particular non-ad valorem assessments contact the levying local governing boards.

NOTE: Amounts shown on this form do not reflect early payment discounts you may have received or may be eligible to receive. (Discounts are a maximum of 4 percent of the amounts shown on this form).

		NON-AD VALOREM	ASSESSMENTS			
LEVYING AUTHORITY	HEAR	PURPOSE OF ASSESSMENT EARING DATE, TIME, LOCATION, CONTACT		UNITS	RATE	ASSESSMENT
Fruitland Park	Fire Rescue Residential Units	Sept 10, 6:00 PM	506 W Berckman St (352)360-6727	6.00	273.00	1638.00
TOTAL ASSESSM	MENTS				_	1638.00

EXPLANATION OF 'TAXING AUTHORITY TAX INFORMATION' SECTION

COLUMN 1 - "PRIOR TAXABLE VALUE"

This column shows the prior assessed value less all applicable exemptions used in the calculation of taxes for that specific taxing authority.

COLUMNS 2 & 3 - "YOUR FINAL TAX RATE AND TAXES LAST YEAR"

These columns show the tax rate and taxes that applied last year to your property. These amounts were based on budgets adopted last year and your property's previous taxable value.

COLUMN 4 - "CURRENT TAXABLE VALUE"

This column shows the current assessed value less all applicable exemptions used in the calculation of taxes for that specific taxing authority. Various taxable values in this column may indicate the impact of Limited Income Senior or the Additional Homestead Exemption. Current year taxable values are as of January 1, 2020.

COLUMNS 5 & 6 - "YOUR TAX RATE AND TAXES IF NO BUDGET CHANGE IS MADE"

These columns show what your tax rate and taxes will be IF EACH TAXING AUTHORITY MAKES NO CHANGE TO ITS PROPERTY TAX LEVY. These amounts are based on last year's budgets and your current assessment.

COLUMNS 7 & 8 - "YOUR TAX RATE AND TAXES IF PROPOSED BUDGET CHANGE IS MADE"

These columns show what your tax rate and taxes will be this year under the BUDGET ACTUALLY PROPOSED by each taxing authority. The proposal is NOT final and may be amended at the public hearings shown at the top of this notice. The difference between columns 6 and 8 is the tax change proposed by each local taxing authority and is NOT the result of higher assessments.

EXPLANATION OF 'PROPERTY APPRAISER VALUE INFORMATION' SECTION

MARKET (JUST) VALUE: The most probable sale price for a property in a competitive, open market involving a willing buyer and a willing seller.

ASSESSED VALUE: The value of your property after any "assessment reductions" have been applied. This value may also reflect an agricultural classification. If "assessment reductions" are applied or an agricultural classification is granted, the assessed value may be different for School versus Non-School taxing authorities and for the purpose of calculating tax levies.

ASSESSMENT REDUCTION: Properties can receive an assessment reduction for a number of reasons including the Save Our Homes Benefit and the 10% non-homestead property assessment limitation. Agricultural Classification is not an assessment reduction. It is an assessment determined per Florida Statute 193.461.

EXEMPTIONS: Any exemption that impacts your property is listed in this section along with its corresponding exemption value. Specific dollar or percentage reductions in assessed value may be applicable to a property based upon certain qualifications of the property owner. In some cases, an exemption's value may vary depending on the taxing authority. The tax impact of an exemption value may also vary for the same taxing authority, depending on the levy (i.e. operating millage vs. debt service millage).

*REAL ESTATE *
3401 US HIGHWAY 27/441
10 19 24 0003 000 03003
BEG AT MOST SW'LY COR OF LOT 13, VALENCI A TERRACE
SUB, RUN W TO PT 300 FT E OF E



NOTICE OF PROPOSED
PROPERTY TAXES
AND
PROPOSED OR ADOPTED
NON-AD VALOREM ASSESSMENTS

DO NOT PAY THIS IS NOT A BILL

*SEE REVERSE SIDE FOR NON-AD VALOREM ASSESSMENTS AND EXPLANATIONS OF THE COLUMNS BELOW.

For more information concerning this notice, please visit our website at www.lcpafl.org.



AK NUMBER 1740673 FWB INVESTMENTS LTD 8644 US HIGHWAY 441 LEESBURG FL 34788-4009

	TAXING AUTHORITY TAX INFORMATION							
TAXING AUTHORITY 00F2	PRIOR 2019 TAXABLE VALUE		NAL TAX RATE XES LAST YEAR 00F2	CURRENT 2020 TAXABLE VALUE	TH IF No	RATE AND TAXES IIS YEAR O BUDGET GE IS MADE	IF PROP	RATE AND TAXES HIS YEAR OSED BUDGET IGE IS MADE
	COLUMN 1	COLUMN 2 RATE	COLUMN 3 TAXES	COLUMN 4	COLUMN 5 RATE	COLUMN 6 TAXES	COLUMN 7 RATE	COLUMN 8 TAXES
Lake County BCC General Fund	2,545,137	5.0734	12,912.50	2,731,127	4.8002	13,109.96	5.0327	13,744.94
Lake County MSTU Ambulance	2,545,137	0.4629	1,178.14	2,731,127	0.4380	1,196.23	0.4629	1,264.24
Public Schools								
By State Law	2,614,017	3.8850	10,155.46	2,731,127	3.6600	9,995.92	3.7010	10,107.90
By Local Board	2,614,017	2.9980	7,836.82	2,731,127	2.8243	7,713.52	2.9980	8,187.92
City of Fruitland Park	2,545,137	3.9134	9,960.14	2,731,127	3.7760	10,312.74	3.9134	10,687.99
Water Management District								
St Johns Water Mgt Dist	2,545,137	0.2414	614.40	2,731,127	0.2287	624.61	0.2287	624.61
Voter Approved Debt Payments								
Lake County BCC	2,545,137	0.1100	279.97	2,731,127	0.1100	300.42	0.1100	300.42
Independent Special Districts								
Lake County Water Authority	2,545,137	0.3557	905.31	2,731,127	0.3368	919.84	0.3557	971.46
North Lake Hospital Dist	2,545,137	0.9500	2,417.88	2,731,127	0.8950	2,444.36	1.0000	2,731.13
TOTAL AD VALOR	EM PROPERT	Y TAXES	46,260.62			46,617.60		48,620.61

PROPERTY APPRAISER VALUE INFORMATION						
	MARKET VALUE ASSESSED VALUE APPLIES TO SCHOOL MILLAGE APPLIES TO NON-SCHOOL MILLAGE APPLIES TO NON-SCHOOL MILLAGE					
PRIOR YEAR 2019	2,614,017	2,614,017	2,545,137			
CURRENT YEAR 2020	2,731,127	2,731,127	2,731,127			

ASSESSMENT REDUCTIONS	APPLIES TO	PRIOR VALUE 2019	CURRENT VALUE 2020
SAVE OUR HOMES	ALL TAXES	0	0
NON-HOMESTEAD 10% CAP	NON-SCHOOL TAXES	68,880	0
AGRICULTURAL CLASSIFICATION	ALL TAXES	0	0
OTHER	ALL TAXES	0	0
EXEMPTIONS	APPLIES TO	PRIOR VALUE 2019	CURRENT VALUE 2020
FIRST HOMESTEAD	ALL TAXES	0	0
ADDITIONAL HOMESTEAD	NON-SCHOOL TAXES	0	0
LIMITED INCOME SENIOR	COUNTY TAXES	0	0
LIMITED INCOME SENIOR	CITY TAXES	0	0
OTHER	ALL TAXES	0	0

If you feel the market value of the property is inaccurate or does not reflect fair market value as of January 1, 2020 or if you are entitled to an exemption or classification that is not reflected, please contact the

Lake County Property Appraiser's Office at: 320 W. Main St., Suite A Tavares, FL 32778-3831 (352) 253-2150

If the Property Appraiser's Office is unable to resolve the matter as to the market value, classification, or an exemption, you may file a petition for adjustment with the Value Adjustment Board. Petition forms are available from the County Property Appraiser at www.lcpafl.org and must be filed on or before:

	TAXING AUTHORITY HEARING INFORMATION						
TAXING AUTHORITY	PUB	PUBLIC HEARING DATE, LOCATION AND TIME					
Lake County BCC General Fund Lake County MSTU Ambulance Public Schools City of Fruitland Park St Johns Water Mgt Dist Lake County BCC Lake County Water Authority North Lake Hospital Dist	September 15, 2020 5:05 PM September 15, 2020 5:05 PM September 14, 2020 5:05 PM September 10, 2020 6:00 PM September 8, 2020 5:05 PM September 15, 2020 5:05 PM September 9, 2020 5:05 PM September 10, 2020 5:30 PM	BCC Chambers, 315 w Main St BCC Chambers, 315 w Main St Board Rm, 201 w Burleigh Blvd City Hall, 506 w Berckman St Visit www.sjrwmd.com BCC Chambers, 315 w Main St BCC Chambers, 315 w Main St BCC Chambers, 315 w Main St	Tavares, FL 32778 Tavares, FL 32778 Tavares, FL 32778 Fruitland Park, FL (386)312-2332 Tavares, FL 32778 Tavares, FL 32778 Tavares, FL 32778	34731			

YOUR FINAL TAX BILL MAY CONTAIN NON-AD VALOREM ASSESSMENTS WHICH MAY NOT BE REFLECTED ON THIS NOTICE SUCH AS ASSESSMENTS FOR ROADS, FIRE, GARBAGE, LIGHTING, DRAINAGE, WATER, SEWAGE, OR OTHER GOVERNMENTAL SERVICES AND FACILITIES WHICH MAY BE LEVIED BY YOUR COUNTY, CITY, SPECIAL DISTRICTS OR OTHER TAXING AUTHORITY.

NOTE: Non-ad valorem assessments are placed on this notice at the request of the respective local governing boards. Your tax collector will be including them on the November tax notice. For details on particular non-ad valorem assessments contact the levying local governing boards.

NOTE: Amounts shown on this form do not reflect early payment discounts you may have received or may be eligible to receive. (Discounts are a maximum of 4 percent of the amounts shown on this form).

	N	ON-AD VALOREN	M ASSESSMENTS			
LEVYING AUTHORITY		PURPOSE OF ASSESSMENT HEARING DATE, TIME, LOCATION, CONTACT		UNITS	RATE	ASSESSMENT
Fruitland Park	Fire Rescue Non-Residential Units	Sept 10, 6:00 PM	506 W Berckman St (352)360-6727	30072.00	0.103	3097.42
TOTAL ASSESSM	IENTS					3097.42

EXPLANATION OF 'TAXING AUTHORITY TAX INFORMATION' SECTION

COLUMN 1 - "PRIOR TAXABLE VALUE"

This column shows the prior assessed value less all applicable exemptions used in the calculation of taxes for that specific taxing authority.

COLUMNS 2 & 3 - "YOUR FINAL TAX RATE AND TAXES LAST YEAR"

These columns show the tax rate and taxes that applied last year to your property. These amounts were based on budgets adopted last year and your property's previous taxable value.

COLUMN 4 - "CURRENT TAXABLE VALUE"

This column shows the current assessed value less all applicable exemptions used in the calculation of taxes for that specific taxing authority. Various taxable values in this column may indicate the impact of Limited Income Senior or the Additional Homestead Exemption. Current year taxable values are as of January 1, 2020.

COLUMNS 5 & 6 - "YOUR TAX RATE AND TAXES IF NO BUDGET CHANGE IS MADE"

These columns show what your tax rate and taxes will be IF EACH TAXING AUTHORITY MAKES NO CHANGE TO ITS PROPERTY TAX LEVY. These amounts are based on last year's budgets and your current assessment.

COLUMNS 7 & 8 - "YOUR TAX RATE AND TAXES IF PROPOSED BUDGET CHANGE IS MADE"

These columns show what your tax rate and taxes will be this year under the BUDGET ACTUALLY PROPOSED by each taxing authority. The proposal is NOT final and may be amended at the public hearings shown at the top of this notice. The difference between columns 6 and 8 is the tax change proposed by each local taxing authority and is NOT the result of higher assessments.

EXPLANATION OF 'PROPERTY APPRAISER VALUE INFORMATION' SECTION

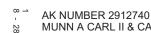
MARKET (JUST) VALUE: The most probable sale price for a property in a competitive, open market involving a willing buyer and a willing seller.

ASSESSED VALUE: The value of your property after any "assessment reductions" have been applied. This value may also reflect an agricultural classification. If "assessment reductions" are applied or an agricultural classification is granted, the assessed value may be different for School versus Non-School taxing authorities and for the purpose of calculating tax levies.

ASSESSMENT REDUCTION: Properties can receive an assessment reduction for a number of reasons including the Save Our Homes Benefit and the 10% non-homestead property assessment limitation. Agricultural Classification is not an assessment reduction. It is an assessment determined per Florida Statute 193.461.

EXEMPTIONS: Any exemption that impacts your property is listed in this section along with its corresponding exemption value. Specific dollar or percentage reductions in assessed value may be applicable to a property based upon certain qualifications of the property owner. In some cases, an exemption's value may vary depending on the taxing authority. The tax impact of an exemption value may also vary for the same taxing authority, depending on the levy (i.e. operating millage vs. debt service millage).

*REAL ESTATE * 2135 US HIGHWAY 441/27 33 18 24 0001 000 08700 BEG AT NE COR RUN S 89DEG 47MIN W 210 FT , S 0DEG 13MIN 30SEC E 756.0 FT ALONG TH



MUNN A CARL II & CAROL DENISE 9536 MID SUMMER LN LEESBURG FL 34788-3698

2020

NOTICE OF PROPOSED
PROPERTY TAXES
AND
PROPOSED OR ADOPTED
NON-AD VALOREM ASSESSMENTS

DO NOT PAY THIS IS NOT A BILL

*SEE REVERSE SIDE FOR NON-AD VALOREM ASSESSMENTS AND EXPLANATIONS OF THE COLUMNS BELOW.

For more information concerning this notice, please visit our website at www.lcpafl.org.

	TAXING AUTHORITY TAX INFORMATION							
TAXING AUTHORITY 00F2	PRIOR 2019 TAXABLE VALUE		INAL TAX RATE XES LAST YEAR 00F2	CURRENT 2020 TAXABLE VALUE	YOUR TAX RATE AND TAXES THIS YEAR IF NO BUDGET CHANGE IS MADE		YOUR TAX RATE AND TAXES THIS YEAR IF PROPOSED BUDGET CHANGE IS MADE	
	COLUMN 1	COLUMN 2 RATE	COLUMN 3 TAXES	COLUMN 4	COLUMN 5 RATE	COLUMN 6 TAXES	COLUMN 7 RATE	COLUMN 8 TAXES
Lake County BCC General Fund Lake County MSTU Ambulance	860,467 860,467	5.0734 0.4629	4,365.49 398.31	917,662 917,662	4.8002 0.4380	4,404.96 401.94	5.0327 0.4629	4,618.32 424.79
Public Schools By State Law By Local Board	860,467 860,467	3.8850 2.9980	3,342.91 2,579.68	917,662 917,662	3.6600 2.8243	3,358.64 2,591.75	3.7010 2.9980	3,396.27 2,751.15
City of Fruitland Park	860,467	3.9134	3,367.35	917,662	3.7760	3,465.09	3.9134	3,591.18
Water Management District St Johns Water Mgt Dist	860,467	0.2414	207.72	917,662	0.2287	209.87	0.2287	209.87
Voter Approved Debt Payments Lake County BCC	860,467	0.1100	94.65	917,662	0.1100	100.94	0.1100	100.94
Independent Special Districts Lake County Water Authority North Lake Hospital Dist	860,467 860,467	0.3557 0.9500	306.07 817.44	917,662 917,662	0.3368 0.8950	309.07 821.31	0.3557 1.0000	326.41 917.66
TOTAL AD VALOR	EM PROPERT	Y TAXES	15,479.62			15,663.57		16,336.59

PROPERTY APPRAISER VALUE INFORMATION						
	MARKET ASSESSED VALUE ASSESSED VALUE VALUE APPLIES TO SCHOOL MILLAGE APPLIES TO NON-SCHOOL MILLAGE					
PRIOR YEAR 2019	860,467	860,467	860,467			
CURRENT YEAR 2020	917,662	917,662	917,662			

ASSESSMENT REDUCTIONS	APPLIES TO	PRIOR VALUE 2019	CURRENT VALUE 2020
SAVE OUR HOMES	ALL TAXES	0	0
NON-HOMESTEAD 10% CAP	NON-SCHOOL TAXES	0	0
AGRICULTURAL CLASSIFICATION	ALL TAXES	0	0
OTHER	ALL TAXES	0	0
EXEMPTIONS	APPLIES TO	PRIOR VALUE 2019	CURRENT VALUE 2020
FIRST HOMESTEAD	ALL TAXES	0	0
ADDITIONAL HOMESTEAD	NON-SCHOOL TAXES	0	0
LIMITED INCOME SENIOR	COUNTY TAXES	0	0
LIMITED INCOME SENIOR	CITY TAXES	0	0
OTHER	ALL TAXES	0	0

If you feel the market value of the property is inaccurate or does not reflect fair market value as of January 1, 2020 or if you are entitled to an exemption or classification that is not reflected, please contact the

Lake County Property Appraiser's Office at: 320 W. Main St., Suite A Tavares, FL 32778-3831 (352) 253-2150

If the Property Appraiser's Office is unable to resolve the matter as to the market value, classification, or an exemption, you may file a petition for adjustment with the Value Adjustment Board. Petition forms are available from the County Property Appraiser at www.lcpafl.org and must be filed on or before:

	TAXING AUTHORITY HEARING INFORMATION						
TAXING AUTHORITY	PUBLIC HEARING DATE, LOCATION AND TIME						
Lake County BCC General Fund Lake County MSTU Ambulance Public Schools City of Fruitland Park St Johns Water Mgt Dist Lake County BCC Lake County Water Authority North Lake Hospital Dist	September 15, 2020 5:05 PM BCC Chambers, 315 W Main St Tavares, FL 32778 September 15, 2020 5:05 PM BCC Chambers, 315 W Main St Tavares, FL 32778 September 14, 2020 5:05 PM Board Rm, 201 W Burleigh Blvd Tavares, FL 32778 September 10, 2020 6:00 PM City Hall, 506 W Berckman St Fruitland Park, FL 34731 September 8, 2020 5:05 PM Visit www.sjrwmd.com (386)312-2332 September 15, 2020 5:05 PM BCC Chambers, 315 W Main St Tavares, FL 32778 September 9, 2020 5:05 PM BCC Chambers, 315 W Main St Tavares, FL 32778 September 10, 2020 5:30 PM BCC Chambers, 315 W Main St Tavares, FL 32778 September 10, 2020 5:30 PM BCC Chambers, 315 W Main St Tavares, FL 32778						

YOUR FINAL TAX BILL MAY CONTAIN NON-AD VALOREM ASSESSMENTS WHICH MAY NOT BE REFLECTED ON THIS NOTICE SUCH AS ASSESSMENTS FOR ROADS, FIRE, GARBAGE, LIGHTING, DRAINAGE, WATER, SEWAGE, OR OTHER GOVERNMENTAL SERVICES AND FACILITIES WHICH MAY BE LEVIED BY YOUR COUNTY, CITY, SPECIAL DISTRICTS OR OTHER TAXING AUTHORITY.

NOTE: Non-ad valorem assessments are placed on this notice at the request of the respective local governing boards. Your tax collector will be including them on the November tax notice. For details on particular non-ad valorem assessments contact the levying local governing boards.

NOTE: Amounts shown on this form do not reflect early payment discounts you may have received or may be eligible to receive. (Discounts are a maximum of 4 percent of the amounts shown on this form).

NON-AD VALOREM ASSESSMENTS						
LEVYING AUTHORITY	PURPOSE OF ASSESSMENT HEARING DATE, TIME, LOCATION, CONTACT			UNITS	RATE	ASSESSMENT
Fruitland Park	Fire Rescue Non-Residential Units	Sept 10, 6:00 PM	506 W Berckman St (352)360-6727	14555.00	0.103	1499.17
TOTAL ASSESSM	ENTS				_	1499.17

EXPLANATION OF 'TAXING AUTHORITY TAX INFORMATION' SECTION

COLUMN 1 - "PRIOR TAXABLE VALUE"

This column shows the prior assessed value less all applicable exemptions used in the calculation of taxes for that specific taxing authority.

COLUMNS 2 & 3 - "YOUR FINAL TAX RATE AND TAXES LAST YEAR"

These columns show the tax rate and taxes that applied last year to your property. These amounts were based on budgets adopted last year and your property's previous taxable value.

COLUMN 4 - "CURRENT TAXABLE VALUE"

This column shows the current assessed value less all applicable exemptions used in the calculation of taxes for that specific taxing authority. Various taxable values in this column may indicate the impact of Limited Income Senior or the Additional Homestead Exemption. Current year taxable values are as of January 1, 2020.

COLUMNS 5 & 6 - "YOUR TAX RATE AND TAXES IF NO BUDGET CHANGE IS MADE"

These columns show what your tax rate and taxes will be IF EACH TAXING AUTHORITY MAKES NO CHANGE TO ITS PROPERTY TAX LEVY. These amounts are based on last year's budgets and your current assessment.

COLUMNS 7 & 8 - "YOUR TAX RATE AND TAXES IF PROPOSED BUDGET CHANGE IS MADE"

These columns show what your tax rate and taxes will be this year under the BUDGET ACTUALLY PROPOSED by each taxing authority. The proposal is NOT final and may be amended at the public hearings shown at the top of this notice. The difference between columns 6 and 8 is the tax change proposed by each local taxing authority and is NOT the result of higher assessments.

EXPLANATION OF 'PROPERTY APPRAISER VALUE INFORMATION' SECTION

MARKET (JUST) VALUE: The most probable sale price for a property in a competitive, open market involving a willing buyer and a willing seller.

ASSESSED VALUE: The value of your property after any "assessment reductions" have been applied. This value may also reflect an agricultural classification. If "assessment reductions" are applied or an agricultural classification is granted, the assessed value may be different for School versus Non-School taxing authorities and for the purpose of calculating tax levies.

ASSESSMENT REDUCTION: Properties can receive an assessment reduction for a number of reasons including the Save Our Homes Benefit and the 10% non-homestead property assessment limitation. Agricultural Classification is not an assessment reduction. It is an assessment determined per Florida Statute 193.461.

EXEMPTIONS: Any exemption that impacts your property is listed in this section along with its corresponding exemption value. Specific dollar or percentage reductions in assessed value may be applicable to a property based upon certain qualifications of the property owner. In some cases, an exemption's value may vary depending on the taxing authority. The tax impact of an exemption value may also vary for the same taxing authority, depending on the levy (i.e. operating millage vs. debt service millage).

*REAL ESTATE *
2501 CITRUS BLVD
10 19 24 0003 000 03401
BEG AT SE COR OF SW 1/4 OF SW 1/4 OF SEC TION 10
TOWNSHIP 19 SOUTH RANGE 24 EAST,

97510 97513 97513 97513 AK NUMBER 1170605

WAL-MART STORES EAST LP
WAL MART PROPERTY TAX DEPT
PO BOX 8050
BENTONVILLE AR 72712-8055

-ՈւոլիվիդորդիլիլիրորդՈւրՈրվիոյոլՈինիկի

2020

NOTICE OF PROPOSED
PROPERTY TAXES
AND
PROPOSED OR ADOPTED
NON-AD VALOREM ASSESSMENTS

DO NOT PAY THIS IS NOT A BILL

*SEE REVERSE SIDE FOR NON-AD VALOREM ASSESSMENTS AND EXPLANATIONS OF THE COLUMNS BELOW.

For more information concerning this notice, please visit our website at www.lcpafl.org.

	TAXING AUTHORITY TAX INFORMATION							
TAXING AUTHORITY 00F1	PRIOR 2019 TAXABLE VALUE		NAL TAX RATE XES LAST YEAR 00F1	CURRENT 2020 TAXABLE VALUE	TI IF N	RATE AND TAXES HIS YEAR O BUDGET IGE IS MADE	YOUR TAX RATE AND TAXES THIS YEAR IF PROPOSED BUDGET CHANGE IS MADE	
	COLUMN 1	COLUMN 2 RATE	COLUMN 3 TAXES	COLUMN 4	COLUMN 5 RATE	COLUMN 6 TAXES	COLUMN 7 RATE	COLUMN 8 TAXES
Lake County BCC General Fund	1,810,964	5.0734	9,187.74	1,945,457	4.8002	9,338.58	5.0327	9,790.90
Lake County MSTU Ambulance	1,810,964	0.4629	838.30	1,945,457	0.4380	852.11	0.4629	900.55
Public Schools								
By State Law	1,906,816	3.8850	7,407.98	1,945,457	3.6600	7,120.37	3.7010	7,200.14
By Local Board	1,906,816	2.9980	5,716.63	1,945,457	2.8243	5,494.55	2.9980	5,832.48
City of Fruitland Park	1,810,964	3.9134	7,087.03	1,945,457	3.7760	7,346.05	3.9134	7,613.35
Water Management District St Johns Water Mgt Dist	1,810,964	0.2414	437.17	1,945,457	0.2287	444.93	0.2287	444.93
Voter Approved Debt Payments								
Lake County BCC	1,810,964	0.1100	199.21	1,945,457	0.1100	214.00	0.1100	214.00
Independent Special Districts								
Lake County Water Authority	1,810,964	0.3557	644.16	1,945,457	0.3368	655.23	0.3557	692.00
North Lake Hospital Dist	1,810,964	0.9500	1,720.42	1,945,457	0.8950	1,741.18	1.0000	1,945.46
TOTAL AD VALOR	EM PROPERT	Y TAXES	33,238.64			33,207.00		34,633.81

PROPERTY APPRAISER VALUE INFORMATION						
	MARKET ASSESSED VALUE ASSESSED VALUE APPLIES TO SCHOOL MILLAGE APPLIES TO NON-SI					
PRIOR YEAR 2019	1,906,816	1,906,816	1,810,964			
CURRENT YEAR 2020	1,945,457	1,945,457	1,945,457			

ASSESSMENT REDUCTIONS	APPLIES TO	PRIOR VALUE 2019	CURRENT VALUE 2020
SAVE OUR HOMES	ALL TAXES	0	0
NON-HOMESTEAD 10% CAP	NON-SCHOOL TAXES	95,852	0
AGRICULTURAL CLASSIFICATION	ALL TAXES	0	0
OTHER	ALL TAXES	0	0
EXEMPTIONS	APPLIES TO	PRIOR VALUE 2019	CURRENT VALUE 2020
FIRST HOMESTEAD	ALL TAXES	0	0
ADDITIONAL HOMESTEAD	NON-SCHOOL TAXES	0	0
LIMITED INCOME SENIOR	COUNTY TAXES	0	0
LIMITED INCOME SENIOR	CITY TAXES	0	0
OTHER	ALL TAXES	0	0

If you feel the market value of the property is inaccurate or does not reflect fair market value as of January 1, 2020 or if you are entitled to an exemption or classification that is not reflected, please contact the

Lake County Property Appraiser's Office at: 320 W. Main St., Suite A Tavares, FL 32778-3831 (352) 253-2150

If the Property Appraiser's Office is unable to resolve the matter as to the market value, classification, or an exemption, you may file a petition for adjustment with the Value Adjustment Board. Petition forms are available from the County Property Appraiser at www.lcpafl.org and must be filed on or before:

TAXING AUTHORITY HEARING INFORMATION						
TAXING AUTHORITY	PUBLIC F	HEARING DATE, LOCATION AND	TIME			
Lake County BCC General Fund Lake County MSTU Ambulance Public Schools City of Fruitland Park St Johns Water Mgt Dist Lake County BCC Lake County Water Authority North Lake Hospital Dist	September 15, 2020 5:05 PM BC September 14, 2020 5:05 PM BO September 10, 2020 6:00 PM Ci September 8, 2020 5:05 PM Vi September 15, 2020 5:05 PM BC September 9, 2020 5:05 PM BC	C Chambers, 315 W Main St C Chambers, 315 W Main St ard Rm, 201 W Burleigh Blvd ty Hall, 506 W Berckman St sit www.sjrwmd.com C Chambers, 315 W Main St C Chambers, 315 W Main St C Chambers, 315 W Main St	Tavares, FL 32778 Tavares, FL 32778 Tavares, FL 32778 Fruitland Park, FL (386)312-2332 Tavares, FL 32778 Tavares, FL 32778 Tavares, FL 32778	34731		

YOUR FINAL TAX BILL MAY CONTAIN NON-AD VALOREM ASSESSMENTS WHICH MAY NOT BE REFLECTED ON THIS NOTICE SUCH AS ASSESSMENTS FOR ROADS, FIRE, GARBAGE, LIGHTING, DRAINAGE, WATER, SEWAGE, OR OTHER GOVERNMENTAL SERVICES AND FACILITIES WHICH MAY BE LEVIED BY YOUR COUNTY, CITY, SPECIAL DISTRICTS OR OTHER TAXING AUTHORITY.

NOTE: Non-ad valorem assessments are placed on this notice at the request of the respective local governing boards. Your tax collector will be including them on the November tax notice. For details on particular non-ad valorem assessments contact the levying local governing boards.

NOTE: Amounts shown on this form do not reflect early payment discounts you may have received or may be eligible to receive. (Discounts are a maximum of 4 percent of the amounts shown on this form).

NON-AD VALOREM ASSESSMENTS						
LEVYING AUTHORITY	PURPOSE OF ASSESSMENT HEARING DATE, TIME, LOCATION, CONTACT				RATE	ASSESSMENT
Fruitland Park	Fire Rescue Non-Residential Units	Sept 10, 6:00 PM	506 W Berckman St (352)360-6727	12671.00	0.103	1305.11
TOTAL ASSESSM	IENTS					1305.11

EXPLANATION OF 'TAXING AUTHORITY TAX INFORMATION' SECTION

COLUMN 1 - "PRIOR TAXABLE VALUE"

This column shows the prior assessed value less all applicable exemptions used in the calculation of taxes for that specific taxing authority.

COLUMNS 2 & 3 - "YOUR FINAL TAX RATE AND TAXES LAST YEAR"

These columns show the tax rate and taxes that applied last year to your property. These amounts were based on budgets adopted last year and your property's previous taxable value.

COLUMN 4 - "CURRENT TAXABLE VALUE"

This column shows the current assessed value less all applicable exemptions used in the calculation of taxes for that specific taxing authority. Various taxable values in this column may indicate the impact of Limited Income Senior or the Additional Homestead Exemption. Current year taxable values are as of January 1, 2020.

COLUMNS 5 & 6 - "YOUR TAX RATE AND TAXES IF NO BUDGET CHANGE IS MADE"

These columns show what your tax rate and taxes will be IF EACH TAXING AUTHORITY MAKES NO CHANGE TO ITS PROPERTY TAX LEVY. These amounts are based on last year's budgets and your current assessment.

COLUMNS 7 & 8 - "YOUR TAX RATE AND TAXES IF PROPOSED BUDGET CHANGE IS MADE"

These columns show what your tax rate and taxes will be this year under the BUDGET ACTUALLY PROPOSED by each taxing authority. The proposal is NOT final and may be amended at the public hearings shown at the top of this notice. The difference between columns 6 and 8 is the tax change proposed by each local taxing authority and is NOT the result of higher assessments.

EXPLANATION OF 'PROPERTY APPRAISER VALUE INFORMATION' SECTION

MARKET (JUST) VALUE: The most probable sale price for a property in a competitive, open market involving a willing buyer and a willing seller.

ASSESSED VALUE: The value of your property after any "assessment reductions" have been applied. This value may also reflect an agricultural classification. If "assessment reductions" are applied or an agricultural classification is granted, the assessed value may be different for School versus Non-School taxing authorities and for the purpose of calculating tax levies.

ASSESSMENT REDUCTION: Properties can receive an assessment reduction for a number of reasons including the Save Our Homes Benefit and the 10% non-homestead property assessment limitation. Agricultural Classification is not an assessment reduction. It is an assessment determined per Florida Statute 193.461.

EXEMPTIONS: Any exemption that impacts your property is listed in this section along with its corresponding exemption value. Specific dollar or percentage reductions in assessed value may be applicable to a property based upon certain qualifications of the property owner. In some cases, an exemption's value may vary depending on the taxing authority. The tax impact of an exemption value may also vary for the same taxing authority, depending on the levy (i.e. operating millage vs. debt service millage).

*REAL ESTATE *
2500 US HWY 441/27
04 19 24 2175 00B 00600
FRUITLAND PARK, ZEPHYR LAKE N 30 FT OF L OT 6, LOTS 7, 8, 9, 10, 11, 12, BLK B PB



AK NUMBER 2919540 CARMEN PROPERTIES LLC 2166 NW 10TH ST OCALA FL 34475-5340

րժիժկներութիկնիիկիկիկիկիկիների անրժրկիների

2020

NOTICE OF PROPOSED
PROPERTY TAXES
AND
PROPOSED OR ADOPTED
NON-AD VALOREM ASSESSMENTS

DO NOT PAY THIS IS NOT A BILL

*SEE REVERSE SIDE FOR NON-AD VALOREM ASSESSMENTS AND EXPLANATIONS OF THE COLUMNS BELOW.

For more information concerning this notice, please visit our website at www.lcpafl.org.

	TAXING AUTHORITY TAX INFORMATION							
TAXING AUTHORITY 00F1	PRIOR 2019 TAXABLE VALUE		R FINAL TAX RATE CURRENT 20 TAXABLE VAL 00F1		THIS YEAR		YOUR TAX RATE AND TAXES THIS YEAR IF PROPOSED BUDGET CHANGE IS MADE	
	COLUMN 1	COLUMN 2 RATE	COLUMN 3 TAXES	COLUMN 4	COLUMN 5 RATE	COLUMN 6 TAXES	COLUMN 7 RATE	COLUMN 8 TAXES
Lake County BCC General Fund Lake County MSTU Ambulance	950,407 950,407	5.0734 0.4629	4,821.79 439.94	1,045,448 1,045,448	4.8002 0.4380	5,018.36 457.91	5.0327 0.4629	5,261.43 483.94
Public Schools By State Law By Local Board	1,061,489 1,061,489	3.8850 2.9980	4,123.88 3,182.34	1,120,769 1,120,769	3.6600 2.8243	4,102.01 3,165.39	3.7010 2.9980	4,147.97 3,360.07
City of Fruitland Park	950,407	3.9134	3,719.32	1,045,448	3.7760	3,947.61	3.9134	4,091.26
Water Management District St Johns Water Mgt Dist	950,407	0.2414	229.43	1,045,448	0.2287	239.09	0.2287	239.09
Voter Approved Debt Payments Lake County BCC	950,407	0.1100	104.54	1,045,448	0.1100	115.00	0.1100	115.00
Independent Special Districts Lake County Water Authority North Lake Hospital Dist	950,407 950,407	0.3557 0.9500	338.06 902.89	1,045,448 1,045,448	0.3368 0.8950	352.11 935.68	0.3557 1.0000	371.87 1,045.45
TOTAL AD VALOR	EM PROPERT	Y TAXES	17,862.19			18,333.16		19,116.08

PROPERTY APPRAISER VALUE INFORMATION						
	MARKET VALUE	ASSESSED VALUE APPLIES TO SCHOOL MILLAGE	ASSESSED VALUE APPLIES TO NON-SCHOOL MILLAGE			
PRIOR YEAR 2019	1,061,489	1,061,489	950,407			
CURRENT YEAR 2020	1,120,769	1,120,769	1,045,448			

ASSESSMENT REDUCTIONS	APPLIES TO	PRIOR VALUE 2019	CURRENT VALUE 2020
SAVE OUR HOMES	ALL TAXES	0	0
NON-HOMESTEAD 10% CAP	NON-SCHOOL TAXES	111,082	75,321
AGRICULTURAL CLASSIFICATION	ALL TAXES	0	0
OTHER	ALL TAXES	0	0
EXEMPTIONS	APPLIES TO	PRIOR VALUE 2019	CURRENT VALUE 2020
FIRST HOMESTEAD	ALL TAXES	0	0
ADDITIONAL HOMESTEAD	NON-SCHOOL TAXES	0	0
LIMITED INCOME SENIOR	COUNTY TAXES	0	0
LIMITED INCOME SENIOR	CITY TAXES	0	0
OTHER	ALL TAXES	0	0

If you feel the market value of the property is inaccurate or does not reflect fair market value as of January 1, 2020 or if you are entitled to an exemption or classification that is not reflected, please contact the

Lake County Property Appraiser's Office at: 320 W. Main St., Suite A Tavares, FL 32778-3831 (352) 253-2150

If the Property Appraiser's Office is unable to resolve the matter as to the market value, classification, or an exemption, you may file a petition for adjustment with the Value Adjustment Board. Petition forms are available from the County Property Appraiser at www.lcpafl.org and must be filed on or before:

TAXING AUTHORITY HEARING INFORMATION						
TAXING AUTHORITY	PUBLIC F	HEARING DATE, LOCATION AND	TIME			
Lake County BCC General Fund Lake County MSTU Ambulance Public Schools City of Fruitland Park St Johns Water Mgt Dist Lake County BCC Lake County Water Authority North Lake Hospital Dist	September 15, 2020 5:05 PM BC September 14, 2020 5:05 PM BO September 10, 2020 6:00 PM Ci September 8, 2020 5:05 PM Vi September 15, 2020 5:05 PM BC September 9, 2020 5:05 PM BC	C Chambers, 315 W Main St C Chambers, 315 W Main St ard Rm, 201 W Burleigh Blvd ty Hall, 506 W Berckman St sit www.sjrwmd.com C Chambers, 315 W Main St C Chambers, 315 W Main St C Chambers, 315 W Main St	Tavares, FL 32778 Tavares, FL 32778 Tavares, FL 32778 Fruitland Park, FL (386)312-2332 Tavares, FL 32778 Tavares, FL 32778 Tavares, FL 32778	34731		

YOUR FINAL TAX BILL MAY CONTAIN NON-AD VALOREM ASSESSMENTS WHICH MAY NOT BE REFLECTED ON THIS NOTICE SUCH AS ASSESSMENTS FOR ROADS, FIRE, GARBAGE, LIGHTING, DRAINAGE, WATER, SEWAGE, OR OTHER GOVERNMENTAL SERVICES AND FACILITIES WHICH MAY BE LEVIED BY YOUR COUNTY, CITY, SPECIAL DISTRICTS OR OTHER TAXING AUTHORITY.

NOTE: Non-ad valorem assessments are placed on this notice at the request of the respective local governing boards. Your tax collector will be including them on the November tax notice. For details on particular non-ad valorem assessments contact the levying local governing boards.

NOTE: Amounts shown on this form do not reflect early payment discounts you may have received or may be eligible to receive. (Discounts are a maximum of 4 percent of the amounts shown on this form).

	N	ON-AD VALOREN	M ASSESSMENTS			
LEVYING AUTHORITY	PURPOSE OF ASSESSMENT HEARING DATE, TIME, LOCATION, CONTACT			UNITS	RATE	ASSESSMENT
Fruitland Park Fruitland Park	Fire Rescue Non-Residential Units Fire Rescue Residential Units	Sept 10, 6:00 PM Sept 10, 6:00 PM	506 W Berckman St (352)360-6727 506 W Berckman St (352)360-6727	10445.00 4.00	0.103 273.00	
TOTAL ASSESSM	ENTS					2167.84

EXPLANATION OF 'TAXING AUTHORITY TAX INFORMATION' SECTION

COLUMN 1 - "PRIOR TAXABLE VALUE"

This column shows the prior assessed value less all applicable exemptions used in the calculation of taxes for that specific taxing authority.

COLUMNS 2 & 3 - "YOUR FINAL TAX RATE AND TAXES LAST YEAR"

These columns show the tax rate and taxes that applied last year to your property. These amounts were based on budgets adopted last year and your property's previous taxable value.

COLUMN 4 - "CURRENT TAXABLE VALUE"

This column shows the current assessed value less all applicable exemptions used in the calculation of taxes for that specific taxing authority. Various taxable values in this column may indicate the impact of Limited Income Senior or the Additional Homestead Exemption. Current year taxable values are as of January 1, 2020.

COLUMNS 5 & 6 - "YOUR TAX RATE AND TAXES IF NO BUDGET CHANGE IS MADE"

These columns show what your tax rate and taxes will be IF EACH TAXING AUTHORITY MAKES NO CHANGE TO ITS PROPERTY TAX LEVY. These amounts are based on last year's budgets and your current assessment.

COLUMNS 7 & 8 - "YOUR TAX RATE AND TAXES IF PROPOSED BUDGET CHANGE IS MADE"

These columns show what your tax rate and taxes will be this year under the BUDGET ACTUALLY PROPOSED by each taxing authority. The proposal is NOT final and may be amended at the public hearings shown at the top of this notice. The difference between columns 6 and 8 is the tax change proposed by each local taxing authority and is NOT the result of higher assessments.

EXPLANATION OF 'PROPERTY APPRAISER VALUE INFORMATION' SECTION

MARKET (JUST) VALUE: The most probable sale price for a property in a competitive, open market involving a willing buyer and a willing seller.

ASSESSED VALUE: The value of your property after any "assessment reductions" have been applied. This value may also reflect an agricultural classification. If "assessment reductions" are applied or an agricultural classification is granted, the assessed value may be different for School versus Non-School taxing authorities and for the purpose of calculating tax levies.

ASSESSMENT REDUCTION: Properties can receive an assessment reduction for a number of reasons including the Save Our Homes Benefit and the 10% non-homestead property assessment limitation. Agricultural Classification is not an assessment reduction. It is an assessment determined per Florida Statute 193.461.

EXEMPTIONS: Any exemption that impacts your property is listed in this section along with its corresponding exemption value. Specific dollar or percentage reductions in assessed value may be applicable to a property based upon certain qualifications of the property owner. In some cases, an exemption's value may vary depending on the taxing authority. The tax impact of an exemption value may also vary for the same taxing authority, depending on the levy (i.e. operating millage vs. debt service millage).

*REAL ESTATE *
2500 US HWY 441/27
04 19 24 2175 00B 00600
FRUITLAND PARK, ZEPHYR LAKE N 30 FT OF L OT 6, LOTS 7, 8, 9, 10, 11, 12, BLK B PB



AK NUMBER 2919540 CARMEN PROPERTIES LLC 2166 NW 10TH ST OCALA FL 34475

2020

NOTICE OF PROPOSED
PROPERTY TAXES
AND
PROPOSED OR ADOPTED
NON-AD VALOREM ASSESSMENTS

DO NOT PAY THIS IS NOT A BILL

*SEE REVERSE SIDE FOR NON-AD VALOREM ASSESSMENTS AND EXPLANATIONS OF THE COLUMNS BELOW.

For more information concerning this notice, please visit our website at www.lcpafl.org.

	TAXING AUTHORITY TAX INFORMATION							
TAXING AUTHORITY 00F1	PRIOR 2019 TAXABLE VALUE		YOUR FINAL TAX RATE CURRENT 2020 THIS YEAR		THIS YEAR (ABLE VALUE IF NO BUDGET		IF PROP	RATE AND TAXES HIS YEAR OSED BUDGET IGE IS MADE
	COLUMN 1	COLUMN 2 RATE	COLUMN 3 TAXES	COLUMN 4	COLUMN 5 RATE	COLUMN 6 TAXES	COLUMN 7 RATE	COLUMN 8 TAXES
Lake County BCC General Fund Lake County MSTU Ambulance	950,407 950,407	5.0734 0.4629	4,821.79 439.94	1,045,448 1,045,448	4.8002 0.4380	5,018.36 457.91	5.0327 0.4629	5,261.43 483.94
Public Schools By State Law By Local Board	1,061,489 1,061,489	3.8850 2.9980	4,123.88 3,182.34	1,120,769 1,120,769	3.6600 2.8243	4,102.01 3,165.39	3.7010 2.9980	4,147.97 3,360.07
City of Fruitland Park	950,407	3.9134	3,719.32	1,045,448	3.7760	3,947.61	3.9134	4,091.26
Water Management District St Johns Water Mgt Dist	950,407	0.2414	229.43	1,045,448	0.2287	239.09	0.2287	239.09
Voter Approved Debt Payments Lake County BCC	950,407	0.1100	104.54	1,045,448	0.1100	115.00	0.1100	115.00
Independent Special Districts Lake County Water Authority North Lake Hospital Dist	950,407 950,407	0.3557 0.9500	338.06 902.89	1,045,448 1,045,448	0.3368 0.8950	352.11 935.68	0.3557 1.0000	371.87 1,045.45
TOTAL AD VALOR	EM PROPERT	Y TAXES	17,862.19			18,333.16		19,116.08

PROPERTY APPRAISER VALUE INFORMATION								
	MARKET VALUE ASSESSED VALUE APPLIES TO SCHOOL MILLAGE ASSESSED VALUE APPLIES TO NON-SCHOOL MILLAGE							
PRIOR YEAR 2019	1,061,489	1,061,489	950,407					
CURRENT YEAR 2020	1,120,769	1,120,769	1,045,448					

ASSESSMENT REDUCTIONS	APPLIES TO	PRIOR VALUE 2019	CURRENT VALUE 2020
SAVE OUR HOMES	ALL TAXES	0	0
NON-HOMESTEAD 10% CAP	NON-SCHOOL TAXES	111,082	75,321
AGRICULTURAL CLASSIFICATION	ALL TAXES	0	0
OTHER	ALL TAXES	0	0
EXEMPTIONS	APPLIES TO	PRIOR VALUE 2019	CURRENT VALUE 2020
FIRST HOMESTEAD	ALL TAXES	0	0
ADDITIONAL HOMESTEAD	NON-SCHOOL TAXES	0	0
LIMITED INCOME SENIOR	COUNTY TAXES	0	0
LIMITED INCOME SENIOR	CITY TAXES	0	0
OTHER	ALL TAXES	0	0

If you feel the market value of the property is inaccurate or does not reflect fair market value as of January 1, 2020 or if you are entitled to an exemption or classification that is not reflected, please contact the

Lake County Property Appraiser's Office at: 320 W. Main St., Suite A Tavares, FL 32778-3831 (352) 253-2150

If the Property Appraiser's Office is unable to resolve the matter as to the market value, classification, or an exemption, you may file a petition for adjustment with the Value Adjustment Board. Petition forms are available from the County Property Appraiser at www.lcpafl.org and must be filed on or before:

	TAXING AUTHORITY HEARING INFORMATION							
TAXING AUTHORITY	PUBLIC HEARING DATE, LOCATION AND TIME							
Lake County BCC General Fund Lake County MSTU Ambulance Public Schools City of Fruitland Park St Johns Water Mgt Dist Lake County BCC Lake County Water Authority North Lake Hospital Dist	September 15, 2020 5:05 PM BC September 14, 2020 5:05 PM BO September 10, 2020 6:00 PM Ci September 8, 2020 5:05 PM Vi September 15, 2020 5:05 PM BC September 9, 2020 5:05 PM BC	C Chambers, 315 W Main St C Chambers, 315 W Main St ard Rm, 201 W Burleigh Blvd ty Hall, 506 W Berckman St sit www.sjrwmd.com C Chambers, 315 W Main St C Chambers, 315 W Main St C Chambers, 315 W Main St	Tavares, FL 32778 Tavares, FL 32778 Tavares, FL 32778 Fruitland Park, FL (386)312-2332 Tavares, FL 32778 Tavares, FL 32778 Tavares, FL 32778	34731				

YOUR FINAL TAX BILL MAY CONTAIN NON-AD VALOREM ASSESSMENTS WHICH MAY NOT BE REFLECTED ON THIS NOTICE SUCH AS ASSESSMENTS FOR ROADS, FIRE, GARBAGE, LIGHTING, DRAINAGE, WATER, SEWAGE, OR OTHER GOVERNMENTAL SERVICES AND FACILITIES WHICH MAY BE LEVIED BY YOUR COUNTY, CITY, SPECIAL DISTRICTS OR OTHER TAXING AUTHORITY.

NOTE: Non-ad valorem assessments are placed on this notice at the request of the respective local governing boards. Your tax collector will be including them on the November tax notice. For details on particular non-ad valorem assessments contact the levying local governing boards.

NOTE: Amounts shown on this form do not reflect early payment discounts you may have received or may be eligible to receive. (Discounts are a maximum of 4 percent of the amounts shown on this form).

	N	ON-AD VALOREN	M ASSESSMENTS			
LEVYING AUTHORITY		PURPOSE OF ASSESSMENT HEARING DATE, TIME, LOCATION, CONTACT				ASSESSMENT
Fruitland Park Fruitland Park	Fire Rescue Non-Residential Units Fire Rescue Residential Units	Sept 10, 6:00 PM Sept 10, 6:00 PM	506 W Berckman St (352)360-6727 506 W Berckman St (352)360-6727	10445.00 4.00	0.103 273.00	
TOTAL ASSESSM	ENTS					2167.84

EXPLANATION OF 'TAXING AUTHORITY TAX INFORMATION' SECTION

COLUMN 1 - "PRIOR TAXABLE VALUE"

This column shows the prior assessed value less all applicable exemptions used in the calculation of taxes for that specific taxing authority.

COLUMNS 2 & 3 - "YOUR FINAL TAX RATE AND TAXES LAST YEAR"

These columns show the tax rate and taxes that applied last year to your property. These amounts were based on budgets adopted last year and your property's previous taxable value.

COLUMN 4 - "CURRENT TAXABLE VALUE"

This column shows the current assessed value less all applicable exemptions used in the calculation of taxes for that specific taxing authority. Various taxable values in this column may indicate the impact of Limited Income Senior or the Additional Homestead Exemption. Current year taxable values are as of January 1, 2020.

COLUMNS 5 & 6 - "YOUR TAX RATE AND TAXES IF NO BUDGET CHANGE IS MADE"

These columns show what your tax rate and taxes will be IF EACH TAXING AUTHORITY MAKES NO CHANGE TO ITS PROPERTY TAX LEVY. These amounts are based on last year's budgets and your current assessment.

COLUMNS 7 & 8 - "YOUR TAX RATE AND TAXES IF PROPOSED BUDGET CHANGE IS MADE"

These columns show what your tax rate and taxes will be this year under the BUDGET ACTUALLY PROPOSED by each taxing authority. The proposal is NOT final and may be amended at the public hearings shown at the top of this notice. The difference between columns 6 and 8 is the tax change proposed by each local taxing authority and is NOT the result of higher assessments.

EXPLANATION OF 'PROPERTY APPRAISER VALUE INFORMATION' SECTION

MARKET (JUST) VALUE: The most probable sale price for a property in a competitive, open market involving a willing buyer and a willing seller.

ASSESSED VALUE: The value of your property after any "assessment reductions" have been applied. This value may also reflect an agricultural classification. If "assessment reductions" are applied or an agricultural classification is granted, the assessed value may be different for School versus Non-School taxing authorities and for the purpose of calculating tax levies.

ASSESSMENT REDUCTION: Properties can receive an assessment reduction for a number of reasons including the Save Our Homes Benefit and the 10% non-homestead property assessment limitation. Agricultural Classification is not an assessment reduction. It is an assessment determined per Florida Statute 193.461.

EXEMPTIONS: Any exemption that impacts your property is listed in this section along with its corresponding exemption value. Specific dollar or percentage reductions in assessed value may be applicable to a property based upon certain qualifications of the property owner. In some cases, an exemption's value may vary depending on the taxing authority. The tax impact of an exemption value may also vary for the same taxing authority, depending on the levy (i.e. operating millage vs. debt service millage).

*REAL ESTATE *
203 EAST BERCKMAN ST #1
09 19 24 0400 024 00002
FRUITLAND PARK N 200 FT OF W 120 FT OF B LK 24 PB 3
PGS 8-9 ORB 2766 PG 898



AK NUMBER 1793718 SUKHAI GANESH & DAANEESHWARI

11912 FALCON CRST CLERMONT FL 34711-7683

2020

NOTICE OF PROPOSED
PROPERTY TAXES
AND
PROPOSED OR ADOPTED
NON-AD VALOREM ASSESSMENTS

DO NOT PAY THIS IS NOT A BILL

*SEE REVERSE SIDE FOR NON-AD VALOREM ASSESSMENTS AND EXPLANATIONS OF THE COLUMNS BELOW.

For more information concerning this notice, please visit our website at www.lcpafl.org.

	TAXING AUTHORITY TAX INFORMATION							
TAXING AUTHORITY 00F1	PRIOR 2019 TAXABLE VALUE			YOUR TAX RATE AND TAXES THIS YEAR IF PROPOSED BUDGET CHANGE IS MADE				
	COLUMN 1	COLUMN 2 RATE	COLUMN 3 TAXES	COLUMN 4	COLUMN 5 RATE	COLUMN 6 TAXES	COLUMN 7 RATE	COLUMN 8 TAXES
Lake County BCC General Fund	77,729	5.0734	394.35	85,502	4.8002	410.43	5.0327	430.31
Lake County MSTU Ambulance	77,729	0.4629	35.98	85,502	0.4380	37.45	0.4629	39.58
Public Schools								
By State Law	77,729	3.8850	301.98	115,509	3.6600	422.76	3.7010	427.50
By Local Board	77,729	2.9980	233.03	115,509	2.8243	326.23	2.9980	346.30
City of Fruitland Park	77,729	3.9134	304.18	85,502	3.7760	322.86	3.9134	334.60
Water Management District								
St Johns Water Mgt Dist	77,729	0.2414	18.76	85,502	0.2287	19.55	0.2287	19.55
Voter Approved Debt Payments								
Lake County BCC	77,729	0.1100	8.55	85,502	0.1100	9.41	0.1100	9.41
Independent Special Districts								
Lake County Water Authority	77,729	0.3557	27.65	85,502	0.3368	28.80	0.3557	30.41
North Lake Hospital Dist	77,729	0.9500	73.84	85,502	0.8950	76.52	1.0000	85.50
TOTAL AD VALOR	EM PROPERT	Y TAXES	1,398.32			1,654.01		1,723.16

PROPERTY APPRAISER VALUE INFORMATION								
	MARKET VALUE ASSESSED VALUE APPLIES TO SCHOOL MILLAGE APPLIES TO NON-SCHOOL MILLAGE							
PRIOR YEAR 2019	77,729	77,729	77,729					
CURRENT YEAR 2020	115,509	115,509	85,502					

ASSESSMENT REDUCTIONS	APPLIES TO	PRIOR VALUE 2019	CURRENT VALUE 2020
SAVE OUR HOMES	ALL TAXES	0	0
NON-HOMESTEAD 10% CAP	NON-SCHOOL TAXES	0	30,007
AGRICULTURAL CLASSIFICATION	ALL TAXES	0	0
OTHER	ALL TAXES	0	0
EXEMPTIONS	APPLIES TO	PRIOR VALUE 2019	CURRENT VALUE 2020
FIRST HOMESTEAD	ALL TAXES	0	0
ADDITIONAL HOMESTEAD	NON-SCHOOL TAXES	0	0
LIMITED INCOME SENIOR	COUNTY TAXES	0	0
LIMITED INCOME SENIOR	CITY TAXES	0	0
OTHER	ALL TAXES	0	0

If you feel the market value of the property is inaccurate or does not reflect fair market value as of January 1, 2020 or if you are entitled to an exemption or classification that is not reflected, please contact the

Lake County Property Appraiser's Office at: 320 W. Main St., Suite A Tavares, FL 32778-3831 (352) 253-2150

If the Property Appraiser's Office is unable to resolve the matter as to the market value, classification, or an exemption, you may file a petition for adjustment with the Value Adjustment Board. Petition forms are available from the County Property Appraiser at www.lcpafl.org and must be filed on or before:

	TAXING AUTHORITY HEARING INFORMATION							
TAXING AUTHORITY	PUBLIC HEARING DATE, LOCATION AND TIME							
Lake County BCC General Fund Lake County MSTU Ambulance Public Schools City of Fruitland Park St Johns Water Mgt Dist Lake County BCC Lake County Water Authority North Lake Hospital Dist	September 15, 2020 5:05 PM BC September 14, 2020 5:05 PM BO September 10, 2020 6:00 PM Ci September 8, 2020 5:05 PM Vi September 15, 2020 5:05 PM BC September 9, 2020 5:05 PM BC	C Chambers, 315 W Main St C Chambers, 315 W Main St ard Rm, 201 W Burleigh Blvd ty Hall, 506 W Berckman St sit www.sjrwmd.com C Chambers, 315 W Main St C Chambers, 315 W Main St C Chambers, 315 W Main St	Tavares, FL 32778 Tavares, FL 32778 Tavares, FL 32778 Fruitland Park, FL (386)312-2332 Tavares, FL 32778 Tavares, FL 32778 Tavares, FL 32778	34731				

YOUR FINAL TAX BILL MAY CONTAIN NON-AD VALOREM ASSESSMENTS WHICH MAY NOT BE REFLECTED ON THIS NOTICE SUCH AS ASSESSMENTS FOR ROADS, FIRE, GARBAGE, LIGHTING, DRAINAGE, WATER, SEWAGE, OR OTHER GOVERNMENTAL SERVICES AND FACILITIES WHICH MAY BE LEVIED BY YOUR COUNTY, CITY, SPECIAL DISTRICTS OR OTHER TAXING AUTHORITY.

NOTE: Non-ad valorem assessments are placed on this notice at the request of the respective local governing boards. Your tax collector will be including them on the November tax notice. For details on particular non-ad valorem assessments contact the levying local governing boards.

NOTE: Amounts shown on this form do not reflect early payment discounts you may have received or may be eligible to receive. (Discounts are a maximum of 4 percent of the amounts shown on this form).

	NON-AD VALOREM ASSESSMENTS								
LEVYING AUTHORITY	HEAR	PURPOSE OF ASSESSMENT HEARING DATE, TIME, LOCATION, CONTACT							
Fruitland Park	Fire Rescue Residential Units	Sept 10, 6:00 PM	506 W Berckman St (352)360-6727	4.00	273.00	1092.00			
TOTAL ASSESSM	MENTS					1092.00			

EXPLANATION OF 'TAXING AUTHORITY TAX INFORMATION' SECTION

COLUMN 1 - "PRIOR TAXABLE VALUE"

This column shows the prior assessed value less all applicable exemptions used in the calculation of taxes for that specific taxing authority.

COLUMNS 2 & 3 - "YOUR FINAL TAX RATE AND TAXES LAST YEAR"

These columns show the tax rate and taxes that applied last year to your property. These amounts were based on budgets adopted last year and your property's previous taxable value.

COLUMN 4 - "CURRENT TAXABLE VALUE"

This column shows the current assessed value less all applicable exemptions used in the calculation of taxes for that specific taxing authority. Various taxable values in this column may indicate the impact of Limited Income Senior or the Additional Homestead Exemption. Current year taxable values are as of January 1, 2020.

COLUMNS 5 & 6 - "YOUR TAX RATE AND TAXES IF NO BUDGET CHANGE IS MADE"

These columns show what your tax rate and taxes will be IF EACH TAXING AUTHORITY MAKES NO CHANGE TO ITS PROPERTY TAX LEVY. These amounts are based on last year's budgets and your current assessment.

COLUMNS 7 & 8 - "YOUR TAX RATE AND TAXES IF PROPOSED BUDGET CHANGE IS MADE"

These columns show what your tax rate and taxes will be this year under the BUDGET ACTUALLY PROPOSED by each taxing authority. The proposal is NOT final and may be amended at the public hearings shown at the top of this notice. The difference between columns 6 and 8 is the tax change proposed by each local taxing authority and is NOT the result of higher assessments.

EXPLANATION OF 'PROPERTY APPRAISER VALUE INFORMATION' SECTION

MARKET (JUST) VALUE: The most probable sale price for a property in a competitive, open market involving a willing buyer and a willing seller.

ASSESSED VALUE: The value of your property after any "assessment reductions" have been applied. This value may also reflect an agricultural classification. If "assessment reductions" are applied or an agricultural classification is granted, the assessed value may be different for School versus Non-School taxing authorities and for the purpose of calculating tax levies.

ASSESSMENT REDUCTION: Properties can receive an assessment reduction for a number of reasons including the Save Our Homes Benefit and the 10% non-homestead property assessment limitation. Agricultural Classification is not an assessment reduction. It is an assessment determined per Florida Statute 193.461.

EXEMPTIONS: Any exemption that impacts your property is listed in this section along with its corresponding exemption value. Specific dollar or percentage reductions in assessed value may be applicable to a property based upon certain qualifications of the property owner. In some cases, an exemption's value may vary depending on the taxing authority. The tax impact of an exemption value may also vary for the same taxing authority, depending on the levy (i.e. operating millage vs. debt service millage).

*REAL ESTATE *
406 ACORN CIR
10 19 24 0500 000 00400
FRUITLAND PARK, SPRINGTREE SUB UNIT 1 LO T 4 PB 23
PG 36 ORB 2626 PG 671



AK NUMBER 1793831 SUKHAI GANESH & DAANEESHWARI 11912 FALCON CREST CLERMONT FL 34711

2020

NOTICE OF PROPOSED
PROPERTY TAXES
AND
PROPOSED OR ADOPTED
NON-AD VALOREM ASSESSMENTS

DO NOT PAY THIS IS NOT A BILL

*SEE REVERSE SIDE FOR NON-AD VALOREM ASSESSMENTS AND EXPLANATIONS OF THE COLUMNS BELOW.

For more information concerning this notice, please visit our website at www.lcpafl.org.

	TAXING AUTHORITY TAX INFORMATION									
TAXING AUTHORITY 00F2	PRIOR 2019 TAXABLE VALUE		INAL TAX RATE CURRENT 2020 THIS YEAR		YOUR FINAL TAX RATE AND TAXES LAST YEAR 00F2		IF NO BUDGET		IF PROP	RATE AND TAXES HIS YEAR OSED BUDGET IGE IS MADE
	COLUMN 1	COLUMN 2 RATE	COLUMN 3 TAXES	COLUMN 4	COLUMN 5 RATE	COLUMN 6 TAXES	COLUMN 7 RATE	COLUMN 8 TAXES		
Lake County BCC General Fund	135,822	5.0734	689.08	135,822	4.8002	651.97	5.0327	683.55		
Lake County MSTU Ambulance	135,822	0.4629	62.87	135,822	0.4380	59.49	0.4629	62.87		
Public Schools										
By State Law	135,822	3.8850	527.67	135,822	3.6600	497.11	3.7010	502.68		
By Local Board	135,822	2.9980	407.19	135,822	2.8243	383.60	2.9980	407.19		
City of Fruitland Park	135,822	3.9134	531.53	135,822	3.7760	512.86	3.9134	531.53		
Water Management District St Johns Water Mgt Dist	135,822	0.2414	32.79	135,822	0.2287	31.06	0.2287	31.06		
Voter Approved Debt Payments Lake County BCC	135,822	0.1100	14.94	135,822	0.1100	14.94	0.1100	14.94		
Independent Special Districts										
Lake County Water Authority	135,822	0.3557	48.31	135,822	0.3368	45.74	0.3557	48.31		
North Lake Hospital Dist	135,822	0.9500	129.03	135,822	0.8950	121.56	1.0000	135.82		
TOTAL AD VALOR	EM PROPERT	Y TAXES	2,443.41			2,318.33		2,417.95		

PROPERTY APPRAISER VALUE INFORMATION								
	MARKET ASSESSED VALUE APPLIES TO SCHOOL MILLAGE ASSESSED VALUE APPLIES TO NON-SCHOOL MILLAGE							
PRIOR YEAR 2019	135,822	135,822	135,822					
CURRENT YEAR 2020	135,822	135,822	135,822					

ASSESSMENT REDUCTIONS	APPLIES TO	PRIOR VALUE 2019	CURRENT VALUE 2020
SAVE OUR HOMES	ALL TAXES	0	0
NON-HOMESTEAD 10% CAP	NON-SCHOOL TAXES	0	0
AGRICULTURAL CLASSIFICATION	ALL TAXES	0	0
OTHER	ALL TAXES	0	0
EXEMPTIONS	APPLIES TO	PRIOR VALUE 2019	CURRENT VALUE 2020
FIRST HOMESTEAD	ALL TAXES	0	0
ADDITIONAL HOMESTEAD	NON-SCHOOL TAXES	0	0
LIMITED INCOME SENIOR	COUNTY TAXES	0	0
LIMITED INCOME SENIOR	CITY TAXES	0	0
OTHER	ALL TAXES	0	0

If you feel the market value of the property is inaccurate or does not reflect fair market value as of January 1, 2020 or if you are entitled to an exemption or classification that is not reflected, please contact the

Lake County Property Appraiser's Office at: 320 W. Main St., Suite A Tavares, FL 32778-3831 (352) 253-2150

If the Property Appraiser's Office is unable to resolve the matter as to the market value, classification, or an exemption, you may file a petition for adjustment with the Value Adjustment Board. Petition forms are available from the County Property Appraiser at www.lcpafl.org and must be filed on or before:

TAXING AUTHORITY HEARING INFORMATION					
TAXING AUTHORITY	PUBLIC F	HEARING DATE, LOCATION AND	TIME		
Lake County BCC General Fund Lake County MSTU Ambulance Public Schools City of Fruitland Park St Johns Water Mgt Dist Lake County BCC Lake County Water Authority North Lake Hospital Dist	September 15, 2020 5:05 PM BC September 14, 2020 5:05 PM BO September 10, 2020 6:00 PM Ci September 8, 2020 5:05 PM Vi September 15, 2020 5:05 PM BC September 9, 2020 5:05 PM BC	C Chambers, 315 W Main St C Chambers, 315 W Main St ard Rm, 201 W Burleigh Blvd ty Hall, 506 W Berckman St sit www.sjrwmd.com C Chambers, 315 W Main St C Chambers, 315 W Main St C Chambers, 315 W Main St	Tavares, FL 32778 Tavares, FL 32778 Tavares, FL 32778 Fruitland Park, FL (386)312-2332 Tavares, FL 32778 Tavares, FL 32778 Tavares, FL 32778	34731	

YOUR FINAL TAX BILL MAY CONTAIN NON-AD VALOREM ASSESSMENTS WHICH MAY NOT BE REFLECTED ON THIS NOTICE SUCH AS ASSESSMENTS FOR ROADS, FIRE, GARBAGE, LIGHTING, DRAINAGE, WATER, SEWAGE, OR OTHER GOVERNMENTAL SERVICES AND FACILITIES WHICH MAY BE LEVIED BY YOUR COUNTY, CITY, SPECIAL DISTRICTS OR OTHER TAXING AUTHORITY.

NOTE: Non-ad valorem assessments are placed on this notice at the request of the respective local governing boards. Your tax collector will be including them on the November tax notice. For details on particular non-ad valorem assessments contact the levying local governing boards.

NOTE: Amounts shown on this form do not reflect early payment discounts you may have received or may be eligible to receive. (Discounts are a maximum of 4 percent of the amounts shown on this form).

	NON-AD VALOREM ASSESSMENTS						
LEVYING AUTHORITY	PURPOSE OF ASSESSMENT HEARING DATE, TIME, LOCATION, CONTACT			UNITS	RATE	ASSESSMENT	
Fruitland Park	Fire Rescue Residential Units	Sept 10, 6:00 PM	506 W Berckman St (352)360-6727	4.00	273.00	1092.00	
TOTAL ASSESSM	MENTS					1092.00	

EXPLANATION OF 'TAXING AUTHORITY TAX INFORMATION' SECTION

COLUMN 1 - "PRIOR TAXABLE VALUE"

This column shows the prior assessed value less all applicable exemptions used in the calculation of taxes for that specific taxing authority.

COLUMNS 2 & 3 - "YOUR FINAL TAX RATE AND TAXES LAST YEAR"

These columns show the tax rate and taxes that applied last year to your property. These amounts were based on budgets adopted last year and your property's previous taxable value.

COLUMN 4 - "CURRENT TAXABLE VALUE"

This column shows the current assessed value less all applicable exemptions used in the calculation of taxes for that specific taxing authority. Various taxable values in this column may indicate the impact of Limited Income Senior or the Additional Homestead Exemption. Current year taxable values are as of January 1, 2020.

COLUMNS 5 & 6 - "YOUR TAX RATE AND TAXES IF NO BUDGET CHANGE IS MADE"

These columns show what your tax rate and taxes will be IF EACH TAXING AUTHORITY MAKES NO CHANGE TO ITS PROPERTY TAX LEVY. These amounts are based on last year's budgets and your current assessment.

COLUMNS 7 & 8 - "YOUR TAX RATE AND TAXES IF PROPOSED BUDGET CHANGE IS MADE"

These columns show what your tax rate and taxes will be this year under the BUDGET ACTUALLY PROPOSED by each taxing authority. The proposal is NOT final and may be amended at the public hearings shown at the top of this notice. The difference between columns 6 and 8 is the tax change proposed by each local taxing authority and is NOT the result of higher assessments.

EXPLANATION OF 'PROPERTY APPRAISER VALUE INFORMATION' SECTION

MARKET (JUST) VALUE: The most probable sale price for a property in a competitive, open market involving a willing buyer and a willing seller.

ASSESSED VALUE: The value of your property after any "assessment reductions" have been applied. This value may also reflect an agricultural classification. If "assessment reductions" are applied or an agricultural classification is granted, the assessed value may be different for School versus Non-School taxing authorities and for the purpose of calculating tax levies.

ASSESSMENT REDUCTION: Properties can receive an assessment reduction for a number of reasons including the Save Our Homes Benefit and the 10% non-homestead property assessment limitation. Agricultural Classification is not an assessment reduction. It is an assessment determined per Florida Statute 193.461.

EXEMPTIONS: Any exemption that impacts your property is listed in this section along with its corresponding exemption value. Specific dollar or percentage reductions in assessed value may be applicable to a property based upon certain qualifications of the property owner. In some cases, an exemption's value may vary depending on the taxing authority. The tax impact of an exemption value may also vary for the same taxing authority, depending on the levy (i.e. operating millage vs. debt service millage).

*REAL ESTATE *
35007 GRAYS AIRPORT RD
33 18 24 0001 000 01200
S 226 FT OF SE 1/4 OF NE 1/4 LYING E OF SR 25--LESS E 97
FT & LESS W 115 FT OF E

90510 16340 18440

32

AK NUMBER 1771650 RHODES ROBERT D & LEANE E RHODES 2281 US HIGHWAY 441/27 FRUITLAND PARK FL 34731-5483

ՊենիդիՊիՍիկոնիիկիորԿոի-ՊենիկորԿոնիի

2020

NOTICE OF PROPOSED
PROPERTY TAXES
AND
PROPOSED OR ADOPTED
NON-AD VALOREM ASSESSMENTS

DO NOT PAY THIS IS NOT A BILL

*SEE REVERSE SIDE FOR NON-AD VALOREM ASSESSMENTS AND EXPLANATIONS OF THE COLUMNS BELOW.

For more information concerning this notice, please visit our website at www.lcpafl.org.

	TAXING AUTHORITY TAX INFORMATION							
TAXING AUTHORITY 00F2	Y PRIOR 2019 TAXABLE VALUE PRIOR 2019 TAXABLE VALUE OF 2 YOUR TAX RATE AND TAXES THIS YEAR IF NO BUDGET CHANGE IS MADE		YOUR TAX RATE AND TAXES THIS YEAR IF PROPOSED BUDGET CHANGE IS MADE					
	COLUMN 1	COLUMN 2 RATE	COLUMN 3 TAXES	COLUMN 4	COLUMN 5 RATE	COLUMN 6 TAXES	COLUMN 7 RATE	COLUMN 8 TAXES
Lake County BCC General Fund	779,651	5.0734	3,955.48	857,616	4.8002	4,116.73	5.0327	4,316.12
Lake County MSTU Ambulance	779,651	0.4629	360.90	857,616	0.4380	375.64	0.4629	396.99
Public Schools								
By State Law	867,968	3.8850	3,372.06	987.785	3.6600	3,615.29	3.7010	3,655.79
By Local Board	867,968	2.9980	2,602.17	987,785	2.8243	2,789.80	2.9980	2,961.38
City of Fruitland Park	779,651	3.9134	3,051.09	857,616	3.7760	3,238.36	3.9134	3,356.19
Water Management District St Johns Water Mgt Dist	779,651	0.2414	188.21	857,616	0.2287	196.14	0.2287	196.14
Voter Approved Debt Payments Lake County BCC	779,651	0.1100	85.76	857,616	0.1100	94.34	0.1100	94.34
Independent Special Districts Lake County Water Authority North Lake Hospital Dist	779,651 779,651	0.3557 0.9500	277.32 740.67	857,616 857,616	0.3368 0.8950	288.85 767.57	0.3557 1.0000	305.05 857.62
TOTAL AD VALOR	EM PROPERT	Y TAXES	14,633.66			15,482.72		16,139.62

PROPERTY APPRAISER VALUE INFORMATION					
	MARKET VALUE	ASSESSED VALUE APPLIES TO SCHOOL MILLAGE	ASSESSED VALUE APPLIES TO NON-SCHOOL MILLAGE		
PRIOR YEAR 2019	867,968	867,968	779,651		
CURRENT YEAR 2020	987,785	987,785	857,616		

ASSESSMENT REDUCTIONS	APPLIES TO	PRIOR VALUE 2019	CURRENT VALUE 2020
SAVE OUR HOMES	ALL TAXES	0	0
NON-HOMESTEAD 10% CAP	NON-SCHOOL TAXES	88,317	130,169
AGRICULTURAL CLASSIFICATION	ALL TAXES	0	0
OTHER	ALL TAXES	0	0
EXEMPTIONS	APPLIES TO	PRIOR VALUE 2019	CURRENT VALUE 2020
FIRST HOMESTEAD	ALL TAXES	0	0
ADDITIONAL HOMESTEAD	NON-SCHOOL TAXES	0	0
LIMITED INCOME SENIOR	COUNTY TAXES	0	0
LIMITED INCOME SENIOR	CITY TAXES	0	0
OTHER	ALL TAXES	0	0

If you feel the market value of the property is inaccurate or does not reflect fair market value as of January 1, 2020 or if you are entitled to an exemption or classification that is not reflected, please contact the

Lake County Property Appraiser's Office at: 320 W. Main St., Suite A Tavares, FL 32778-3831 (352) 253-2150

If the Property Appraiser's Office is unable to resolve the matter as to the market value, classification, or an exemption, you may file a petition for adjustment with the Value Adjustment Board. Petition forms are available from the County Property Appraiser at www.lcpafl.org and must be filed on or before:

	TAXING AUTHORITY HEARING INFORMATION
TAXING AUTHORITY	PUBLIC HEARING DATE, LOCATION AND TIME
Lake County BCC General Fund Lake County MSTU Ambulance Public Schools City of Fruitland Park St Johns Water Mgt Dist Lake County BCC Lake County Water Authority North Lake Hospital Dist	September 15, 2020 5:05 PM BCC Chambers, 315 W Main St Tavares, FL 32778 September 15, 2020 5:05 PM BCC Chambers, 315 W Main St Tavares, FL 32778 September 14, 2020 5:05 PM Board Rm, 201 W Burleigh Blvd Tavares, FL 32778 September 10, 2020 6:00 PM City Hall, 506 W Berckman St Fruitland Park, FL 34731 September 8, 2020 5:05 PM Visit www.sjrwmd.com (386)312-2332 September 9, 2020 5:05 PM BCC Chambers, 315 W Main St Tavares, FL 32778 September 10, 2020 5:05 PM BCC Chambers, 315 W Main St Tavares, FL 32778 September 10, 2020 5:05 PM BCC Chambers, 315 W Main St Tavares, FL 32778 September 10, 2020 5:05 PM BCC Chambers, 315 W Main St Tavares, FL 32778

YOUR FINAL TAX BILL MAY CONTAIN NON-AD VALOREM ASSESSMENTS WHICH MAY NOT BE REFLECTED ON THIS NOTICE SUCH AS ASSESSMENTS FOR ROADS, FIRE, GARBAGE, LIGHTING, DRAINAGE, WATER, SEWAGE, OR OTHER GOVERNMENTAL SERVICES AND FACILITIES WHICH MAY BE LEVIED BY YOUR COUNTY, CITY, SPECIAL DISTRICTS OR OTHER TAXING AUTHORITY.

NOTE: Non-ad valorem assessments are placed on this notice at the request of the respective local governing boards. Your tax collector will be including them on the November tax notice. For details on particular non-ad valorem assessments contact the levying local governing boards.

NOTE: Amounts shown on this form do not reflect early payment discounts you may have received or may be eligible to receive. (Discounts are a maximum of 4 percent of the amounts shown on this form).

	N	ON-AD VALOREN	1 ASSESSMENTS			
LEVYING AUTHORITY	PURPOSE OF ASSESSMENT HEARING DATE, TIME, LOCATION, CONTACT			UNITS	RATE	ASSESSMENT
Fruitland Park	Fire Rescue Non-Residential Units	Sept 10, 6:00 PM	506 W Berckman St (352)360-6727	21161.00	0.103	2179.58
TOTAL ASSESSM	ENTS				_	2179.58

EXPLANATION OF 'TAXING AUTHORITY TAX INFORMATION' SECTION

COLUMN 1 - "PRIOR TAXABLE VALUE"

This column shows the prior assessed value less all applicable exemptions used in the calculation of taxes for that specific taxing authority.

COLUMNS 2 & 3 - "YOUR FINAL TAX RATE AND TAXES LAST YEAR"

These columns show the tax rate and taxes that applied last year to your property. These amounts were based on budgets adopted last year and your property's previous taxable value.

COLUMN 4 - "CURRENT TAXABLE VALUE"

This column shows the current assessed value less all applicable exemptions used in the calculation of taxes for that specific taxing authority. Various taxable values in this column may indicate the impact of Limited Income Senior or the Additional Homestead Exemption. Current year taxable values are as of January 1, 2020.

COLUMNS 5 & 6 - "YOUR TAX RATE AND TAXES IF NO BUDGET CHANGE IS MADE"

These columns show what your tax rate and taxes will be IF EACH TAXING AUTHORITY MAKES NO CHANGE TO ITS PROPERTY TAX LEVY. These amounts are based on last year's budgets and your current assessment.

COLUMNS 7 & 8 - "YOUR TAX RATE AND TAXES IF PROPOSED BUDGET CHANGE IS MADE"

These columns show what your tax rate and taxes will be this year under the BUDGET ACTUALLY PROPOSED by each taxing authority. The proposal is NOT final and may be amended at the public hearings shown at the top of this notice. The difference between columns 6 and 8 is the tax change proposed by each local taxing authority and is NOT the result of higher assessments.

EXPLANATION OF 'PROPERTY APPRAISER VALUE INFORMATION' SECTION

MARKET (JUST) VALUE: The most probable sale price for a property in a competitive, open market involving a willing buyer and a willing seller.

ASSESSED VALUE: The value of your property after any "assessment reductions" have been applied. This value may also reflect an agricultural classification. If "assessment reductions" are applied or an agricultural classification is granted, the assessed value may be different for School versus Non-School taxing authorities and for the purpose of calculating tax levies.

ASSESSMENT REDUCTION: Properties can receive an assessment reduction for a number of reasons including the Save Our Homes Benefit and the 10% non-homestead property assessment limitation. Agricultural Classification is not an assessment reduction. It is an assessment determined per Florida Statute 193.461.

EXEMPTIONS: Any exemption that impacts your property is listed in this section along with its corresponding exemption value. Specific dollar or percentage reductions in assessed value may be applicable to a property based upon certain qualifications of the property owner. In some cases, an exemption's value may vary depending on the taxing authority. The tax impact of an exemption value may also vary for the same taxing authority, depending on the levy (i.e. operating millage vs. debt service millage).

*REAL ESTATE *
2281 US HIGHWAY 441/27
33 18 24 0004 000 04302
N 483 FT OF E 3/4 OF NE 1/4 OF SE 1/4,-- LESS E 452 FT &
LESS RD R/W-- ORB 1461

AK NUMBER 1284376X RHODES ROBERT D & LEANE E RHODES 2281 US HIGHWAY 441/27 FRUITLAND PARK FL 34731



NOTICE OF PROPOSED
PROPERTY TAXES
AND
PROPOSED OR ADOPTED
NON-AD VALOREM ASSESSMENTS

DO NOT PAY THIS IS NOT A BILL

*SEE REVERSE SIDE FOR NON-AD VALOREM ASSESSMENTS AND EXPLANATIONS OF THE COLUMNS BELOW.

For more information concerning this notice, please visit our website at www.lcpafl.org.

	TAXING AUTHORITY TAX INFORMATION							
TAXING AUTHORITY 00F2	PRIOR 2019 TAXABLE VALUE PRIOR 2019 TAXABLE VALUE AND TAXES LAST YEAR O0F2 OURTAX RATE AND TAXES THIS YEAR IF NO BUDGET CHANGE IS MADE		YOUR TAX RATE AND TAXES THIS YEAR IF PROPOSED BUDGET CHANGE IS MADE					
	COLUMN 1	COLUMN 2 RATE	COLUMN 3 TAXES	COLUMN 4	COLUMN 5 RATE	COLUMN 6 TAXES	COLUMN 7 RATE	COLUMN 8 TAXES
Lake County BCC General Fund Lake County MSTU Ambulance	1,553,250 1,553,250	5.0734 0.4629	7,880.26 719.00	1,782,868 1,782,868	4.8002 0.4380	8,558.12 780.90	5.0327 0.4629	8,972.64 825.29
Public Schools By State Law By Local Board	1,553,250 1,553,250	3.8850 2.9980	6,034.38 4,656.64	1,782,868 1,782,868	3.6600 2.8243	6,525.30 5,035.35	3.7010 2.9980	6,598.39 5,345.04
City of Fruitland Park	1,553,250	3.9134	6,078.49	1,782,868	3.7760	6,732.11	3.9134	6,977.08
Water Management District St Johns Water Mgt Dist	1,553,250	0.2414	374.95	1,782,868	0.2287	407.74	0.2287	407.74
Voter Approved Debt Payments Lake County BCC	1,553,250	0.1100	170.86	1,782,868	0.1100	196.12	0.1100	196.12
Independent Special Districts Lake County Water Authority North Lake Hospital Dist	1,553,250 1,553,250	0.3557 0.9500	552.49 1,475.59	1,782,868 1,782,868	0.3368 0.8950	600.47 1,595.67	0.3557 1.0000	634.17 1,782.87
TOTAL AD VALOR	EM PROPERT	Y TAXES	27,942.66			30,431.78		31,739.34

PROPERTY APPRAISER VALUE INFORMATION					
	MARKET VALUE	ASSESSED VALUE APPLIES TO SCHOOL MILLAGE	ASSESSED VALUE APPLIES TO NON-SCHOOL MILLAGE		
PRIOR YEAR 2019	1,610,065	1,578,250	1,578,250		
CURRENT YEAR 2020	1,850,589	1,807,868	1,807,868		

ASSESSMENT REDUCTIONS	APPLIES TO	PRIOR VALUE 2019	CURRENT VALUE 2020
SAVE OUR HOMES	ALL TAXES	31,815	42,721
NON-HOMESTEAD 10% CAP	NON-SCHOOL TAXES	0	0
AGRICULTURAL CLASSIFICATION	ALL TAXES	0	0
OTHER	ALL TAXES	0	0
EXEMPTIONS	APPLIES TO	PRIOR VALUE 2019	CURRENT VALUE 2020
FIRST HOMESTEAD	ALL TAXES	25,000	25,000
ADDITIONAL HOMESTEAD	NON-SCHOOL TAXES	0	0
LIMITED INCOME SENIOR	COUNTY TAXES	0	0
LIMITED INCOME SENIOR	CITY TAXES	0	0
OTHER	ALL TAXES	0	0

If you feel the market value of the property is inaccurate or does not reflect fair market value as of January 1, 2020 or if you are entitled to an exemption or classification that is not reflected, please contact the

Lake County Property Appraiser's Office at: 320 W. Main St., Suite A Tavares, FL 32778-3831 (352) 253-2150

If the Property Appraiser's Office is unable to resolve the matter as to the market value, classification, or an exemption, you may file a petition for adjustment with the Value Adjustment Board. Petition forms are available from the County Property Appraiser at www.lcpafl.org and must be filed on or before:

TAXING AUTHORITY HEARING INFORMATION					
TAXING AUTHORITY	PUBLIC F	HEARING DATE, LOCATION AND	TIME		
Lake County BCC General Fund Lake County MSTU Ambulance Public Schools City of Fruitland Park St Johns Water Mgt Dist Lake County BCC Lake County Water Authority North Lake Hospital Dist	September 15, 2020 5:05 PM BC September 14, 2020 5:05 PM BO September 10, 2020 6:00 PM Ci September 8, 2020 5:05 PM Vi September 15, 2020 5:05 PM BC September 9, 2020 5:05 PM BC	C Chambers, 315 W Main St C Chambers, 315 W Main St ard Rm, 201 W Burleigh Blvd ty Hall, 506 W Berckman St sit www.sjrwmd.com C Chambers, 315 W Main St C Chambers, 315 W Main St C Chambers, 315 W Main St	Tavares, FL 32778 Tavares, FL 32778 Tavares, FL 32778 Fruitland Park, FL (386)312-2332 Tavares, FL 32778 Tavares, FL 32778 Tavares, FL 32778	34731	

YOUR FINAL TAX BILL MAY CONTAIN NON-AD VALOREM ASSESSMENTS WHICH MAY NOT BE REFLECTED ON THIS NOTICE SUCH AS ASSESSMENTS FOR ROADS, FIRE, GARBAGE, LIGHTING, DRAINAGE, WATER, SEWAGE, OR OTHER GOVERNMENTAL SERVICES AND FACILITIES WHICH MAY BE LEVIED BY YOUR COUNTY, CITY, SPECIAL DISTRICTS OR OTHER TAXING AUTHORITY.

NOTE: Non-ad valorem assessments are placed on this notice at the request of the respective local governing boards. Your tax collector will be including them on the November tax notice. For details on particular non-ad valorem assessments contact the levying local governing boards.

NOTE: Amounts shown on this form do not reflect early payment discounts you may have received or may be eligible to receive. (Discounts are a maximum of 4 percent of the amounts shown on this form).

	N	ON-AD VALOREN	M ASSESSMENTS			
LEVYING AUTHORITY	PURPOSE OF ASSESSMENT HEARING DATE, TIME, LOCATION, CONTACT			UNITS	RATE	ASSESSMENT
Fruitland Park Fruitland Park	Fire Rescue Non-Residential Units Fire Rescue Residential Units	Sept 10, 6:00 PM Sept 10, 6:00 PM	506 W Berckman St (352)360-6727 506 W Berckman St (352)360-6727	45964.00 1.00	0.103 273.00	
TOTAL ASSESSM	IENTS				_	5007.29

EXPLANATION OF 'TAXING AUTHORITY TAX INFORMATION' SECTION

COLUMN 1 - "PRIOR TAXABLE VALUE"

This column shows the prior assessed value less all applicable exemptions used in the calculation of taxes for that specific taxing authority.

COLUMNS 2 & 3 - "YOUR FINAL TAX RATE AND TAXES LAST YEAR"

These columns show the tax rate and taxes that applied last year to your property. These amounts were based on budgets adopted last year and your property's previous taxable value.

COLUMN 4 - "CURRENT TAXABLE VALUE"

This column shows the current assessed value less all applicable exemptions used in the calculation of taxes for that specific taxing authority. Various taxable values in this column may indicate the impact of Limited Income Senior or the Additional Homestead Exemption. Current year taxable values are as of January 1, 2020.

COLUMNS 5 & 6 - "YOUR TAX RATE AND TAXES IF NO BUDGET CHANGE IS MADE"

These columns show what your tax rate and taxes will be IF EACH TAXING AUTHORITY MAKES NO CHANGE TO ITS PROPERTY TAX LEVY. These amounts are based on last year's budgets and your current assessment.

COLUMNS 7 & 8 - "YOUR TAX RATE AND TAXES IF PROPOSED BUDGET CHANGE IS MADE"

These columns show what your tax rate and taxes will be this year under the BUDGET ACTUALLY PROPOSED by each taxing authority. The proposal is NOT final and may be amended at the public hearings shown at the top of this notice. The difference between columns 6 and 8 is the tax change proposed by each local taxing authority and is NOT the result of higher assessments.

EXPLANATION OF 'PROPERTY APPRAISER VALUE INFORMATION' SECTION

MARKET (JUST) VALUE: The most probable sale price for a property in a competitive, open market involving a willing buyer and a willing seller.

ASSESSED VALUE: The value of your property after any "assessment reductions" have been applied. This value may also reflect an agricultural classification. If "assessment reductions" are applied or an agricultural classification is granted, the assessed value may be different for School versus Non-School taxing authorities and for the purpose of calculating tax levies.

ASSESSMENT REDUCTION: Properties can receive an assessment reduction for a number of reasons including the Save Our Homes Benefit and the 10% non-homestead property assessment limitation. Agricultural Classification is not an assessment reduction. It is an assessment determined per Florida Statute 193.461.

EXEMPTIONS: Any exemption that impacts your property is listed in this section along with its corresponding exemption value. Specific dollar or percentage reductions in assessed value may be applicable to a property based upon certain qualifications of the property owner. In some cases, an exemption's value may vary depending on the taxing authority. The tax impact of an exemption value may also vary for the same taxing authority, depending on the levy (i.e. operating millage vs. debt service millage).

*REAL ESTATE *
1001 PENNSYLVANIA AVE
10 19 24 0500 000 00100
FRUITLAND PARK, SPRINGTREE SUB UNIT 1 LO T 1 PB 23
PG 36 ORB 1112 PG 525 ORB 416



* AK NUMBER 1434092

HARDMAN WALTER L JR & VIVIAN TRUSTEES 9081 SILVER LAKE DR LEESBURG FL 34788-3414

-րդՈկյյլորկ||լիունի||իրկ|||լինկիդ||յլնդնդնններվ

2020

NOTICE OF PROPOSED
PROPERTY TAXES
AND
PROPOSED OR ADOPTED
NON-AD VALOREM ASSESSMENTS

DO NOT PAY THIS IS NOT A BILL

*SEE REVERSE SIDE FOR NON-AD VALOREM ASSESSMENTS AND EXPLANATIONS OF THE COLUMNS BELOW.

For more information concerning this notice, please visit our website at www.lcpafl.org.

		TΑ	(ING AUTHORI	ITY TAX INFO	RMATION	I		
TAXING AUTHORITY 00F2	PRIOR 2019 TAXABLE VALUE			YOUR TAX RATE AND TAXES THIS YEAR IF PROPOSED BUDGET CHANGE IS MADE				
	COLUMN 1	COLUMN 2 RATE	COLUMN 3 TAXES	COLUMN 4	COLUMN 5 RATE	COLUMN 6 TAXES	COLUMN 7 RATE	COLUMN 8 TAXES
Lake County BCC General Fund	105,429	5.0734	534.88	105,429	4.8002	506.08	5.0327	530.59
Lake County MSTU Ambulance	105,429	0.4629	48.80	105,429	0.4380	46.18	0.4629	48.80
Public Schools								
By State Law	105,429	3.8850	409.59	105,429	3.6600	385.87	3.7010	390.19
By Local Board	105,429	2.9980	316.08	105,429	2.8243	297.76	2.9980	316.08
City of Fruitland Park	105,429	3.9134	412.59	105,429	3.7760	398.10	3.9134	412.59
Water Management District St Johns Water Mgt Dist	105,429	0.2414	25.45	105,429	0.2287	24.11	0.2287	24.11
Voter Approved Debt Payments Lake County BCC	105,429	0.1100	11.60	105,429	0.1100	11.60	0.1100	11.60
Independent Special Districts								
Lake County Water Authority North Lake Hospital Dist	105,429 105,429	0.3557 0.9500	37.50 100.16	105,429 105,429	0.3368 0.8950	35.51 94.36	0.3557 1.0000	37.50 105.43
TOTAL AD VALOREM PROPERTY TAXES		Y TAXES	1,896.65			1,799.57		1,876.89

PROPERTY APPRAISER VALUE INFORMATION							
	MARKET VALUE	ASSESSED VALUE APPLIES TO SCHOOL MILLAGE	ASSESSED VALUE APPLIES TO NON-SCHOOL MILLAGE				
PRIOR YEAR 2019	105,429	105,429	105,429				
CURRENT YEAR 2020	105,429	105,429	105,429				

ASSESSMENT REDUCTIONS	APPLIES TO	PRIOR VALUE 2019	CURRENT VALUE 2020
SAVE OUR HOMES	ALL TAXES	0	0
NON-HOMESTEAD 10% CAP	NON-SCHOOL TAXES	0	0
AGRICULTURAL CLASSIFICATION	ALL TAXES	0	0
OTHER	ALL TAXES	0	0
EXEMPTIONS	APPLIES TO	PRIOR VALUE 2019	CURRENT VALUE 2020
FIRST HOMESTEAD	ALL TAXES	0	0
ADDITIONAL HOMESTEAD	NON-SCHOOL TAXES	0	0
LIMITED INCOME SENIOR	COUNTY TAXES	0	0
LIMITED INCOME SENIOR	CITY TAXES	0	0
OTHER	ALL TAXES	0	0

If you feel the market value of the property is inaccurate or does not reflect fair market value as of January 1, 2020 or if you are entitled to an exemption or classification that is not reflected, please contact the

Lake County Property Appraiser's Office at: 320 W. Main St., Suite A Tavares, FL 32778-3831 (352) 253-2150

If the Property Appraiser's Office is unable to resolve the matter as to the market value, classification, or an exemption, you may file a petition for adjustment with the Value Adjustment Board. Petition forms are available from the County Property Appraiser at www.lcpafl.org and must be filed on or before:

TAXING AUTHORITY HEARING INFORMATION						
TAXING AUTHORITY	PUBLIC I	PUBLIC HEARING DATE, LOCATION AND TIME				
Lake County BCC General Fund Lake County MSTU Ambulance Public Schools City of Fruitland Park St Johns Water Mgt Dist Lake County BCC Lake County Water Authority North Lake Hospital Dist	September 15, 2020 5:05 PM BC September 14, 2020 5:05 PM BO September 10, 2020 6:00 PM Ci September 8, 2020 5:05 PM Vi September 15, 2020 5:05 PM BC September 9, 2020 5:05 PM BC	CC Chambers, 315 w Main St CC Chambers, 315 w Main St Dard Rm, 201 w Burleigh Blvd ty Hall, 506 w Berckman St sit www.sjrwmd.com CC Chambers, 315 w Main St CC Chambers, 315 w Main St CC Chambers, 315 w Main St CC Chambers, 315 w Main St	Tavares, FL 32778 Tavares, FL 32778 Tavares, FL 32778 Fruitland Park, FL (386)312-2332 Tavares, FL 32778 Tavares, FL 32778 Tavares, FL 32778	34731		

YOUR FINAL TAX BILL MAY CONTAIN NON-AD VALOREM ASSESSMENTS WHICH MAY NOT BE REFLECTED ON THIS NOTICE SUCH AS ASSESSMENTS FOR ROADS, FIRE, GARBAGE, LIGHTING, DRAINAGE, WATER, SEWAGE, OR OTHER GOVERNMENTAL SERVICES AND FACILITIES WHICH MAY BE LEVIED BY YOUR COUNTY, CITY, SPECIAL DISTRICTS OR OTHER TAXING AUTHORITY.

NOTE: Non-ad valorem assessments are placed on this notice at the request of the respective local governing boards. Your tax collector will be including them on the November tax notice. For details on particular non-ad valorem assessments contact the levying local governing boards.

NOTE: Amounts shown on this form do not reflect early payment discounts you may have received or may be eligible to receive. (Discounts are a maximum of 4 percent of the amounts shown on this form).

NON-AD VALOREM ASSESSMENTS							
LEVYING AUTHORITY	HEAR	PURPOSE OF ASSESSMENT HEARING DATE, TIME, LOCATION, CONTACT				ASSESSMENT	
Fruitland Park	Fire Rescue Residential Units	Sept 10, 6:00 PM	506 W Berckman St (352)360-6727	4.00	273.00	1092.00	
TOTAL ASSESSM	MENTS					1092.00	

EXPLANATION OF 'TAXING AUTHORITY TAX INFORMATION' SECTION

COLUMN 1 - "PRIOR TAXABLE VALUE"

This column shows the prior assessed value less all applicable exemptions used in the calculation of taxes for that specific taxing authority.

COLUMNS 2 & 3 - "YOUR FINAL TAX RATE AND TAXES LAST YEAR"

These columns show the tax rate and taxes that applied last year to your property. These amounts were based on budgets adopted last year and your property's previous taxable value.

COLUMN 4 - "CURRENT TAXABLE VALUE"

This column shows the current assessed value less all applicable exemptions used in the calculation of taxes for that specific taxing authority. Various taxable values in this column may indicate the impact of Limited Income Senior or the Additional Homestead Exemption. Current year taxable values are as of January 1, 2020.

COLUMNS 5 & 6 - "YOUR TAX RATE AND TAXES IF NO BUDGET CHANGE IS MADE"

These columns show what your tax rate and taxes will be IF EACH TAXING AUTHORITY MAKES NO CHANGE TO ITS PROPERTY TAX LEVY. These amounts are based on last year's budgets and your current assessment.

COLUMNS 7 & 8 - "YOUR TAX RATE AND TAXES IF PROPOSED BUDGET CHANGE IS MADE"

These columns show what your tax rate and taxes will be this year under the BUDGET ACTUALLY PROPOSED by each taxing authority. The proposal is NOT final and may be amended at the public hearings shown at the top of this notice. The difference between columns 6 and 8 is the tax change proposed by each local taxing authority and is NOT the result of higher assessments.

EXPLANATION OF 'PROPERTY APPRAISER VALUE INFORMATION' SECTION

MARKET (JUST) VALUE: The most probable sale price for a property in a competitive, open market involving a willing buyer and a willing seller.

ASSESSED VALUE: The value of your property after any "assessment reductions" have been applied. This value may also reflect an agricultural classification. If "assessment reductions" are applied or an agricultural classification is granted, the assessed value may be different for School versus Non-School taxing authorities and for the purpose of calculating tax levies.

ASSESSMENT REDUCTION: Properties can receive an assessment reduction for a number of reasons including the Save Our Homes Benefit and the 10% non-homestead property assessment limitation. Agricultural Classification is not an assessment reduction. It is an assessment determined per Florida Statute 193.461.

EXEMPTIONS: Any exemption that impacts your property is listed in this section along with its corresponding exemption value. Specific dollar or percentage reductions in assessed value may be applicable to a property based upon certain qualifications of the property owner. In some cases, an exemption's value may vary depending on the taxing authority. The tax impact of an exemption value may also vary for the same taxing authority, depending on the levy (i.e. operating millage vs. debt service millage).

*REAL ESTATE *
1007 PENNSYLVANIA AVE
10 19 24 0500 000 00300
FRUITLAND PARK, SPRINGTREE SUB UNIT 1 LO T 3 PB 23
PG 36 ORB 1112 PG 525 ORB 416



AK NUMBER 2691042 HARDMAN WALTER L JR & VIVIAN TRUSTEES 9081 SILVER LAKE DR LEESBURG FL 34788

2020

NOTICE OF PROPOSED
PROPERTY TAXES
AND
PROPOSED OR ADOPTED
NON-AD VALOREM ASSESSMENTS

DO NOT PAY THIS IS NOT A BILL

*SEE REVERSE SIDE FOR NON-AD VALOREM ASSESSMENTS AND EXPLANATIONS OF THE COLUMNS BELOW.

For more information concerning this notice, please visit our website at www.lcpafl.org.

	TAXING AUTHORITY TAX INFORMATION								
TAXING AUTHORITY 00F2	TAXABLE VALUE AND TAX		FINAL TAX RATE CURRENT 2020 FAXES LAST YEAR TAXABLE VALUE 00F2		TI IF N	YOUR TAX RATE AND TAXES THIS YEAR IF NO BUDGET CHANGE IS MADE		YOUR TAX RATE AND TAXES THIS YEAR IF PROPOSED BUDGET CHANGE IS MADE	
	COLUMN 1	COLUMN 2 RATE	COLUMN 3 TAXES	COLUMN 4	COLUMN 5 RATE	COLUMN 6 TAXES	COLUMN 7 RATE	COLUMN 8 TAXES	
Lake County BCC General Fund	104,606	5.0734	530.71	104,606	4.8002	502.13	5.0327	526.45	
Lake County MSTU Ambulance	104,606	0.4629	48.42	104,606	0.4380	45.82	0.4629	48.42	
Public Schools									
By State Law	104,606	3.8850	406.39	104,606	3.6600	382.86	3.7010	387.15	
By Local Board	104,606	2.9980	313.61	104,606	2.8243	295.44	2.9980	313.61	
City of Fruitland Park	104,606	3.9134	409.37	104,606	3.7760	394.99	3.9134	409.37	
Water Management District St Johns Water Mgt Dist	104,606	0.2414	25.25	104,606	0.2287	23.92	0.2287	23.92	
Voter Approved Debt Payments									
Lake County BCC	104,606	0.1100	11.51	104,606	0.1100	11.51	0.1100	11.51	
Independent Special Districts									
Lake County Water Authority	104.606	0.3557	37.21	104.606	0.3368	35.23	0.3557	37.21	
North Lake Hospital Dist	104,606	0.9500	99.38	104,606	0.8950	93.62	1.0000	104.61	
TOTAL AD VALOR	EM PROPERT	Y TAXES	1,881.85			1,785.52		1,862.25	

PROPERTY APPRAISER VALUE INFORMATION							
	MARKET VALUE	ASSESSED VALUE APPLIES TO SCHOOL MILLAGE	ASSESSED VALUE APPLIES TO NON-SCHOOL MILLAGE				
PRIOR YEAR 2019	104,606	104,606	104,606				
CURRENT YEAR 2020	104,606	104,606	104,606				

ASSESSMENT REDUCTIONS	APPLIES TO	PRIOR VALUE 2019	CURRENT VALUE 2020
SAVE OUR HOMES	ALL TAXES	0	0
NON-HOMESTEAD 10% CAP	NON-SCHOOL TAXES	0	0
AGRICULTURAL CLASSIFICATION	ALL TAXES	0	0
OTHER	ALL TAXES	0	0
EXEMPTIONS	APPLIES TO	PRIOR VALUE 2019	CURRENT VALUE 2020
FIRST HOMESTEAD	ALL TAXES	0	0
ADDITIONAL HOMESTEAD	NON-SCHOOL TAXES	0	0
LIMITED INCOME SENIOR	COUNTY TAXES	0	0
LIMITED INCOME SENIOR	CITY TAXES	0	0
OTHER	ALL TAXES	0	0

If you feel the market value of the property is inaccurate or does not reflect fair market value as of January 1, 2020 or if you are entitled to an exemption or classification that is not reflected, please contact the

Lake County Property Appraiser's Office at: 320 W. Main St., Suite A Tavares, FL 32778-3831 (352) 253-2150

If the Property Appraiser's Office is unable to resolve the matter as to the market value, classification, or an exemption, you may file a petition for adjustment with the Value Adjustment Board. Petition forms are available from the County Property Appraiser at www.lcpafl.org and must be filed on or before:

TAXING AUTHORITY HEARING INFORMATION						
TAXING AUTHORITY	PUBLIC I	PUBLIC HEARING DATE, LOCATION AND TIME				
Lake County BCC General Fund Lake County MSTU Ambulance Public Schools City of Fruitland Park St Johns Water Mgt Dist Lake County BCC Lake County Water Authority North Lake Hospital Dist	September 15, 2020 5:05 PM BC September 14, 2020 5:05 PM BO September 10, 2020 6:00 PM Ci September 8, 2020 5:05 PM Vi September 15, 2020 5:05 PM BC September 9, 2020 5:05 PM BC	CC Chambers, 315 w Main St CC Chambers, 315 w Main St Dard Rm, 201 w Burleigh Blvd ty Hall, 506 w Berckman St sit www.sjrwmd.com CC Chambers, 315 w Main St CC Chambers, 315 w Main St CC Chambers, 315 w Main St CC Chambers, 315 w Main St	Tavares, FL 32778 Tavares, FL 32778 Tavares, FL 32778 Fruitland Park, FL (386)312-2332 Tavares, FL 32778 Tavares, FL 32778 Tavares, FL 32778	34731		

YOUR FINAL TAX BILL MAY CONTAIN NON-AD VALOREM ASSESSMENTS WHICH MAY NOT BE REFLECTED ON THIS NOTICE SUCH AS ASSESSMENTS FOR ROADS, FIRE, GARBAGE, LIGHTING, DRAINAGE, WATER, SEWAGE, OR OTHER GOVERNMENTAL SERVICES AND FACILITIES WHICH MAY BE LEVIED BY YOUR COUNTY, CITY, SPECIAL DISTRICTS OR OTHER TAXING AUTHORITY.

NOTE: Non-ad valorem assessments are placed on this notice at the request of the respective local governing boards. Your tax collector will be including them on the November tax notice. For details on particular non-ad valorem assessments contact the levying local governing boards.

NOTE: Amounts shown on this form do not reflect early payment discounts you may have received or may be eligible to receive. (Discounts are a maximum of 4 percent of the amounts shown on this form).

NON-AD VALOREM ASSESSMENTS							
LEVYING AUTHORITY	HEAR	PURPOSE OF ASSESSMENT HEARING DATE, TIME, LOCATION, CONTACT				ASSESSMENT	
Fruitland Park	Fire Rescue Residential Units	Sept 10, 6:00 PM	506 W Berckman St (352)360-6727	4.00	273.00	1092.00	
TOTAL ASSESSM	MENTS					1092.00	

EXPLANATION OF 'TAXING AUTHORITY TAX INFORMATION' SECTION

COLUMN 1 - "PRIOR TAXABLE VALUE"

This column shows the prior assessed value less all applicable exemptions used in the calculation of taxes for that specific taxing authority.

COLUMNS 2 & 3 - "YOUR FINAL TAX RATE AND TAXES LAST YEAR"

These columns show the tax rate and taxes that applied last year to your property. These amounts were based on budgets adopted last year and your property's previous taxable value.

COLUMN 4 - "CURRENT TAXABLE VALUE"

This column shows the current assessed value less all applicable exemptions used in the calculation of taxes for that specific taxing authority. Various taxable values in this column may indicate the impact of Limited Income Senior or the Additional Homestead Exemption. Current year taxable values are as of January 1, 2020.

COLUMNS 5 & 6 - "YOUR TAX RATE AND TAXES IF NO BUDGET CHANGE IS MADE"

These columns show what your tax rate and taxes will be IF EACH TAXING AUTHORITY MAKES NO CHANGE TO ITS PROPERTY TAX LEVY. These amounts are based on last year's budgets and your current assessment.

COLUMNS 7 & 8 - "YOUR TAX RATE AND TAXES IF PROPOSED BUDGET CHANGE IS MADE"

These columns show what your tax rate and taxes will be this year under the BUDGET ACTUALLY PROPOSED by each taxing authority. The proposal is NOT final and may be amended at the public hearings shown at the top of this notice. The difference between columns 6 and 8 is the tax change proposed by each local taxing authority and is NOT the result of higher assessments.

EXPLANATION OF 'PROPERTY APPRAISER VALUE INFORMATION' SECTION

MARKET (JUST) VALUE: The most probable sale price for a property in a competitive, open market involving a willing buyer and a willing seller.

ASSESSED VALUE: The value of your property after any "assessment reductions" have been applied. This value may also reflect an agricultural classification. If "assessment reductions" are applied or an agricultural classification is granted, the assessed value may be different for School versus Non-School taxing authorities and for the purpose of calculating tax levies.

ASSESSMENT REDUCTION: Properties can receive an assessment reduction for a number of reasons including the Save Our Homes Benefit and the 10% non-homestead property assessment limitation. Agricultural Classification is not an assessment reduction. It is an assessment determined per Florida Statute 193.461.

EXEMPTIONS: Any exemption that impacts your property is listed in this section along with its corresponding exemption value. Specific dollar or percentage reductions in assessed value may be applicable to a property based upon certain qualifications of the property owner. In some cases, an exemption's value may vary depending on the taxing authority. The tax impact of an exemption value may also vary for the same taxing authority, depending on the levy (i.e. operating millage vs. debt service millage).